## **Tax Policy Lessons from Kansas**

Economic Perspectives on State and Local Taxes

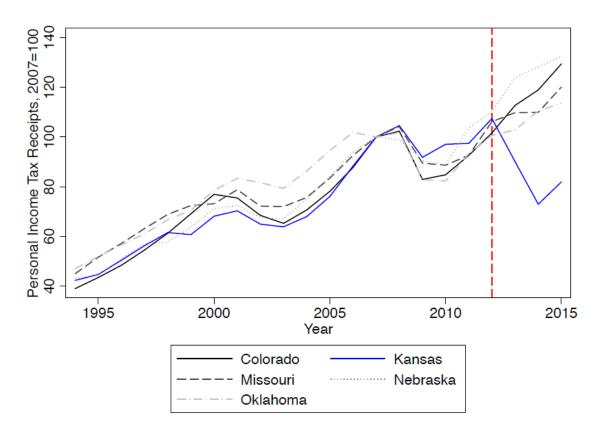


**Nicholas Johnson** 

May 2018



# Personal Income Tax Revenue, Kansas and Surrounding States, 1994-2015



Source: Nelson A. Rockefeller Institute of Government; DeBacker, Jason Matthew and Heim, Bradley and Ramnath, Shanthi and Ross, Justin M., "The Impact of State Taxes on Pass-Through Businesses: Evidence from the 2012 Kansas Income Tax Reform" (September 1, 2017). Available at SSRN: https://ssrn.com/abstract=2958353 or http://dx.doi.org/10.2139/ssrn.2958353





Our new pro-growth tax policy will be like a shot of adrenaline into the heart of the Kansas economy."

-- Gov. Sam Brownback, 2013



#### Kansas and Its Neighbors

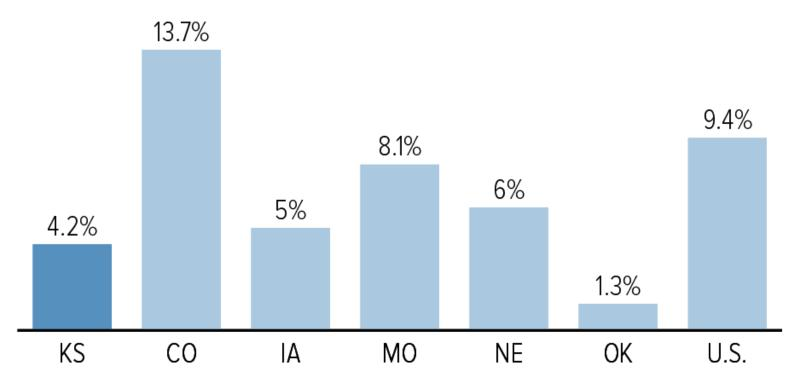
Table A.2: Average Sector Share of Employment (2010-2011)

Industry	Oklahoma	Nebraska	Missouri	Colorado	Kansas
Agriculture	0.1%	0.1%	0.1%	0.1%	0.1%
Mining, Oil, Gas	3.6%	0.1%	0.2%	1.2%	0.8%
Utilities	0.7%	0.0%	0.7%	0.5%	0.6%
Construction	5.1%	4.9%	4.6%	6.1%	4.9%
Manufacturing	9.8%	11.5%	10.5%	5.9%	13.9%
Trade, Transp, Warehouse	4.6%	5.1%	5.2%	4.6%	5.4%
FIRE, Professional	23.3%	27.3%	25.2%	32.3%	23.4%
Education Services	1.5%	2.4%	3.2%	2.2%	1.7%
Health Care	16.8%	15.4%	16.7%	12.9%	16.8%
Leisure, Hospitality, Other	17.5%	14.8%	16.7%	18.9%	15.1%

Source: BLS; DeBacker et al.



#### Private-Sector Job Growth: Kansas Lagged Most Neighbors and U.S After Cutting Taxes, 2012-2017



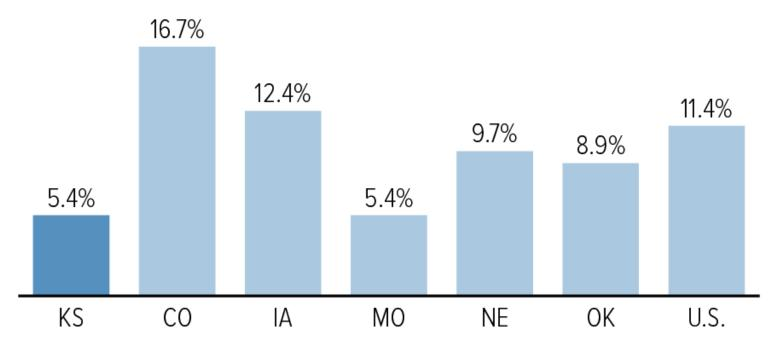
Note: Data cover December 2012 (the month before the tax cuts took effect) to May 2017 (the month before they were scaled back).

Source: Bureau of Labor Statistics, 2017



#### **Economic Growth: Kansas Lagged All Its Neighbors and U.S. After Cutting Taxes**

Growth in inflation-adjusted private-sector gross domestic product, 2012 -2017



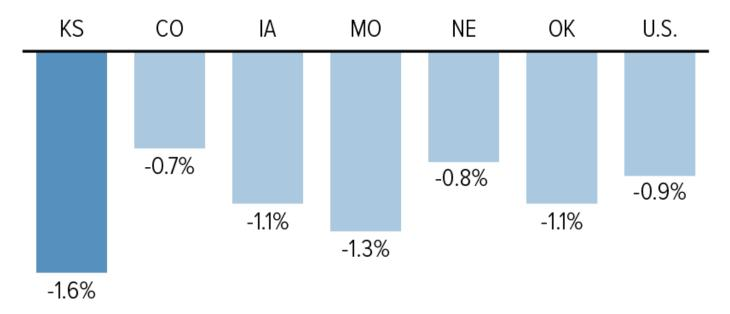
Note: Data cover fourth quarter 2012 (the quarter before the Kansas tax cuts took effect) to second quarter 2017 (the quarter in which the tax cuts were scaled back).

Source: Bureau of Economic Analysis, 2017



#### Labor Force Participation: Kansas Fell More Than All Neighbors and U.S. After Cutting Taxes

Percent change in labor force participation rate among adults aged 20-64, 2012 - 2015



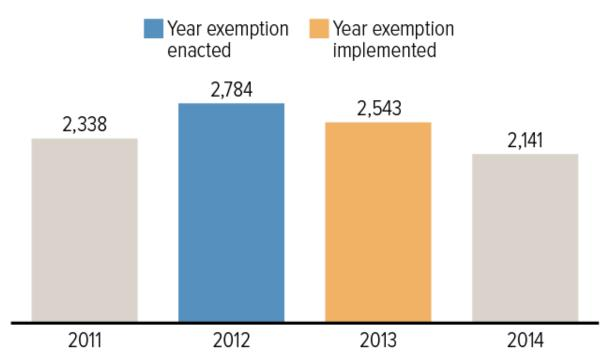
Note: Labor force participation = share of adults who are working or looking for work.

Source: American Community Survey, 2017



#### Number of Kansas Pass-Throughs Rose Only Temporarily After Tax Exemption Enacted

Number of new Kansas pass-through businesses created



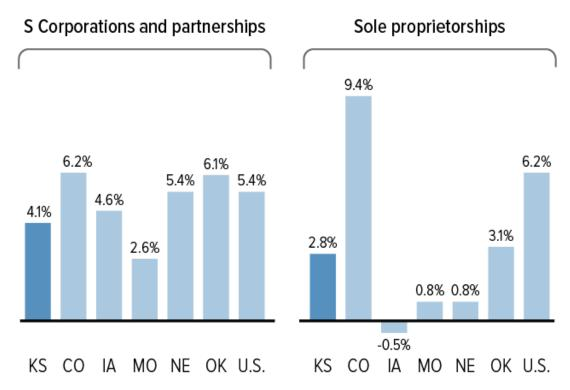
Note: Excludes sole proprietorships.

Source: Kansas Department of Revenue, "Governor's Consensus Revenue Estimating Working Group Final Recommendations," October 4, 2016



### **Growth in New Business Owners: Kansas Lagged Most Neighbors and U.S. After Cutting Taxes**

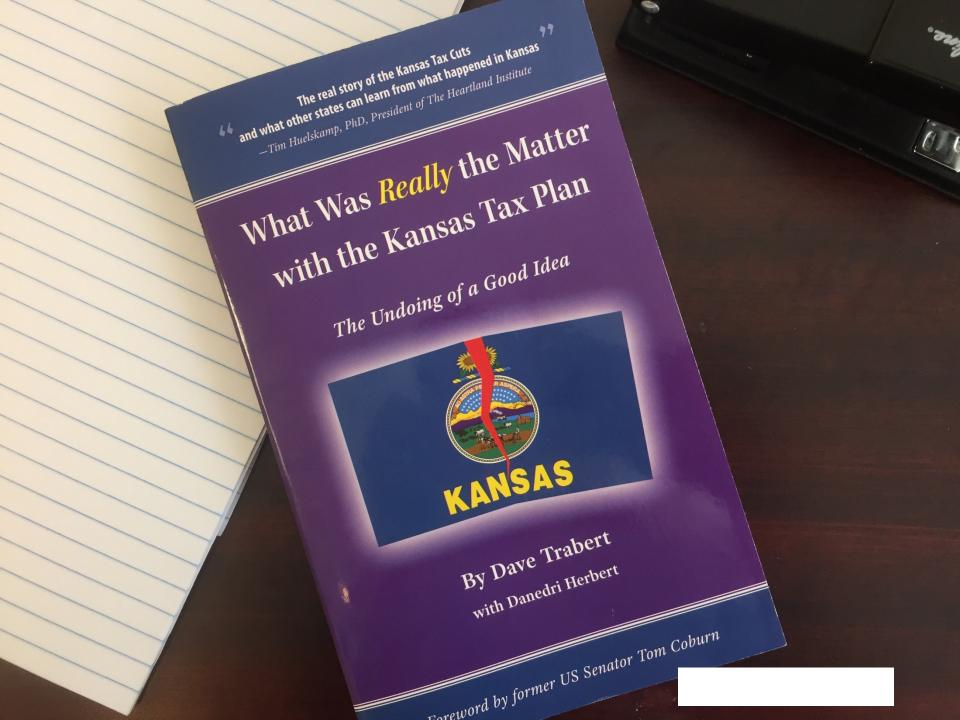
Growth in number of federal tax returns reporting income from pass-throughs, 2012 -2015



Note: Pass-through businesses are firms whose owners report their profits on their individual income tax returns. Includes limited liability companies (LLCs).

Source: Internal Revenue Service, Statistics of Income

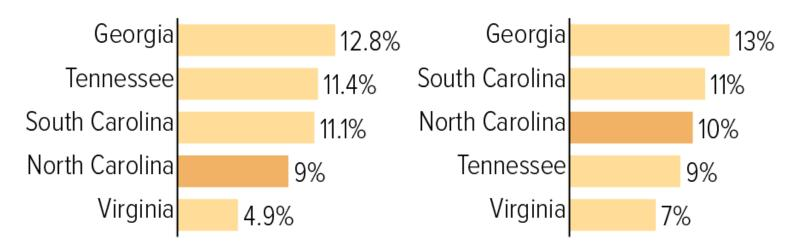




# North Carolina Economic Growth Since Cutting Taxes, Compared to Neighbors

Growth in private-sector gross domestic product, Oct. 2013-Sept. 2017, adjusted for inflation

Growth in private-sector jobs, Dec. 2013-Dec. 2017



Source: Bureau of Economic Analysis and Bureau of Labor Statistics





· Raise working families' earnings Shall-level Extract Vectore Tax Creats JETCs help working families earning Some revert earners excerne has Create lettical heap workers and build on the federal ETTCs. west-documentat, long-turn positive effects on chidnen States can also promote tamby economic statusty by raising their maximum raises can also entered to be for the promote tamby economic statusty by raising their maximum raises. Both help to promote family economic stability by raising their mannum raige. Both hate is a stable and people of color, who are like for to earn low pay — share at a state's economic gains. · Buoy individuals and families facing major barriers to work Many families aren't paid enough to feet by are unumployed, need to care by a take many or feet at the state of the at th Many families aren't paid enough to get by, are intemployed; need to care to a sick chief, or face a chast such as feeing an abusive relationship Many also account on chastest treatment or chastest and chastest treatment or chastest treatment of chastest treatment of chastest treatment of chastest treatment or chastest treatment a tick crist, or face a crisis such as feeing an abusive relationship. Many a face serious mental of physical health problems or chicry diness. Shake a country of the coun though martain cash assumance and other supports like that case and transportation subsidies to help these families meet basic needs and find and Reduce the number of adults and youth behind bars Smart cresmal justice rations can recisive the righ costs of over-Smart creation further returns can rectice the high costs of overexcarceration for individuals and families — expecially in communities of color

and state backnate. Status should leave emigration enforcement to forcerst agencies and salors Manus snoutcleave samplation enforcement to twosea agencies and at more inclusive approaches that being unauthorized immigrants into the • Get rid of ineffective, special-interest fax breaks States should legislarly money and evaluate economic development Status should regularly moneor and evaluate economic development subsidies and elements those that are subsidies. More broadly, states should be a subsidies and subsidies are subsidies and subsidies and subsidies and subsidies and subsidies are subsidies and subsidies and subsidies and subsidies are subsidies and subsidies and subsidies and subsidies are subsidies and subsidies are subsidies and subsidies and subsidies are subsidies are subsidies and subsidies are subsidies and subsidies are subsidies and subsidies are subsidies and subsidies are subsidies Coldinate the Edisons of declars they speed each year in fax credits. declaring the billions of declars they spend each year in his credits. Status can had the erosion of their sales taxes and improve their long-term and to improve their long-term.

the with the highest econes pay the least in state and local taxes. and as a share of income, paying many at these and the analysis of income and and as a strate or recome rencymaters can reduce recome are they, which is especially pronounced by tack and ethnicity by the strategy and ethnicity by lay, which is especially presourced by race and atmicing by lax rates for the highest-recome househoots and scaling back

as other bear the brust of the affects of Carbon pollution. intent by laws on carbon polition states can dearly to generate enough revenue to offset the hit to holds from regher energy prices and leave planty for other

Budget and Policy Priorities

#### **Nicholas Johnson**

johnson@cbpp.org @NickCBPP www.cbpp.org 202.408.1080

