Alaska Taxable 2008



Municipal Taxation - Rates and Policies Full Value Determination Population and G.O. Bonded Debt

January 2009



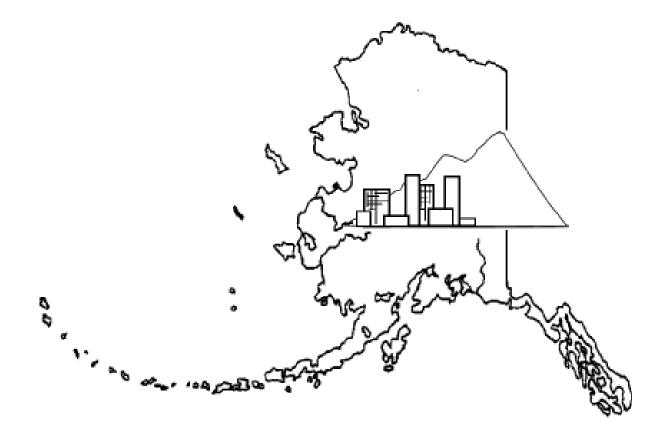
Volume XLVIII

Sarah Palin, Governor State of Alaska Emil Notti, Commissioner Department of Commerce, Community & Economic Development

The Department of Commerce, Community, and Economic Development complies with Title II of the Americans with Disabilities Act of 1990. Upon request, this report will be made available in large print or other accessible formats. Requests for such should be directed to the Office of the State Assessor at (907) 269-4565, or the request may be mailed to:

Department of Commerce, Community, and Economic Development Office of the State Assessor 550 W. 7th Avenue, Suite 1770 Anchorage, AK 99501-3510

Alaska Taxable 2008



Department of Commerce, Community & Economic Development Emil Notti, Commissioner

Division of Community Advocacy Tara Jollie, Director

Office of the State Assessor Steve Van Sant, State Assessor Ronald Brown, Assistant State Assessor



Alaska Taxable 2008

Table of Contents

Foreword			Page 1
Alaska Map			. 2
Alaska Municipal Govern	ment Entities		3
Cities within Boroughs			4
Part 1	Overview:	Municipal Taxation in Alaska	5
Part 2	Municipal Cl	ass &Tax Types, Rates and Revenues	. 13
	Table 1	Class, Populations and Tax Types	15
	Table 2	General Sales and Special Taxes & Revenues	18
	Table 3	Property Tax Revenues	21
	Table 3A	Local Per Capita Tax Revenue	
Part 3	Property Tax	cation	25
	Statewide Va	luation	27
	Table 4	Types of Optional Property Tax Exemptions Authorized	28
	Table 5	Municipal Property Tax Rates & Tax Caps	29
	Overview	Assessment Statistics & Ratio Studies	37
	Table 6	Summary of Assessed Values	41
	Table 6A	Real Property Breakdown by Use Category	44
	Table 7	Local Assessments vs. Full Value	45
	Part A	Real Property	45
	Part B	Personal Property	47
	Part C	Real and Personal Combined	49
	Table 8	Full Value Determination and Per Capita Values	51
	Table 9	Three Year Comparison Full Value Determination	54
	Table 10	Real Property Values 20 Year History	56
	Table 11	Full Value Determination 10 Year History	59
	Table 12	Real Property Assessment Staff Statistics	60
	Table 12A	Personal Property Filing Due Date Deadline	60
	Table 13	Contract Revaluation Costs	61
Part 4	Special Tax	Programs	63
	Table 14A	Senior Citizen/Disabled Veteran Property Tax	
		Exemption Program History	65
		Program Breakdown	66
	Table 15A	Senior Citizen/Disabled Veteran Property Tax	
		Equivalency Program History (Renter Rebate)	67
	Table 15B	Program Breakdown	68
	Table 16	Senior Citizen Special Assessment Deferment	
		Program	69
	Table 17A	Farm Use Land Assessment Program 10 Year History	70
	Table 17B	Farm Use Land Program Breakdown	71
Part 5	General Obl	gation Indebtedness	
	Table 18	Population and G.O. Debt 10 Year History	
	Table 19	Population, Valuation and G.O. Debt Breakdown	76
Part 6		ax Law	
	Alaska Sta	tutes AS 29.45.010-250	79
Alaska Taxing Jurisdictio	n Directory		101



FOREWORD

he year 2009 marks the 48th edition of Alaska Taxable. This publication is the official annual report to the Alaska State Legislature on property assessments and assessment practices by municipalities. The data presented in this report reflects the values as of January 1, 2008.

The strong building growth that the state experienced over the last couple of years appears to have slowed. The value growth over last year was limited to just under 8% statewide. Anchorage and Fairbanks reflected a growth of around 6% while the Matanuska-Susitna Borough, which has been the fastest growing area of the state for the last few years experienced only a slight increase of 1.3%. Kenai, Ketchikan, Haines and Skagway all reflect a relatively strong growth of about 10%. These growth rates can be found on Table 9 of this report.

The sometimes controversial senior citizen; disabled veteran property tax exemption program has, again, reflected an increase in revenue loss to municipalities. The total value of this exemption has increased 8.2%, to \$3.33 billion. The revenue loss to municipalities is \$43.7 million, and the number of program participants increased to a little over 24,000, including both senior citizens and disabled veterans. Details of this program can be found in Tables 14A and 14B.

The "renters rebate" program for senior citizens and disabled veterans has not been funded since FY 2000, although the program is still in statute. The last few years of the program are shown on Table 15A and 15B.

The special assessment deferment program for senior citizens was repealed in 1987, however, the program participants are still reported. This year, there are only 13 liens for this program outstanding for a total amount of \$46,000. This program required the state to reimburse municipalities for sewer and water assessments for senior citizens as long as the seniors were living in the home. When that status changes, the total lien amount becomes due.

Property taxes still make up the bulk of local revenues at about 77% of the \$1.27 billion collected last year. This includes property taxes on oil and gas property which is assessed and taxed by the state and reimbursed to municipalities.

State Assessor

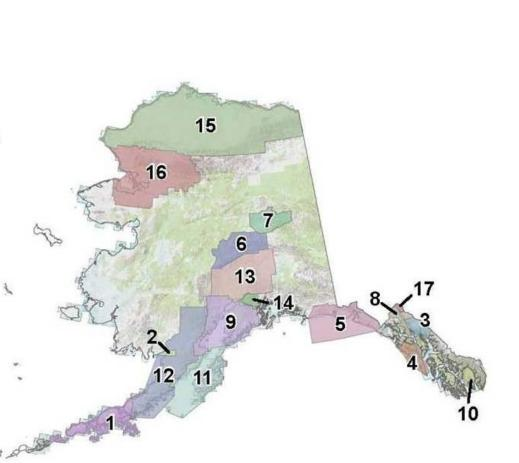
Steve Van Sant

STATE OF ALASKA

Unified Home Rule Municipalities and Boroughs

Legend

- 1 Aleutians East Borough
- 2 Bristol Bay Borough
- 3 City & Borough of Juneau
- 4 City & Borough of Sitka
- 5 City & Borough of Yakutat
- 6 Denali Borough
- 7 Fairbanks North Star Borough
- 8 Haines Borough
- 9 Kenai Peninsula Borough
- 10 Ketchikan Gateway Borough
- 11 Kodiak Island Borough
- 12 Lake & Peninsula Borough
- 13 Matanuska-Susitna Borough
- 14 Municipality of Anchorage
- 15 North Slope Borough
- 16 Northwest Arctic Borough
- 17 Skagway Borough



Alaska Municipal Government Entities

Organized Boroughs and Unified Home Rule Municipalities

Type Of Entity	Number Located in State
Unified Home Rule	3
Home Rule	6
First Class	1
Second Class	7
Total Boroughs	17

Incorporated Cities

Type of Entity	Within Boroughs	Within Unorganized Borough	Total*
Home Rule	7	4	11
First Class	7	12	19
Second Class	<u>34</u>	<u>80</u>	<u>114</u>
Total Cities	48	96	144

^{*} Does not include Metlakatla, a reservation organized under federal law

INCORPORATED CITIES WITHIN ORGANIZED BOROUGHS

Home Rule

Second Class

Aleutians East Borough	Second Class	<u> Lake & Peninsula Borough</u>

Akutan	Second Class	Chignik	Second Class
False Pass	Second Class	Egegik	Second Class
Cold Bay	Second Class	Newhalen	Second Class
King Cove	First Class	Nondalton	Second Class
Sand Point	First Class	Port Heiden	Second Class
		Pilot Point	Second Class

Denali Borough Home Rule Matanuska-Susitna Borough Second Class

Anderson Second Class Houston Second Class
Palmer Home Rule
Wasilla First Class

Fairbanks North Star Borough Second Class North Slope Borough Home Rule

Fairbanks Home Rule Anaktuvuk Pass Second Class
North Pole Home Rule Atqasuk Second Class
Barrow First Class

Kenai Peninsula Borough Second Class

Kaktovik Second Class

Homer First Class
Kachemak Second Class
Kenai Home Rule Wainwright Second Class

Kenai Home Rule Wainwright Second Class
Seldovia First Class
Seward Home Rule Northwest Arctic Borough Home Rule

Soldotna First Class Ambler Second Class Buckland Second Class

Ketchikan Gateway Borough Second Class Second Class Deering Ketchikan Home Rule Kiana Second Class Saxman Second Class Kivalina Second Class Kobuk Second Class Kotzebue Second Class Noorvik Second Class Selawik Second Class

Kodiak Island Borough Second Class

Akhiok Second Class
Kodiak Home Rule
Larsen Bay Second Class
Old Harbor Second Class
Ouzinkie Second Class
Port Lions Second Class

Remainder of Alaska Boroughs That Do Not Contain Incorporated Cities

Shungnak

Municipality of Anchorage

Bristol Bay Borough

City & Borough of Juneau

City & Borough of Sitka

City & Borough of Yakutat

Haines Borough

Unified Home Rule

Unified Home Rule

Home Rule

Home Rule

Haines Borough

Home Rule


Municipality of Skagway*

First Class

^{*} The Municipality of Skagway was formed in May of 2007.



Part 1



Overview:
Municipal Taxation
in Alaska

(This page intentionally left blank)

Part I - Municipal Taxation in Alaska

A. The Legal Framework

Articles IX and X of the Alaska Constitution and Title 29 of the Alaska Statutes establish the legal framework for municipal taxation in Alaska. A portion of the Alaska tax law (Title 29) is provided in Part 6, page 63 of this publication.

- The Alaska Constitution permits delegation of the State's taxation power to local governments, but limits delegation of that power to only cities and boroughs.

 (Article X, Section 2)
- The constitution limitation that "no tax shall be levied... except for a public purpose..." applies to both State and municipal taxation. (Article IX, Section 6)
- Home rule municipalities are granted broad governmental powers by the Alaska Constitution, but the constitution also provides that "...standards for appraisal of all property assessed by the State or its political subdivisions shall be prescribed by law..." (Article IX, Section 3)
- General law municipalities are granted the right by state statute to levy a tax or special assessment and impose a lien for its enforcement. (AS 29.35.010)
- Both home rule and general law municipalities are subject to limitations on their taxing powers found in Chapter 29.45 of the Alaska Statutes. Section 29.45.010 authorizes cities, boroughs and unified municipalities to levy a property tax. If a tax is levied on real or personal property, it must be assessed, levied and collected as provided in Chapter 29.45. This chapter also authorizes the implementation of sales and use taxes.
- Based on Article X, Section I of the Alaska Constitution which provides that "...a liberal construction shall be given to the powers of local government...", it is assumed, although not expressly stated in statute, that all real and personal property is taxable unless it is specifically exempted from property taxation. It is also assumed that a municipality may impose severance taxes, as has been done by the Denali and Kodiak Island Boroughs.

B. Classification of Municipalities

All political subdivisions within the State of Alaska are termed "municipalities". The taxation powers and limitations of each type of municipality depend upon its classification. There are five categories of municipalities:

1. Home Rule City

2. Home Rule Borough

3. General Law City

4. General Law Borough

5. Unified Municipality

General law cities are incorporated as either first class cities or second class cities. General law boroughs can be incorporated as first class or second class boroughs. There is only one class of home rule city, home rule borough, or unified municipality. The latter is also a home rule political entity. Areas that are not within the boundaries of an organized borough constitute a single unorganized borough commonly referred to as "The Unorganized Borough."

C. Taxation Limitations on the Various Classes of Municipalities

<u>Home Rule Municipalities.</u> Home rule cities and boroughs have all legislative powers not prohibited by law or charter. AS 29.10.200 lists all of the sections of Title 29 that act as limitations on home rule legislative powers. Among these limitations are:

- AS 29.35.170(b) (assessment and collection of taxes)
- AS 29.45.010.-570 (property taxes)
- AS 29.45.650(c)-(f) (authority to levy sales and use tax); and,
- AS 29.45.700(d) (mandatory exemption from sales and use taxes).

<u>General Law Boroughs.</u> General law boroughs are required to assess and collect property, sales, and use taxes that are approved and levied within their boundaries, subject to the provisions of Chapter 29.45 of the Alaska Statutes.

<u>All Boroughs.</u> Taxes levied by a city within a borough must be collected by a borough and returned in full to the city levying the tax. This provision applies to home rule and general law municipalities.

All Municipalities. Specific limitations on the property taxation powers of all general law and home municipalities are found in Sections 29.45.080 and 29.45.090 of the Alaska Statutes. AS 29.45.080 limits the method by which a municipality may levy and collect taxes on oil and gas production and pipeline property. Under AS 29.45.090, no municipality may levy taxes exceeding 3% (30 mills) of the assessed value of property within the municipality during a year. Nor may a municipality, or a combination of municipalities occupying the same geographic, area levy taxes exceeding \$1,500 per resident of the geographic area in a year. The tax limitation found in AS 29.45.090 has been interpreted by the Alaska Supreme Court to apply only to property tax. (*Keane v. Local Boundary Commission, 893 P.2d 1239, Alaska 1995*). Finally, a municipality, or a combination of municipalities occupying the same geographic area, may not levy taxes upon value that, when combined with the value of property otherwise taxable by the municipality, exceeds the product of 225 % of the average per capita assessed full and true value of property in the state, multiplied by the number of residents of the taxing municipality. Section 29.45.100 of the Alaska Statutes provides that limitations on the amount of property tax that may be collected apply only to taxes for operating expenses and not to taxes collected to pay for bonded indebtedness.

<u>Second Class Cities.</u> A second class city may, by referendum, levy property taxes as provided for first class cities. Specific limitations on the property taxation powers of second class cities are found in AS 29.45.590. A special limitation on taxation by second class cities is that the city cannot levy property taxes exceeding 2% (20 mills) of the assessed value of property within the municipality in any one year. This limitation was increased from .5% (5 mills) in 1994.

Compliance by municipalities with the taxation limitations in the state statutes is enforced through the State Assessor's Office under the powers granted by AS 29.45.103 and AS 29.45.105. Under these statutes, the Office of the State Assessor may investigate claims of errors in valuation, assessment of taxation procedures, inspect municipal records and order correction of any procedural errors discovered.

D. The Ro le of the Department of Commerce , Community, and Economic Development and the Office of the State Assessor.

Section 14 of Article X of the Alaska Constitution provides that:

An agency shall be established by law in the executive branch of the state government to advise and assist local governments. It shall review their activities, collect and publish local government information, and perform other duties as prescribed by law.

This constitutionally mandated agency was initially created as the Local Affairs Agency in the Office of the Governor. In 1972, a separate department of state government, known as the Department of Community and Regional Affairs (DCRA), was created to carry out this constitutional mandate. One of the general powers and duties of DCRA under AS 44.47.050 is to "advise and assist municipalities on procedures of assessment, valuation and taxation, and notify municipalities of major errors in those procedures." The duties of DCRA with regard to assessment, valuation and taxation are performed by the Office of the State Assessor (OSA). Alaska Taxable is an annual publication of DCRA compiled by the Office of the State Assessor. In 1999, the legislature merged the Department of Community & Regional Affairs with the Department of Commerce and Economic Development. The "new" department is now the Department of Commerce, Community & Economic Development, or DCCED.

Another DCCED function performed by the Office of the State Assessor is the establishment of the full value of real and personal property in each city and borough school district in consultation with the assessor in each school district. (AS 14.17.510)

E. Municipal Taxation of Property

With certain limitations, all cities, boroughs and unified municipalities in the State of Alaska <u>may chose</u> to levy a property tax. Property taxation is not mandatory nor even generally practiced in the State. Of the sixteen (16) organized boroughs and unified municipalities, only twelve (12) levy a property tax; and, of the one hundred forty-six (146) home rule, first and second class cities, only thirteen (13), which are located outside boroughs, and thirteen (13) located within organized boroughs, levy a property tax. If a municipality chooses to levy a property tax, it may only do so on property that is "taxable".

What property is taxable?

All real and personal property is taxable unless it is exempted from property taxation. Required exemptions from municipal property taxation are specified in AS 29.45.030. Examples of property exempted from property taxation are household furniture and personal effects of members of a household, natural resources in place, and property used exclusively for nonprofit religious, charitable, cemetery, hospital, or educational purposes. Property owned by Alaska Native Claims Settlement Act (ANCSA) Native corporations is also exempt from municipal property tax unless the property is leased or developed. In addition to these exemptions from property taxation, AS 43.56 provides for certain exemptions of oil and gas production and pipeline property, including oil and gas reserves in place.

While oil and gas property is exempt from local municipal taxation the State levies a 20 mill tax against this property and reimburses each municipality which has oil and gas property located within its boundaries, an amount equal to taxes which it would have levied, up to the 20 mill limit. All of the exemptions discussed in this paragraph are mandatory exemptions.

Section 29.45.050 of the Alaska Statutes provides for optional exemptions and exclusions from local property taxation which the taxing authority may choose to exempt or exclude typically by ordinance. Some optional exemptions and exclusions, however, do require approval of the voters. Two examples of optional exemptions are the exemption of any or all categories of personal property and the exemption of up to \$20,000 of value of a residence, which is sometimes referred to as a "homestead exemption".

All taxable real and personal property within a municipality is included in its full value determination, which is a key element in the calculation of state aid to schools and municipal assistance and revenue sharing.

What is the "Full Value Determination (FVD)"?

In brief, the Full Value Determination (FVD) is the sum total of the full and true value established for every piece of taxable real and personal property within a municipality's boundary regardless of any optional exemption which may have been enacted by local ordinance. AS 29.45.110 specifies that the full and true value is the "estimated price that the property would bring in an open market and under the then prevailing market conditions in a sale between a willing seller and a willing buyer both conversant with the property and with the prevailing general

price levels." This section also requires the assessor to assess property at its full and true value as of January 1 of the assessment year.

All assessors provide an annual report to the State Assessor which contains, among other items, a summary of all assessed values of all real and personal property within their jurisdictional boundaries, the results of all ratio studies and estimates of all exempt property. If a municipality does not provide an estimated value of exempt property, the State Assessor will estimate the value by using valuation models built for the various categories of property. Not all municipalities levy property taxes, therefore, not all municipalities have assessors. For those municipalities, the State Assessor must estimate the full and true value without the assistance of a local assessor.

The State assessor then compiles the full value determination for each municipality annually and notifies each of the FVD. The full and true value of all taxable property, whether the property is actually taxed or not, is included in the full value determination for the municipality.

F. The Full Value Determination Affects the Educational Local Contribution

The Full Value Determination plays a significant role in State aid for education. Chapter 14.17 of the Alaska Statutes establishes the Public School Foundation Program. Under this program, a school district is determined to have a "basic need" dollar amount determined according to a formula contained in AS 14.17.410. The local government is required to make a "local contribution" toward this basic need. This local contribution is defined as at least the equivalent of a 4 mill tax levy on the full and true value of all taxable property within the district unless a 4 mill levy on the taxable value exceeds 45 % of the district's basic need. A municipality will not receive its school foundation aid payment unless it makes its local contribution. As can be seen, as the FVD increases, the local contribution for education increases up to the point where the 4 mill levy on the FVD exceeds the 45% of the districts basic need. Historically, only in the North Slope Borough and the City of Valdez has the 4 mill equivalency exceeded 45% of the basic need.

In FY 2000, the legislature amended the local contribution laws to require the FVD to reflect only 50% of the increase in value from the current value and the base year value of 1999. Consequently, if a municipality's FVD for the current year is \$1,000,000 more than the 1999 base year value, only \$500,000 would be added to the base year value when calculating the current year local 4 mill funding amount.

G. Municipal Sales, Use and Excise, Severance Taxation

Sales and Use Taxes

Alaska Statutes 29.45.650-710 authorizes the levy of sales and use taxes at the municipal level. The statutes give broad authority to municipalities to levy taxes on sales, rents and services provided within the municipality. In 2005, the sales tax laws changed to allow a borough to exempt any source from the borough sales tax if it is taxed by a city within the borough. This allows a borough to assure that an item in the city costs the consumer no more than it would cost in the borough. This tends to "level" the playing field when purchasing certain items in both the city and the borough.

There are only a couple of limitations placed upon municipalities in regards to levying a sales tax. Orbital space facilities are exempt from the levy of sales tax and alcohol may not be taxed unless other items are similarly taxed. Also, a municipality may <u>not</u> levy a sales tax on a construction contract awarded to a contractor or subcontractor that has been awarded by a state agency or on a subcontract awarded in connection with a project funded under the construction contract. Other exemptions may be granted on by a local ordinance.

A general law municipality which levies a sales tax may also levy a use tax on the storage, use or consumption of tangible personal property, however, the use tax rate must be equal to the rate of the sales tax and may only be levied on buyers. These limitations do not apply to home rule municipalities.

There are no limits, by statute, on the rate of levy for sales or use taxes for either type of municipality, however, if interest is charged on sales taxes if not paid, the interest may not exceed 15%.

Excise Taxes


Under the liberal construction of local government powers required by Section 1 of Article X of the Alaska Constitution, municipal governments have broad taxing powers which are not specifically enumerated in State law. An Alaska Attorney General's opinion issued on April 29, 1986, concluded that a first class borough would have the legal authority to levy severance taxes within its municipal boundaries. At the present time, two boroughs, the Denali Borough and the Kodiak Island Borough, levy severance taxes against the activity of harvesting or extracting natural resources within their jurisdictions. And the Lake and Peninsula Borough has in it's code, a section that authorizes a severance tax on resources. Severance taxes are a type of excise tax. An excise tax is a tax on the performance of an act, in this case, the severing of natural resources from the place in which they are located. Although there has not been an Attorney General's opinion specifically on the subject of municipal excise taxation, under the same reasoning relied upon in the 1986 opinion, it appears logical to assume that other types of excise taxes other than severance taxes could be levied.

There have been few municipalities which have enacted a form of excise tax. Some have enacted a tax on the enjoyment of certain privileges and occupations, which appears to fall in line with the broad taxing powers.

(This page intentionally left blank)



Part 2



Municipal Tax Types, Rates, and Revenues

(This page intentionally left blank)

TABLE 1

2008 Municipalities: Class, Populations and Tax Types

	008 Municipalities:			_	u rax rypes
Municipality	Type of Municipality	Population		Sales	Special
			Tax	Tax	Тах
Adak	Second Class City	136		3%	\$0.02/Gal Fuel Transfer Tax
Akhiok	Second Class City	33		No	No
Akiak	Second Class City	350	No	NR	NR
Akutan	Second Class City	859	No	No	1% Raw Fish Tax
Alakanuk	Second Class City	680	No	4%	No
Aleknagik	Second Class City	237	No	5%	5% Bed Tax
Aleutians East Borough	Second Class Borough	2,795	No	No	2% Raw Fish Tax
Allakaket	Second Class City	130	No	NR	NR
Ambler	Second Class City	277	No	NR	NR
Anaktuvuk Pass	Second Class City	277		NR	NR
Municipality of Anchorage	Unified Home Rule	283,823		No	12% Bed Tx/ 8%Car Rental/69.3 mill Tobacco
Anderson	Second Class City	234		No	8% Utility Tax
Angoon	Second Class City	478		NR	NR
Aniak	Second Class City	506		2%	No
Anvik	Second Class City	102		No	No
Atka	Second Class City	74		No	2% Raw Fish Tax/ 10% Bed Tax
	Second Class City	223		No	No
Atqasuk	First Class City	4,052		NO NR	NR
Barrow	•				
Bethel	Second Class City	5,650		6% No	3% Room / 6% Alcohol / 6% Gaming \$ 02/gal, Fuel Transfer Tax
Bettles Brevig Mission	Second Class City	28		No 3%	\$.02/gal. Fuel Transfer Tax
Brevig Mission	Second Class City	328		3%	No
Bristol Bay Borough	Second Class Borough	1,035		No	3% Raw Fish Tax/10% Bed Tax
Buckland	Second Class City	461	No	6%	No
Chefornak	Second Class City	449		2%	No
Chevak	Second Class City	941	No	NR	NR
Chignik	Second Class City	81	No	No	Landing Tax 1% Salmon, 2% Other / 1% Proc. Tax
Chuathbaluk	Second Class City	90		No	No
Clarks Point	Second Class City	66		NR	NR
Coffman Cove	Second Class City	147	No	No	No
Cold Bay	Second Class City	72	No	No	10% Bed Tax / \$.04/gal. Fuel Tax
Cordova	Home Rule City	2,192	Yes	6%	6% Bed Tax/6% Vehicle Rental Tax
Craig	First Class City	1,053	Yes	5%	6% Liquor Tax
Deering	Second Class City	133	No	3%	No
Delta Junction	Second Class City	974	No	No	No
Denali Borough	Home Rule Borough	1,731	No	No	Sev.Tax \$.05/yd grvl-\$.05 ton-coal; Bed Tax 7%
Dillingham	First Class City	2,404	Yes	6%	10% Bed & Liquor Tax / 6% Gaming Tax
Diomede	Second Class City	144	No	3%	No
Eagle	Second Class City	109		No	No
Eek	Second Class City	284		2%	No
Egegik	Second Class City	64		No	3% Raw Fish Tax
Ekwok	Second Class City	108		No	No
Elim	Second Class City	309		3%	No
Emmonak	Second Class City	777		3%	No
Fairbanks	Home Rule City	31,627		No	8% Bed Tax/ 5% Alcohol Tax/ 8% Tobacco Tax
Fairbanks North Star Borough	•	90,963		No	8% Bed Tax/ 5% Alcohol Tax/ 8% Tobacco Tax
False Pass	Second Class Borough Second Class City	90,963		3%	6% Bed Tax
Fort Yukon	•			3%	No Bed Tax
	Second Class City First Class City	591 609			
Gallena	•	609		3%	No No
Gambell	Second Class City	662		3%	No No
Golovin	Second Class City	167		No	No No
Goodnews Bay	Second Class City	235		No	No
Grayling	Second Class City	164		NR	NR
Gustavus	Second Class City	473		2%	4% Bed Tax
Haines Borough**	Home Rule Borough	2,257		5.5%	4% Bed Tax
Holy Cross	Second Class City	199		No	No
Homer	First Class City	5,502	Yes	4.50%	No
No. 14 CO. 1 CO. 1					

Note: Municipal populations are from the State Department of Labor

^{*}Indicates that City does not levy property tax, but Borough in which City is located does

^{**} The City of Haines and the Haines Borough consolidated in 2002, into a single Home Rule Government

2008 Municipalities: Class. Populations and Tax Types - continued

TABLE 1

	nicipalities: Clas				
Municipality	Type of Municipality	Population	Property	Sales	Special
L	<u> </u>		Tax	Tax	Tax
Hoonah	First Class City	852	No	NR 40/	NR No
Hooper Bay	Second Class City	1,150	No	4%	No No
Houston	Second Class City	1,587	Yes	2%	No
Hughes	Second Class City	77	No	No	No No
Huslia	Second Class City	255	No	No	No
Hydaburg	First Class City	353	No	4%	No
Juneau, City & Borough of	Unified Home Rule	30,305	Yes	5%	7% Bed Tx/ 3% Liquor Tx/ \$.30 Pack Tobacco Tx
Kachemak	Second Class City	467	Yes	No	No No
Kake	First Class City	535	No No*	5%	No No
Kaktovik	Second Class City	286	No*	No	No
Kaltag	Second Class City	184	No	No	No
Kasaan	Second Class City	63	No	No	No
Kenai	Home Rule City	6,971	Yes	3%	No No
Kenai Peninsula Borough	Second Class Borough	52,370	Yes	2%/3%	No
Ketchikan	Home Rule City	7,728	Yes	3.50%	7% Bed Tax
Ketchikan Gateway Borough	Second Class Borough	13,160	Yes	2.5%	4% Bed Tax
Kiana	Second Class City	391	No	NR 407	NR
King Cove	First Class City	756	No	4%	2% Fishery Tax/Bus. impact tax-flat rate
Kivalina	Second Class City	398	No	2%	NR
Klawock	First Class City	743	No	5.50%	6% Bed Tax
Kobuk	Second Class City	119	No	NR	NR
Kodiak	Home Rule City	5,689	Yes	6%	5% Bed Tax
Kodiak Island Borough	Second Class Borough	13,568	Yes	No	1.05% Severance/5% Bed /911 Tax \$0.75-Line
Kotlik	Second Class City	599	No	3%	No
Kotzebue	Second Class City	3,133	No	6%	6% Bed Tax / 6% Alcohol Tax / 6% Gaming
Koyuk	Second Class City	347	No	2%	NR
Koyukuk	Second Class City	89	No	No	No
Kupreanof	Second Class City	26	No	No	No
Kwethluk	Second Class City	721	No	5%	No
Lake & Peninsula Borough	Home Rule Borough	1,538	No	No	2% Raw Fish Tax / 6% Bed Tax
Larsen Bay	Second Class City	83	No*	3%	\$5 per day / per person bed tax
Lower Kalskag	Second Class City	253	No	NR	NR
Manokotak	Second Class City	431	No	2%	No No
Marshall	Second Class City	388	No	4%	No
Matanuska-Susitna Borough	Second Class Borough	80,056	Yes	No	5% Bed Tax, Tobacco Excise Tax 5.29%
McGrath	Second Class City	315	No	No	10% Bed Tax
Mekoryuk	Second Class City	208	No	2%	No No
Metlakatla	Federal Law	1,282	No	No	No No
Mountain Village	Second Class City	784	No	3%	No
Napakiak	Second Class City	378	No	3%	No
Napaskiak	Second Class City	434	No	No	No
Nenana	Home Rule City	357	Yes	4%	No
New Stuyahok	Second Class City	447	No	No	No No
Newhalen	Second Class City	167	No	No	No
Nightmute	Second Class City	244	No	2%	No
Nikolai	Second Class City	88	No	NR	NR
Nome	First Class City	3,495	Yes	5%	4% Bed Tax
Nondalton	Second Class City	196	No	3%	No
Noorvik	Second Class City	636	No	NR	NR
North Pole	Home Rule City	1,945	Yes	4%	No
North Slope Borough	Home Rule Borough	6,748	Yes	No	No
Northwest Arctic Borough	Home Rule Borough	7,396	No	No	No
Nuiqsut	Second Class City	403	No*	No	7% Bed Tax

Note: Municipal populations are from the State Department of Labor

^{*} Indicates that City does not levy property tax, but Borough in which City is located does

TABLE 1 2008 Municipalities: Class, Populations and Tax Types - continued

Municipality	Type of Municipality			Soloo	Special
Municipality	Type of Municipality	Population	Property Tax	Sales Tax	Special Tax
Nulate	Socond Clare Off	^			
Nulato	Second Class City	274	No No	No 49/	No No
Nunam Iqua (Sheldon Point)	Second Class City	152		4% 29/	No No
Nunapitchuk	Second Class City	545	No No*	3%	No FOX Pod Tox
Old Harbor	Second Class City	187	No*	3%	5% Bed Tax
Ouzinkie	Second Class City	155	No*	3%	No
Palmer	Home Rule City	5,504	Yes	3%	No
Pelican	First Class City	110	Yes	4%	10% Bed Tax
Petersburg	Home Rule City	3,071	Yes	6%	4% Bed Tax
Pilot Point	Second Class City	61	No	No	3% Raw Fish
Pilot Station	Second Class City	580	No	4%	No
Platinum	Second Class City	35	No	NR	NR
Point Hope	Second Class City	704	No*	3%	No .
Port Alexander	Second Class City	60	No	4%	6% Bed Tax
Port Heiden	Second Class City	87	No	No	NR
Port Lions	Second Class City	179	No*	No	5% Bed Tax
Quinhagak	Second Class City	643		3%	No
Ruby	Second Class City	167	No	No	No
Russian Mission	Second Class City	333	No	NR	NR
St. George	Second Class City	114	No	NR	NR
St. Mary's	First Class City	521	No	3%	Alcohol Use Tax 3%
St. Michael	Second Class City	444	No	NR	NR
Saint Paul	Second Class City	447	No	3%	Fish Tax 3%
Sand Point	First Class City	992	No	3%	7% Bed Tax/2% Raw Fish Tax
Savoonga	Second Class City	712	No	3%	No
Saxman	Second Class City	438	No*	3.5%	No
Scammon Bay	Second Class City	517	No	2%	No
Selawik	Second Class City	828	No	5%	No
Seldovia	First Class City	429	Yes	2%/4.5%	No
Seward	Home Rule City	2,661	Yes	4%	4% Bed Tax
Shageluk	Second Class City	118	No	No	No
Shaktoolik	Second Class City	214	No	NR	NR
Shishmaref	Second Class City	608	No	NR	NR
Shungnak	Second Class City	269	No	2%	No
Sitka, City & Borough of	Unified Home Rule	8,640	Yes	2 /⁄ 5%/6%	6% Bed Tax/50 mill tobacco
Municipality of Skagway	First Class Borough	845	Yes	5%/6% 4%	8% Bed Tax
Soldotna	First Class City	3,982	Yes	4% 3%	No
Stebbins	Second Class City	598	No	3%	No
Tanana	First Class City	598 257	No No	3% 2%	No No
Tanana Teller	Second Class City	257	No No	2% 3%	No No
Teller Tenakee Springs	Second Class City Second Class City	256 102		3% 2%	No Bed Tax 6%
Tenakee Springs Thorne Bay	Second Class City Second Class City	102 467	No No	2% 5%	Bed Tax 6% Bed Tax 4%
Thorne Bay Togiak	Second Class City Second Class City	467 787	No No	5% 2%	Bed Tax 4% 2% Raw Fish Tax
Toksook Bay	Second Class City	609 724		2% 5%	No No
Unalakleet	Second Class City	724 3 677	No Ves	5% 2%	No 2% Paw Fish Tay/ 5% Red Ty
Unalaska Unar Kalakaa	First Class City	3,677	Yes	2% No.	2% Raw Fish Tax/ 5% Bed Tx
Upper Kalskag	Second Class City	244	No Voc	No No	No 69/ Red Tax
Valdez Wainwright	Home Rule City	3,599	Yes	No No	6% Bed Tax
Walnwright	Second Class City	540	No*	No	No
Wales	Second Class City	136	No	NR 0.5%	NR N-
Wasilla	First Class City	7,025	Yes	2.5%	No No
White Mountain	Second Class City	215	No	1%	No
Whittier	Second Class City	174	Yes	5%	Sales tax summer only / \$2.50 Pass. Trans. Tax
Wrangell	Home Rule City	1,947	Yes	7%	6% Bed Tax
Yakutat, City & Borough of	Home Rule Borough	621	Yes	4%	1% Fish Tax/8% Bed & Car Rent/4% Sevr. Tax
Material Montal 1 1 2	# O. (D				

Note: Municipal populations are from the State Department of Labor

^{*}Indicates that City does not levy property tax, but Borough in which City is located does

⁸⁷ Municipalities (reporting) levy a General Sales Tax – Rates range from 1% to 7%

¹¹⁰ Municipalities (reporting) levy either a General Sales Tax , Special Tax (bed tax, fish tax, etc.) or a combination of the two

³⁸ Municipalities (cities & boroughs) levy a property tax

⁶⁰ Municipalities did not provide a report this year

¹³ Boroughs & 13 cities within boroughs, levy a property tax

¹¹ Cities in the Unorganized Borough levy a property tax

2008 Municipal Sales Tax, Special Tax and Revenues

TABLE 2

Municipality Revenues Special Tax Revenues Tax 3% \$528,697 \$0.02/Gal Fuel Transfer Tax \$40,233 Adak Akhiok No Νo Akiak NR NR Akutan No 1% Raw Fish Tax \$420,784 Alakanuk 4% \$57.463 No Aleknagik 5% \$130,873 5% Bed Tax \$4,318 Aleutians East Borough \$4,231,898 No 2% Raw Fish Tax Allakaket NR NR Ambler NR NR Anaktuvuk Pass NR NR Municipality of Anchorage 12% Bed Tx/ 8%Car Rental/69.3 mill Tobacco \$20,209,303/\$5,088,735/\$16,559,744 No Anderson No 8% Utility Tax \$19,466 Angoon NR NR Aniak 2% \$52,719 No Anvik No Νo 2% Raw Fish Tax/ 10% Bed Tax Atka No \$74,740/\$3,096 Atqasuk No Νo Barrow NR NR Bethel 6% \$6,801,070 3% Room / 6% Alcohol / 6% Gaming \$86,662/\$69,208/\$594,150 **Bettles** No \$.02/gal. Fuel Transfer Tax \$1,017 3% \$23,790 **Brevig Mission** Bristol Bay Borough 3% Raw Fish Tax/10% Bed Tax \$1,150,000/\$94,500 No \$71,469 Buckland 6% No Chefornak 2% \$36,492 No Chevak NR NR Chignik No Landing Tax 1% Salmon, 2% Other / 1% Proc. \$61,082/\$8,401/\$68,073 Chuathbaluk No Νo Clarks Point NR NR Coffman Cove No No Cold Bay No 10% Bed Tax / \$.04/gal. Fuel Tax \$16,479/\$46,999 \$90,587/\$12,749 Cordova 6% \$2,745,924 6% Bed Tax/6% Vehicle Rental Tax Craig \$1,440,913 6% Liquor Tax 5% \$104,260 3% \$17,506 Deering No **Delta Junction** No Νo Denali Borough No Sev.Tax \$.05/yd grvl-\$.05 ton-coal; Bed Tax 7% \$55,567/\$1,922,905 Dillingham 6% \$2,407,193 10% Bed & Liquor Tax / 6% Gaming Tax \$53,740/\$210,757/\$120,632 Diomede 3% \$9,015 No Eagle Νo No Eek 2% \$27,500 No Egegik No 3% Raw Fish Tax \$434,367 Ekwok No Elim 3% \$44,512 Nο 3% \$146,648 **Fmmonak** No \$2,685,417/\$1,523,004/\$625,209 Fairbanks No 8% Bed Tax/ 5% Alcohol Tax/ 8% Tobacco Tax Fairbanks North Star Borough No 8% Bed Tax/ 5% Alcohol Tax/ 8% Tobacco Tax \$1,824,572/\$1,427,475/\$989,508 False Pass 3% \$22,382 6% Bed Tax Fort Yukon 3% Νo 3% \$140,783 No Galena Gambell 3% \$70,357 Νo Golovin No Νo Goodnews Bay Nο Νo Grayling NR NR 4% Bed Tax Gustavus 2% \$187,737 \$52,097 Haines Borough 5.5% \$2,553,521 4% Bed Tax \$77,107 Holy Cross Νo No \$7,408,500 Homer 4.50% Νo

TABLE 2 - continued

2008 Municipal Sales Tax, Special Tax and Revenues

	Sales	-	I Popolar rax ana rove	
Municipality	Tax	Revenues	Special Tax	Revenues
Hoonah	NR		NR	
Hooper Bay	4%	\$233,507	No	
Houston	2%	\$164,896	No	
Hughes	No		No	
Huslia	No		No	
Hydaburg	4%	\$29,250	No	
Juneau, City & Borough of	5%	\$39,175,428	7% Bed Tx/ 3% Liquor Tx/ \$.30 Pack Tobacco Tx	\$1,184,151/\$826,600/\$578,473
Kachemak	No		No	
Kake	5%	\$167,354	Fisheries Business Tax	\$5,686
Kaktovik	No		No	
Kaltag	No		No	
Kasaan	No		No	
Kenai	3%	\$5,052,508	No	
Kenai Peninsula Borough	2%/3%	\$23,801,181	No	
Ketchikan	3.5%	\$9,639,828	7% Bed Tax	\$518,652
Ketchikan Gateway Borough	2.5%	\$8,566,429	4% Bed Tax	\$50,813
Kiana	NR		NR	
King Cove	4%	\$1,820,357	2% Fishery Tax/Bus. impact tax-flat rate	Fish Tax in Sales Tax/ \$87,500
Kivalina	2%	\$24,088	NR	
Klawock	5.5%	\$540,791	6% Bed Tax	\$1,272
Kobuk	NR		NR	
Kodiak	6%	\$8,838,679	5% Bed Tax	\$146,438
Kodiak Island Borough	No		1.05% Severance/5% Bed /911 Tax \$0.75-Line	\$2,467,705/\$79,182/\$46,038
Kotlik	3%	\$78,313	No	
Kotzebue	6%	\$2,589,153	6% Bed Tax / 6% Alcohol Tax / 6% Gaming	\$48,362/\$38,084/\$317,962
Koyuk	2%	\$25,776	NR	
Koyukuk	No		No	
Kupreanof	No		No	
Kwethluk	5%	\$96,835	No	
Lake & Peninsula Borough	No		2% Raw Fish Tax / 6% Bed Tax	\$970,401/\$142,149
Larsen Bay	3%	\$9,231	\$5 per day / per person bed tax	\$14,970
Lower Kalskag	NR		NR	
Manokotak	2%	\$27,952	No	
Marshall	4%	\$54,006	No	
Matanuska-Susitna Borough	No	+,	5% Bed Tax, Tobacco Excise Tax 5.29%	\$694,895/\$4,513,921
McGrath	No		10% Bed Tax	\$20,107
		0470 500		\$20,107
Mekoryuk	2%	\$170,502		
Metlakatla	No		No	
Mountain Village	3%	\$114,449	No	
Napakiak	3%	\$46,962	No	
Napaskiak	No		No	
Nenana	4%	\$97,923	No	
New Stuyahok	No	, ,	No	
Newhalen	No		No	
		ФС 400		
Nightmute	2%	\$6,432		
Nikolai	NR		NR	
Nome	5%	\$4,306,322		\$97,243
Nondalton	3%	\$500	No	
Noorvik	NR		NR	
North Pole	4%	\$2,351,143	No	
North Slope Borough	No		No	
Northwest Arctic Borough	No		No	
	No		7% Bed Tax	\$45,872
Nuiqsut	INU		1 /0 DEU TAX	\$45,87Z

TABLE 2- continued

2008 Municipal Sales Tax, Special Tax and Revenues

		amorpai can	es rax, opeciai rax and nev	
Municipality	Sales Tax	Revenues	Special Tax	Revenues
Nulato	No		No	
Nunam Iqua (Sheldon Point)	4%	\$10,474	No	
Nunapitchuk	3%	\$59,582		
Old Harbor	3%	\$11,923	5% Bed Tax	\$1,136
Ouzinkie	3%	\$8,577	No	
Palmer	3%	\$4,416,001	No	
Pelican	4%	\$77,604	10% Bed Tax	\$2,260
Petersburg	6%	\$2,747,146		\$41,731
Pilot Point	No		3% Raw Fish	\$480,902
Pilot Station	4%	\$67,701	No	
Platinum	NR		NR	
Point Hope	3%	\$104,421	No	
Port Alexander	4%	\$25,979		\$3,317
Port Heiden	No	,	NR	,
Port Lions	No		5% Bed Tax	\$6,049
	3%	\$103,683	No	Ψ0,043
Quinhagak		\$103,003		
Ruby	No		No	
Russian Mission	NR		NR	
St. George	NR		NR	
St. Mary's	3%	\$105,484	Alcohol Use Tax 3%	\$2,651
St. Michael	NR		NR	
Saint Paul	3%	\$386,817	Fish Tax 3%	\$685,607
Sand Point	3%	\$641,789	7% Bed Tax/2% Raw Fish Tax	\$8,669/\$595,703
Savoonga	3%	\$43,675		, , , ,
Saxman	3.5%	\$101,170		
Scammon Bay	2%	\$24,208		
·	2 % 5%			
Selawik		\$156,849		
Seldovia	2%/4.5%	\$169,152		*
Seward	4%	\$4,069,981	4% Bed Tax	\$343,162
Shageluk	No		No	
Shaktoolik	NR		NR	
Shishmaref	NR		NR	
Shungnak	2%	\$38,362	No	
Sitka, City & Borough of	5%/6%	\$9,901,347	6% Bed Tax/50 mill tobacco	\$394,024/\$440,364
Municipality of Skagway	4%	\$5,866,592	8% Bed Tax	\$161,617
Soldotna	3%	\$7,447,481		
Stebbins	3%	\$59,358	No	
Tanana	2%	\$23,953		
Teller	3%	\$13,581	No	
Tenakee Springs	2%	\$13,581	Bed Tax 6%	\$519
Thorne Bay	5%	\$279,356	Bed Tax 4%	\$4,785
Togiak	2%	\$90,430	2% Raw Fish Tax	\$62,767
Toksook Bay	2%	\$37,013	No	
Unalakleet	5%	\$221,909	No	
Unalaska	3%	\$11,036,560	2% Raw Fish Tax/ 5% Bed Tx	\$4,690,713/\$210,245
Upper Kalskag	No		No	
Valdez	No		6% Bed Tax	\$375,206
Wainwright	No		No	
Wales	NR		NR	
Wasilla	2.5%	\$12,072,865	No	
White Mountain	1%	\$16,733		
Whittier	5%	\$422,755	• .	\$127,490
Wrangell	7%	\$2,361,803		\$35,538
Yakutat, City & Borough of	4%	\$758,269	1% Fish Tax/8% Bed & Car Rent/4% Sevr. Tax	\$33,693/\$147,168/\$169,006

TOTAL SALES TAX REPORTED

\$ 196,949,022

TABLE 3
2008 Local Property Tax and Oil & Gas Property Tax Revenues

Municipality	Property Tax	Oil & Gas	Total	Chg. From		Municipal	**Per Capita
	Revenues ***	Property Tax	Property Tax	Previous	Population	Per Capita	Revenue
		Revenues	Revenues	Year		Revenue	City & Boro
Municipality of Anchorage	\$381,674,545	\$3,508,927	\$385,183,472	-4.06%	283,823	\$1,357	
Bristol Bay Borough	\$2,240,000	\$0	\$2,240,000	20.64%	1,035	\$2,164	•
Cordova	\$1,642,883	\$76,504	\$1,719,387	7.16%	2,192	\$784	İ
Craig	\$446,013	\$0	\$446,013	5.69%	1,053	\$424	İ
Dillingham	\$1,760,888	\$0	\$1,760,888	9.36%	2,404	\$732	
Fairbanks, City*	\$12,700,126	\$0	\$12,700,126	9.17%	31,627	\$402	\$1,412
Fairbanks North Star Borough	\$86,617,947	\$5,258,643	\$91,876,590	12.74%	90,963	\$1,010	<u>.</u>
Haines Borough	\$2,374,787	\$0	\$2,374,787	-2.84%	2,257	\$1,052	!
Homer*	\$2,501,693	\$0	\$2,501,693	7.43%	5,502	\$455	\$1,475
Houston*	\$317,847	\$0	\$317,847	17.31%	î	\$200	\$1,345
City & Borough of Juneau	\$37,720,343	\$0	\$37,720,343	2.48%	30,305	\$1,245	
Kachemak City*	\$54,733	\$0	\$54,733	-44.53%	467	\$117	\$1,137
Kenai, City*	\$2,216,263	\$84,489	\$2,300,752	8.14%	:	\$330	\$1,350
Kenai Peninsula Borough	\$46,719,517	\$6,704,089	\$53,423,606	0.56%	\$	\$1,020	
Ketchikan, City*	\$3,952,569	\$0	\$3,952,569	4.59%	i '	\$511	\$1,113
Ketchikan Gateway Borough	\$7,916,689	\$0	\$7,916,689	8.77%		\$602	!
Kodiak, City*	\$622,950	\$0	\$622,950	-1.51%		\$110	\$842
Kodiak Island Borough	\$9,940,929	\$0	\$9,940,929	4.73%	}	\$733	†
Matanuska-Susitna Borough	\$91,588,948	\$83,449	\$91,672,397	9.28%	i '	\$1,145	
Nenana	\$194,080	\$0	\$194,080	-8.29%	1	\$544	•
Nome	\$2,162,181	\$0 \$0	\$2,162,181	3.54%	!	\$619	İ
North Pole*	\$861,792	\$0 \$0	\$861,792	8.19%	}	\$443	\$1,453
North Slope Borough	\$4,047,984	\$211,486,197	\$215,534,181	6.29%	}	\$31,940	\$1,455
Palmer*	\$1,109,085	\$211,480,197	\$1,109,085	16.03%	1	\$202	\$1,347
Pelican	\$60,853	\$0 \$0	\$60,853	-2.53%	 	\$553	ψ1,547
Petersburg	\$2,633,516	\$0 \$0	\$2,633,516	3.66%	!	\$353 \$858	ļ
Seldovia*		\$0 \$0	1		:	\$373	\$1,393
Seward*	\$159,903 \$873,513	\$0 \$0	\$159,903 \$873,513	-7.52% 3.02%		\$373 \$328	\$1,348
	\$5,433,547	Ī	i	i	i '	i	φ1,340
City & Borough of Sitka	! ' ' ' '	\$0 \$0	\$5,433,547	10.08%	<u>.</u>	\$629	
Municipality of Skagway	\$1,811,007	\$0	\$1,811,007	8.72%	₽	\$2,143	# 4 000
Soldotna*	\$729,791	\$0	\$729,791	13.15%	}	\$183	\$1,203
Unalaska	\$4,294,003	\$0	\$4,294,003	2.90%	ī	\$1,168	•
Valdez	\$15,458,741	\$26,541,731	\$42,000,472	34.02%		\$11,670	
Wasilla*	\$98,912	\$0	\$98,912	-49.18%		\$14	\$1,159
Whittier	\$310,606	\$4,395	\$315,001	21.31%	}	\$1,810	
Wrangell	\$1,322,676	\$0	\$1,322,676	3.77%	i '	\$679	
City & Borough of Yakutat	\$397,635	\$0	\$397,635	16.34%	•	\$640	!
Total Property Taxes	\$734,969,495	\$253,748,424		3.24%	Overall *		per capita
Overall Chg from Prior Year	1.85%	7.50%			Average **	\$1,227	property taxes
	Total Local T	ax Revenues Ge	enerated	Percent	*Includes North	n Slope & Valde	ez
Sales Tax Revenues		\$196,949,022	14.13%	Change	**Excludes No	rth Slope & Val	dez
Special Tax Revenues		\$82,979,639	0.69%	from	The average r	er capita value	s are based
Local Property Tax Reve	enues	\$734,969,495	1.85%	Previous		ons only in mur	

 Oil & Gas Property Tax Revenues
 \$253,748,424
 7.50%
 Year

 Total Local Tax Revenues
 \$1,268,646,579
 4.62%

that levy a property tax.

^{*} indicates that city is located within a borough that also levies a property tax

^{**}This column adds the borough and city per capita revenues to more accurately reflect the actual per capita tax that a property owner would pay on property located within a city and a borough, both of which levy a property tax.

^{***} Property Tax Revenues include Motor Vehcle Registration and/or Flat Taxes on airplanes where applicable.

TABLE 3A 2008 Per Capita Tax Revenues

	-	ies which le	evy a s	y a sales, severance, property or other type of local tax			**Per Capita		
Municipality	Property Tax	Sales Ta	ax .	Other Taxes		Total Taxes	Population	Per Capita	Revenue
	(Inc. Oil & Gas)				Ļ	Reported		Revenue	City & Boro
North Slope Borough	\$ 215,534,181	\$	- \$		\$		6,748	\$ 31,940	
Valdez	\$ 42,000,472	\$	- \$	•	\$		3,599	\$ 11,774	
Municipality of Skagway	\$ 1,811,007	\$ 5,866,		•	\$		845	\$ 9,277	
Pilot Point	\$ -	\$	- \$		\$		61	\$ 7,884	
Egegik	\$ -	\$	- \$		\$		64	\$ 6,787	
Unalaska	\$ 4,294,003	\$ 11,036,			\$		3,677	\$ 5,502	
Whittier	\$ 315,001	\$ 422,		•	\$	•	174	\$ 4,973	
Bristol Bay Borough	\$ 2,240,000	\$	- \$		\$		1,035	\$ 3,367	
Juneau, City & Borough of	\$ 37,720,343	\$ 39,175,		' '	\$, ,	30,305	\$ 2,623	
King Cove	\$ -	\$ 1,820,	357 \$	87,500	\$		756	\$ 2,524	
Yakutat, City & Borough of	\$ 397,635	\$ 758,		•	\$		621	\$ 2,425	
Saint Paul	\$ -	\$ 386,		•	\$		447	\$ 2,399	
Haines Borough	\$ 2,374,787	\$ 2,553,		· · · · · · · · · · · · · · · · · · ·	\$		2,257	\$ 2,218	
Cordova	\$ 1,719,387	\$ 2,745,		•	\$		2,192	\$ 2,084	•
Soldotna*	\$ 729,791	\$ 7,447,		'	\$, ,	3,982	\$ 2,054	\$3,529
Seward*	\$ 873,513	\$ 4,069,		· · · · · · · · · · · · · · · · · · ·	\$		2,661	\$ 1,987	\$3,462
Wrangell	\$ 1,322,676	\$ 2,361,		•	\$		1,947	\$ 1,911	
Dillingham	\$ 1,760,888	\$ 2,407,			\$		2,404	\$ 1,894	
Craig	\$ 446,013	\$ 1,440,			\$		1,053	\$ 1,891	
Nome	\$ 2,162,181	\$ 4,306,			\$		3,495	\$ 1,879	
Sitka, City & Borough of	\$ 5,433,547	\$ 9,901,		•	\$		8,640	\$ 1,871	
Ketchikan, City*	\$ 3,952,569	\$ 9,639,			\$		7,728	\$ 1,826	\$3,082
Homer*	\$ 2,501,693	\$ 7,408,			\$		5,502	\$ 1,801	\$3,276
Petersburg	\$ 2,633,516	\$ 2,747,		•	\$		3,071	\$ 1,766	
Wasilla*	\$ 98,912	\$ 12,072,			\$		7,025	\$ 1,733	\$2,943
Chignik	\$ -	\$	- \$		\$	-	81	\$ 1,698	
Kodiak, City*	\$ 622,950	\$ 8,838,		•	\$		5,689	\$ 1,689	\$2,613
North Pole*	\$ 861,792	\$ 2,351,			\$		1,945	\$ 1,652	\$2,709
Aleutians East Borough	\$ -	\$	- \$		\$		2,795	\$ 1,514	
Anchorage	\$ 385,183,472	\$	- \$		\$		283,823	\$ 1,505	,
Kenai Peninsula Borough	\$ 53,423,606	\$ 23,801,			\$		52,370	\$ 1,475	
Bethel	\$ -	\$ 6,801,		•	\$		5,650	\$ 1,336	
Pelican	\$ 60,853		604 \$		\$	•	110	\$ 1,279	
Sand Point	\$ -	\$ 641,		•	\$		992	\$ 1,256	
Ketchikan Gateway Borough	\$ 7,916,689	\$ 8,566,	429 \$		\$		13,160	\$ 1,256	,
Matanuska-Susitna Borough	\$ 91,672,397	\$	- \$		\$		80,056	\$ 1,210	
Denali Borough	\$ -	\$	- \$		\$		1,731	\$ 1,143	
Fairbanks North Star Borough	\$ 91,876,590	\$	- \$, ,	\$		90,963	\$ 1,057	
Kenai, City*	\$ 2,300,752	\$ 5,052,			\$		6,971	\$ 1,055	\$2,530
Atka	\$ -	\$	- \$		\$		74	\$ 1,052	
Palmer*	\$ 1,109,085	\$ 4,416,		'	\$		5,504	\$ 1,004	\$2,214
Kotzebue	\$ -	\$ 2,589,			\$		3,133	\$ 955	
Kodiak Island Borough	\$ 9,940,929	\$	- \$		\$		13,568	\$ 924	
Cold Bay	\$ -	\$	- \$	•	\$		72	\$ 882	
Mekoryuk	\$ -	\$ 170,			\$		208	\$ 820	
Nenana	\$ 194,080		923 \$		\$		357	\$ 818	***
Seldovia*	\$ 159,903	\$ 169,			\$		429	\$ 767	\$2,242
Klawock	\$ -		791 \$		\$	•	743	\$ 730	
Lake & Peninsula Borough	\$ -	\$	- \$		\$		1,538	\$ 723	
Thorne Bay	\$ -	\$ 279,			\$		467	\$ 608	
Aleknagik	\$ -	\$ 130,		•	\$	•	237	\$ 570	
Fairbanks, City*	\$ 12,700,126	\$	- \$	· · · · · · · · · · · · · · · · · · ·	\$		31,627	\$ 554	\$1,611
Gustavus	\$ -	\$ 187,		•	\$	•	441	\$ 544	
Akutan		\$	- \$		\$	•	859	\$ 490	
Port Alexander	\$ -		979 \$	3,317	\$		60	\$ 488	
False Pass	\$ -		382 \$	-	\$		46	\$ 487	
Kake	\$ -	\$ 167,		•	\$	•	535	\$ 323	
Unalakleet	\$ -	\$ 221,			\$	•	724	\$ 307	_
Houston*	\$ 317,847	\$ 164,		'	\$	•	1,587	\$ 304	\$1,514
Larsen Bay	\$ -	\$ 9,	231 \$	14,970	\$	24,201	83	\$ 292	

TABLE 3A- continued 2008 Per Capita Tax Revenues

Municipality			S	s which levy a sales, severance Sales Tax Other Taxes			Total Taxes	Population	Per Capita		Revenue	
, ,	(Inc. (Dil & Gas)					ĺ	Reported	-	R	Revenue	City & Boro
Saxman*	\$		\$	101,170	\$		\$	101,170	438	\$	231	\$1,48
Galena	\$	-	\$	140,783	\$	-	\$	140,783	609	\$	231	_
St. Mary's	\$	-	\$	105,484	\$	2,651	\$	108,135	521	\$	208	
Hooper Bay	\$	-	\$	233,507	\$	-	\$	233,507	1,150	\$	203	
Togiak	\$	-	\$	90,430	\$	62,767	\$	153,197	787	\$	195	
Selawik	\$	-	\$	156,849	\$	-	\$	156,849	828	\$	189	
Emmonak			\$	146,648	\$	-	\$	146,648	777	\$	189	
Quinhagak	\$	-	\$	103,683	\$	-	\$	103,683	643	\$	161	
Buckland	\$	-	\$	71,469	\$	-	\$	71,469	461	\$	155	
Point Hope	\$	-	\$	104,421	\$	-	\$	104,421	704	\$	148	
Mountain Village	\$	-	\$	114,449	\$	-	\$	114,449	784	\$	146	
Elim	\$	-	\$	44,512	\$	-	\$	44,512	309	\$	144	
Shungnak	\$	-	\$	38,362	\$	-	\$	38,362	269	\$	143	
Marshall	\$	-	\$	54,006	\$	-	\$	54,006	388	\$	139	
Tenakee Springs	\$	-	\$	13,581	\$	519	\$	14,100	102	\$	138	
Kwethluk	\$	-	\$	96,835	\$	-	\$	96,835	721	\$	134	
Deering	\$	-	\$	17,506	\$	-	\$	17,506	133	\$	132	
Kotlik	\$	-	\$	78,313	\$	-	\$	78,313	599	\$	131	
Napakiak	\$	-	\$	46,962	\$	-	\$	46,962	378	\$	124	
Pilot Station	\$	-	\$	67,701	\$	-	\$	67,701	580	\$	117	
Kachemak*	\$	54,733	\$		\$	-	\$	54,733	467	\$	117	162
Nuigsut	\$	-	\$	-	\$	45,872	\$	45,872	403	\$	114	
Nunapitchuk	\$	-	\$	59,582	\$	· -	\$	59,582	545	\$	109	
Gambell	\$	-	\$	70,357	\$	-	\$	70,357	662	\$	106	
Aniak	\$	-	\$	52,719	\$	-	\$	52,719	506	\$	104	
Stebbins	\$	-	\$	59,358	\$	-	\$	59,358	598	\$	99	
Eek	\$	-	\$	27,500	\$	-	\$	27,500	284	\$	97	
Tanana	\$	-	\$	23,953	\$	_	\$	23,953	257	\$	93	
Alakanuk	\$	-	\$	57,463	\$	_	\$	57,463	680	\$	85	
Hydaburg	\$	-	\$	29,250	\$	_	\$	29,250	353	\$	83	
Anderson	\$	- -	\$	-	\$	19,466	\$	19,466	234	\$	83	
Chefornak	\$	_	\$	36,492	\$	-	\$	36,492	449	\$	81	
White Mountain	\$	_	\$	16,733	\$	_	\$	16,733	215	\$	78	
Koyuk	\$	_	\$	25,776	\$	_	\$	25,776	347	\$	74	
•	\$	_	\$	23,770	\$			23,770		\$	73	
Brevig Mission Old Harbor	\$		\$	11,923		1,136	\$	13,059	328 187	\$	73 70	
Sheldon Point (Nunam Iqua)	\$	-	\$	10,474	\$ \$	1,130	\$	10,474	152	\$	69	
Manokotak	\$	-	\$	27,952	\$	-	\$	27,952	431	\$	65	
McGrath	\$	-	\$	21,932	\$	20.107	\$	20,107	315	\$	64	
Diomede		-	\$	- 9,015	\$	20,107	\$	9,015	144		63	
Toksook Bay	\$ \$	- 	\$	37,013		- 	\$	37,013	609	\$ \$	61	
Savoonga	\$	-	\$	43,675		•	\$	43,675	712		61	
Savoonga Kivalina		-	\$	24,088		-			398	\$		
	\$	-				-	\$	24,088		\$	61	Ф4 О4
Ouzinkie*	\$	-	\$	8,577	\$	-	\$	8,577	155	\$	55	\$1,010
Teller	\$	-	\$	13,581	\$		\$	13,581	256	\$	53	
Scammon Bay	\$	-	\$	24,208	\$	-	\$	24,208	517	\$	47	
Bettles	\$	-	\$	-	\$	1,017	\$	1,017	28	\$	36	^
Port Lions*	\$	-	\$		\$	6,049	\$	6,049	179	\$	34	\$95
Nightmute	\$	-	\$	6,432	\$	-	\$	6,432	244	\$	26	
Nondalton	\$		\$	500	\$	-	\$	500	196	\$	3	
		Averag	e sta	atewide pe	r car	ita revenue	(F)	cludes North	Slope)	\$	1,570	


^{*} indicates that city is located within a borough that also levies taxes. The revenue numbers listed only represent the revenues collected by the borough <u>or</u> the city.

^{**}This column reflects a per capita revenue encompassing both city & borough taxes

(This page intentionally left blank)



Part 3



Property Taxation

(This page intentionally left blank)

STATEWIDE VALUATION

as of

JANUARY 1, 2008

Shown below are the statewide total full and true values for taxable property in Alaska. Full values are not shown for the unorganized borough ("outside taxing jurisdictions") because that area of Alaska has never been valued and will not be valued except as jurisdictions are formed and choose to levy property taxes after formation or meet certain criteria whereby the full and true value will be determined by the Office of the State Assessor for the purpose of calculating state revenue sharing and the local share of educational funding.

Shown below are statewide average per capita full and true values both including and excluding values for oil and gas production property. Development of the average per capita full and true value is required under AS 29.45.090.

Area	Local Taxable Full Taxable (AS 29.45)	State Taxable Full Value (Oil and Gas) (AS 43.56)	Full Value Determination (AS 14.17)	
Taxing Jurisdictions	\$72,267,257,700	\$15,290,415,182	\$87,557,672,882	
Outside Taxing Jurisdictions	\$0	\$2,633,973,100	\$2,633,973,100	
(AS 43.56 property) Statewide Total	\$72,267,257,700	\$17,924,388,282	\$90,191,645,982	

AVERAGE PER CAPITA FULL AND TRUE VALUE: JANUARY 1, 2008

(<u>including</u> state oil and gas).....\$ 133,225*

(<u>excluding</u> state oil and gas).....\$ 106,748*

^{*}average per capita values are based upon a statewide population of 676,987

TABLE 4

TYPE OF PROPERTY TAX EXEMPTIONS AUTHORIZED

BOROUGHS/UNIFIED MUNICIPALITIES	Residential	Business Machinery Equipment	Motor Vehicles	Boats & Vessels	Business Inventory	Aircraft
ANCHORAGE	OP EX (10%)	FV	ST COL	\mathbf{EX}^7	FV^9	EX^1
BRISTOL BAY	OP EX	FV	ST COL	FV	FV	FV/FF
FAIRBANKS NORTH STAR	OP EX (20%)	EX	EX	EX	EX	EX
HAINES	FV	FV	FV^2	FF	EX	FV
JUNEAU	FV	FV	ST COL ¹⁰	EX	EX	FV^5
KENAI PENINSULA	OP EX	FV^4	ST COL	FF	EX	FF
KETCHIKAN GATEWAY	FV	FV	ST COL	FF	EX	FV
KODIAK ISLAND	FV	FV	ST COL	FF ¹¹	EX	FV
MATANUSKA-SUSITNA	FV	EX	ST COL	EX	EX^3	EX^1
NORTH SLOPE	OP EX	FV	FV	FV	FV	FV
SITKA	FV	FV	ST COL	FF	EX	FV
YAKUTAT	FV	EX	EX	EX	EX	EX

CITIES

CORDOVA	FV	EX	ST COL	EX	EX	EX
CRAIG	FV	EX	EX	EX	EX	EX
DILLINGHAM	FV	FV	ST COL	FV	FV	FV
EAGLE	FV	EX	EX	EX	EX	EX
NENANA	FV	FV	ST COL	FV^2	FV	FV
NOME	FV	FV	ST COL	FV	FV^8	EX
PELICAN	FV	FV	EX	FF	FV	EX
PETERSBURG	FV	EX	ST COL	EX	EX	EX
SKAGWAY	FV	EX	EX	EX	EX	EX
UNALASKA	FV	FV	ST COL	EX	FV	FV
VALDEZ	OP EX (30%)	EX	EX	EX^6	EX	EX
WHITTIER	FV	FV	ST COL	FV	EX	EX
WRANGELL	FV	EX	EX	EX	EX	EX

EX **Exempt Property**

Full and True Value Assessment FV

Optional, flat fee collected in lieu of property tax (AS 29.45.050(b)(1) FF

Commercial FV / Private FF FV/FF

OP EX (%) Optional, residential exemption up to \$20,000 allowed (AS 29.45.050(a). (%) indicates partial exemption percentage used, if any. For example, 10% of value up to the maximum of \$20,000.

ST COL State collected, annual motor vehicle tax (AS 28.10.431)

Aircraft are exempt from taxes (except for scheduled carriers.) Exempted aircraft pay a flat tax of \$75-\$125

²Commercial at full value, private exempt

³ The first \$250,000 of inventory is exempt

⁴The first \$100,000 of personal property is exempt

⁵ Commercial jet passenger service full value, other commercial flights flat rate, personal exempt

⁶Vessels over 95' are taxable at FV

⁷Scheduled Commercial Vessels pay a flat fee

⁸Inventory held for resale is exempt

Optional Exemption (Up to \$20,000) on personal property, Commercial Full Value, Private MVRT

¹¹ Over 5 net tons, \$1 per foot, \$30 minimum. All others exempt.

TABLE 5 HISTORICAL SUMMARY OF MUNICIPAL PROPERTY TAX RATES (2006-2008)

Mill levies are listed for the cities located within the municipality. The mill rates will not be listed for all service areas, however, a range of mill rates is presented for each municipality. For a specific service area mill rate, contact the local municipal assessment office. An assessment jurisdiction mailing list can be found at the end of this publication.

/Iunicipali	ity	2006	2007 MILL RATES	2008
	ALITY OF ANCHORAGE ome Rule)			
	General Government	0.46	0.23	0.37
	Education	7.13	6.79	6.94
	Fire	1.76	1.73	1.77
	Roads/Drainage	2.80	2.59	2.60
	Police Parks & Recreation	2.57 0.56	2.60 0.60	2.56 0.65
	Fairs & Recreation	0.36	0.00	0.03
	TOTAL	15.28	14.54	14.89
	Smallest mill rate reported	7.31		
	Largest mill rate reported	15.04		
	Total number of service areas report	ed 41		
or new jud	ap set at previous years revenue plus dgments and special appropriations BAY BOROUGH ass)			
or new jud	dgments and special appropriations BAY BOROUGH			
or new jud	BAY BOROUGH ass) General Government	on an emergency bas 8.63*	sis. CPI = Consumer 1	Price Index 9.00*
or new jud	BAY BOROUGH ass) General Government Education	8.63* 4.37	9.00* 4.00	9.00* 4.00
BRISTOL (Second Cl	BAY BOROUGH ass) General Government Education TOTAL Mill rate is areawide. *No further br No tax cap KS NORTH STAR BOROUGH ass) irbanks (Home Rule) School & Library Bonds General Government (Boro) General Government (City)	8.63* 4.37 13.00 reakdown. 0.9090 5.0850 6.7000	9.00* 4.00 13.00 0.8070 4.7670 6.5940	9.00* 4.00 13.00 0.6890 4.1660 5.9910
BRISTOL Second Cl	BAY BOROUGH ass) General Government Education TOTAL Mill rate is areawide. *No further br No tax cap KS NORTH STAR BOROUGH ass) arbanks (Home Rule) School & Library Bonds General Government (Boro) General Government (City) Education	8.63* 4.37 13.00 reakdown. 0.9090 5.0850 6.7000 6.9290	9.00* 4.00 13.00 0.8070 4.7670 6.5940 6.6350	9.00* 4.00 13.00 0.6890 4.1660 5.9910 6.4320
FAIRBAN (Second Cl	BAY BOROUGH ass) General Government Education TOTAL Mill rate is areawide. *No further br No tax cap KS NORTH STAR BOROUGH ass) rbanks (Home Rule) School & Library Bonds General Government (Boro) General Government (City) Education TOTAL	8.63* 4.37 13.00 reakdown. 0.9090 5.0850 6.7000 6.9290 19.6230	9.00* 4.00 13.00 0.8070 4.7670 6.5940	9.00* 4.00 13.00 0.6890 4.1660 5.9910
FAIRBAN Second Cl	BAY BOROUGH ass) General Government Education TOTAL Mill rate is areawide. *No further br No tax cap KS NORTH STAR BOROUGH ass) arbanks (Home Rule) School & Library Bonds General Government (Boro) General Government (City) Education	8.63* 4.37 13.00 reakdown. 0.9090 5.0850 6.7000 6.9290	9.00* 4.00 13.00 0.8070 4.7670 6.5940 6.6350	9.00* 4.00 13.00 0.6890 4.1660 5.9910 6.4320 17.2780

TABLE 5 Continued

Municipality	2006	2007 MILL RATES	2008	
HAINES BOROUGH				
Home Rule Borough				
General Government	6.23	5.43	4.55***	
Education	5.85	1.85**	5.63	
Fire District	1.05	4.98**	1.08	
TOTAL	13.13*	12.26	11.26	
Smallest mill rate reported	8.15			
Largest mill rate reported	11.71			
Total number of service areas reported	10			
Borough Tax Cap HBC 3.7.010 (D) The Borough may no *In 2006 there was no breakdown for *Education Rate includes Library, F *** Gen. Govt. rate includes Debt Ser	education or fire i ire Rate includes '	n the borough	of one percent of asses	sed value
CITY AND BOROUGH OF JUNEAU				
(Unified Home Rule)				
Education/administration	5.92	6.97	6.22	
Fire	0.29	0.22	0.34	
Roaded w/fire&police	3.05*	2.07*	2.60*	
Bond Debt	0.91	1.11	1.21	
TOTAL	10.17	10.37	10.37	
Smallest mill rate reported	7.43			
Largest mill rate reported	10.37			
Total number of service areas reported		* Roaded ar	ea only	
Tax Cap set at 12 mills plus new Bor	nd Debt			
KENAI PENINSULA BOROUGH				
(Second Class)				
City of Kenai (Home Rule)	4.50	4.50	4.50	
General Government	4.50	4.50	4.50	
Borough	6.50	5.50	4.50	
Hospital	1.00 0.10	1.00 0.00	0.90 0.00	
Kenai Peninsula College TOTAL	12.10	11.00	9.90	
IVIIII	12.10	11.00)•JU	
Smallest mill rate reported	5.90	City of Seldovia	9.10	
Largest mill rate reported		City of Homer	11.30	
Total number of service areas reported		City of Seward	8.12	
		City of Soldotna	9.50	
		City of Kachemak	7.80	
.		Borough Levy	4.50	
Borough tax cap set at 8 mills				

TABLE 5 continued

Public works levy Public	Municipality	2006	2007 MILL RATES	2008
City of Ketchikan (Home Rule) General Government 0.57 6.10 6.10 Education 6.93 6.80 6.80 Police 1.43 0.00 0.00 Fire 1.07 0.00 0.00 Public Works 3.90 0.00 0.00 TOTAL 13.90 12.90 12.90 Smallest mill rate reported 6.80 Largest mill rate reported 12.90 Borough Levy 6.80 Total number of service areas reported 18 City of Saxman 6.80 (no city levy & no borough public works levy) Borough Tax Cap set at 8 mills KODIAK ISLAND BOROUGH (Second Class) City of Kodiak (Home Rule) General Government 2.90 2.90 2.90* Borough/Education 10.50 9.60 9.60 TOTAL 13.40 12.50 12.50 Smallest mill rate reported 14.50 Total number of service areas reported 14.50 Total number of service areas reported 14.50 Total number of service areas reported 15 Borough Levy 10.50 # 0.90 to Borough, 2.00 to City of Kodiak No borough tax cap MATANUSKA-SUSITNA BOROUGH (Second Class) City of Wasilla (First Class) City of Wasilla (First Class) City of Wasilla (First Class) City of Wasilla (First Class) City of Wasilla (First Class) City of Wasilla (First Class) City of Wasilla (First Class) City of Wasilla (First Class) City of Wasilla (First Class) City of Wasilla (First Class) City of Wasilla (First Class) City of Wasilla (First Class) City of Wasilla (First Class) City of Wasilla (First Class) City of Houston 1.42 1.46 1.56 TOTAL 11.415 11.10 11.886 City of Houston 12.326 Cit				
General Government	` '			
Education		0.57	6.10	6 10
Police 1.43 0.00 0.00 0.00 Fire 1.07 0.00				
Fire				
TOTAL 13.90 12.90 12.90 12.90				
Smallest mill rate reported 12.90 Borough Levy 6.80 (no city levy & no borough Borough Tax Cap set at 8 mills	Public Works	3.90	0.00	0.00
Largest mill rate reported 12.90 Borough Levy 6.80 (no city levy & no borough public works levy)	TOTAL	13.90	12.90	12.90
Largest mill rate reported 12.90 Borough Levy 6.80 (no city levy & no borough public works levy)	Smallest mill rate reported	6.80		
Public works levy Public			Borough Levy	6.80
RODIAK ISLAND BOROUGH (Second Class) City of Kodiak (Home Rule)	Total number of service areas reported	18	City of Saxman	• • •
City of Kodiak (Home Rule) General Government 2.90 2.90 2.90* Borough/Education 10.50 9.60 9.60 TOTAL 13.40 12.50 12.50 Smallest mill rate reported 14.50 Largest mill rate reported 14.50 Total number of service areas reported 15 Borough Levy 10.50 * 0.90 to Borough, 2.00 to City of Kodiak No borough tax cap	Borough Tax Cap set at 8 mills			public works levy)
City of Kodiak (Home Rule) City of Kodiak (Home Rule) Ceneral Government 2.90 2.90 2.90* Borough/Education 10.50 9.60 9.60 9.60	e 1			
City of Kodiak (Home Rule) General Government 2.90 2.90 2.90 2.90 2.90 8 Borough/Education 10.50 9.60 9.60 9.60 12.50 12				
Comparison				
Borough/Education 10.50 9.60 9.60 TOTAL 13.40 12.50 12.50 Smallest mill rate reported 10.50 Largest mill rate reported 14.50 Total number of service areas reported 15 Borough Levy 10.50 * 0.90 to Borough, 2.00 to City of Kodiak No borough tax cap		2 90	2 90	2 90*
TOTAL 13.40 12.50 12.50				
Largest mill rate reported 14.50 Total number of service areas reported 15 Borough Levy 10.50 * 0.90 to Borough, 2.00 to City of Kodiak No borough tax cap				
Largest mill rate reported 14.50 Total number of service areas reported 15 Borough Levy 10.50 * 0.90 to Borough, 2.00 to City of Kodiak No borough tax cap	Smallast mill rate reported	10.50		
# 0.90 to Borough, 2.00 to City of Kodiak No borough tax cap MATANUSKA-SUSITNA BOROUGH (Second Class)				
* 0.90 to Borough, 2.00 to City of Kodiak No borough tax cap MATANUSKA-SUSITNA BOROUGH (Second Class) City of Wasilla (First Class) Borough/Education 9.995 9.644 10.326 City 0.00 0.00 0.00 Fire 1.42 1.46 1.56 TOTAL 11.415 11.10 11.886 Smallest mill rate reported 11.729 City of Palmer 13.326 Largest mill rate reported 18.836 City of Houston 12.326 Total number of service areas reported 31 Borough Levy 10.326			Borough Levy	10.50
MATANUSKA-SUSITNA BOROUGH (Second Class) City of Wasilla (First Class) Borough/Education 9.995 9.644 10.326 City 0.00 0.00 0.00 Fire 1.42 1.46 1.56 TOTAL 11.415 11.10 11.886 Smallest mill rate reported 11.729 City of Palmer 13.326 Largest mill rate reported 18.836 City of Houston 12.326 Total number of service areas reported 31 Borough Levy 10.326	_			
(Second Class) City of Wasilla (First Class) Borough/Education 9.995 9.644 10.326 City 0.00 0.00 0.00 Fire 1.42 1.46 1.56 TOTAL 11.415 11.10 11.886 Smallest mill rate reported 11.729 City of Palmer 13.326 Largest mill rate reported 18.836 City of Houston 12.326 Total number of service areas reported 31 Borough Levy 10.326	No borough tax cap			
(Second Class) City of Wasilla (First Class) Borough/Education 9.995 9.644 10.326 City 0.00 0.00 0.00 Fire 1.42 1.46 1.56 TOTAL 11.415 11.10 11.886 Smallest mill rate reported 11.729 City of Palmer 13.326 Largest mill rate reported 18.836 City of Houston 12.326 Total number of service areas reported 31 Borough Levy 10.326	MATANUSKA-SUSITNA BOROUGH			
City of Wasilla (First Class) Borough/Education 9.995 9.644 10.326 City 0.00 0.00 0.00 Fire 1.42 1.46 1.56 TOTAL 11.415 11.10 11.886 Smallest mill rate reported 11.729 City of Palmer City of Houston 13.326 Largest mill rate reported 18.836 City of Houston 12.326 Total number of service areas reported 31 Borough Levy 10.326				
City 0.00 0.00 0.00 Fire 1.42 1.46 1.56 TOTAL 11.415 11.10 11.886 Smallest mill rate reported 11.729 City of Palmer 13.326 Largest mill rate reported 18.836 City of Houston 12.326 Total number of service areas reported 31 Borough Levy 10.326	City of Wasilla (First Class)			
Fire 1.42 1.46 1.56 TOTAL 11.415 11.10 11.886 Smallest mill rate reported 11.729 City of Palmer 13.326 Largest mill rate reported 18.836 City of Houston 12.326 Total number of service areas reported 31 Borough Levy 10.326				
TOTAL 11.415 11.10 11.886 Smallest mill rate reported 11.729 City of Palmer 13.326 Largest mill rate reported 18.836 City of Houston 12.326 Total number of service areas reported 31 Borough Levy 10.326				
Smallest mill rate reported 11.729 City of Palmer 13.326 Largest mill rate reported 18.836 City of Houston 12.326 Total number of service areas reported 31 Borough Levy 10.326				
Largest mill rate reported 18.836 City of Houston 12.326 Total number of service areas reported 31 Borough Levy 10.326	TOTAL	11.415	11.10	11.886
Total number of service areas reported 31 Borough Levy 10.326				
No horough tay can	Total number of service areas reported	31	Borough Levy	10.326
110 NOTOREH MA CRP	No borough tax cap			

TABLE 5 continued

2006

2007

2008

	_			
	<u>N</u>	MILL RATES		
ORTH SLOPE BOROUGH (Home Rule)**				
General Government	8.65*	9.36*	9.86*	
Education	N/B	N/B	N/B	
Debt Service	10.40	9.14	8.64	
TOTAL	19.05	18.50	18.50	
*Mill levy is areawide				
N/B= No breakdown given for school and ge	eneral governmei	nt. 8.09 mills is in	nclusive of both.	
No local tax cap-Use 225% state cap form	ula-(see mill rate	e explanation)		
ITY & BOROUGH OF SITKA (Unified Home Rule)				
General Government	2.00	2.00	2.00	
Education	4.00	4.00	4.00	
TOTAL	6.00	6.00	6.00	
Mill levy is areawide				
Tax cap set at 6 mills				
Tax cup set at 6 mms				_
CITY & BOROUGH OF YAKUTAT (Home Rule)				
General Government / Education	10.00*	10.00*	10.00*	
	10.00	10.00		
TOTAL	10.00	10.00	10.00	
Mill levy is for road accessed property only				
*Property without road access is taxed at 7.0	mills			
1 3				
No tax cap				

^{**} See "Explanation of Millage Rates" on next page.

Municipality

North Slope Borough

EXPLANATION OF MILLAGE RATES:

AS 29.45.090(a) restricts the mill rate for the municipal operating budget to a maximum of 3% or 30 mills, there is no limit on taxes to pay bonds.

The 30 mill limit on operating revenues is levied against an assessed value not to exceed that produced by the following formula:

Average Per Capita Full Value X 225% X municipal population, for FY 09:

\$125,741 X 2.25 X 15,551* = \$4,399,646,155 (<u>assessed value</u> limit for operating budget)

\$4,399,646,155 X 30 mills = \$131,989,385 (FY **09** statutory <u>tax</u> limit for operating budget)

Actual FY 09 projected operating budget: \$131,989,385

\$131,989,385

4,399,646,155 = 30.00 mills (operating budget rate at the 30 mill tax limit)

DEVELOPMENT OF ACTUAL OVERALL RATE

(Based on full oil and gas values)

FY 09 projected budget for debt service (payment of bonds): \$115,700,000

Estimated Actual Assessed Value: \$13,388,474,511**

\$115,700,000 \$13,388,474,511** = 8.64 mills (levy to satisfy **debt service**)

\$131,989,385 \$13,388,474,511** = 9.86 mills (levy to satisfy **operating budget**)

Mill rates = 8.64 + 9.86 = 18.50 mills (actual overall rate)

Mill Rate Calculation Based on the Reduced Values Derived from 225% Formula

Debt service— \$115,700,000 26.30 mills \$4,399,646,155

Operating Budget— \$131,989,385 30.00 mills \$4,399,646,155

Total Mills based upon 225% formula values-- **56.30 mills**

^{*} The population used here is different from the population used in other areas of this publication due to the fact that the North Slope Borough is allowed to use a larger portion of the workforce in Prudhoe Bay to count in the tax cap formula. The revenue sharing calculation uses a smaller population count.

^{**} The Estimated Actual Assessed Value used here is different from the actual assessed value used in other areas of this publication as this estimate was developed prior to certification of Oil & Gas values for 2008. The estimate used here was provided by North Slope Borough and utilized in developing their current tax rates.

TABLE 5 continued

Municipality	2006	2007 MILL RATES	2008	
CITY OF CORDOVA (Home Rule) General Government/Education	13.35	13.35	13.00	
TOTAL	13.35	13.35	13.00	
Total number of service areas reported No tax cap	2			
CITY OF CRAIG (First Class) General Government	6.00	6.00	6.00	
TOTAL	6.00	6.00	6.00	
Mill rate is areawide No tax cap				
CITY OF DILLINGHAM (First Class)	10.00	12.00	12.00	
General Government TOTAL	13.00 13.00	13.00 13.00	13.00 13.00	
Mill rate is areawide No tax cap				
CITY OF EAGLE (Second Class) General Government	0.00	0.00	0.00	
TOTAL	0.00	0.00	0.00	
Mill rate is areawide. Note: There has been	n no property tax le	evied since 1998.		
CITY OF NENANA (First Class) General Government	12.00	12.00	12.00	
TOTAL	12.00	12.00	12.00	
Mill rate is areawide Tax cap 2% value (20 mills)				
CITY OF NOME (First Class)				
General Government	3.60	2.25	1.47	
Education TOTAL	7.40 11.00	8.75 11.00	8.53 10.00	
Mill rate is areawide No tax cap				

TABLE 5 continued

Municipality	2006	2007 MILL RATES	2008	
CITY OF PELICAN (First Class)				
General Government	6.00	6.00	6.00	
TOTAL	6.00	6.00	6.00	
Mill rate is areawide				
No tax cap				
CITY OF PETERSBURG (Home Rule)				
General Government	11.21	11.02	10.31	
TOTAL	11.21	11.02	10.31	
Tax cap set at 1% (10 mills) for School &	Gen. Governme	nt. Does not app	oly to Bonds.	
CITY OF SKAGWAY (First Class)				
General Government	8.48	8.00	8.00	
TOTAL	8.48	8.00	8.00	
Smallest mill rate reported	1.44			
Largest mill rate reported	8.00			
Total number of service areas reported	5			
No tax cap				
CITY OF UNALASKA (First Class)				
General Government	11.78	11.78	10.50	
TOTAL	11.78	11.78	10.50	
Mill rate is areawide				
No tax cap				
CITY OF VALDEZ (Home Rule)**				
General Government	14.90	14.37	15.9	
Education	5.10	5.63	4.10	
TOTAL	20.00	20.00	20.00	
Tax cap set at 20 mills – cap does not app	ly to bonds			
CITY OF WHITTIER (Second Class)				
General Government	5.00	5.00	5.00	
TOTAL	5.00	5.00	5.00	
Mill rate is areawide				
No tax cap				
CITY OF WRANGELL (Home Rule)				
General Government	9.54	10.95	10.95	
Education	2.46	1.80	1.80	
TOTAL	12.00	12.75	12.75	
No tax cap				
**Con "Evaluation of Millago Dates" on part page				

^{**}See "Explanation of Millage Rates" on next page

City of Valdez

EXPLANATION OF MILLAGE RATES

AS 29.45.090(a) restricts the mill rate for the municipal operating budget to a maximum of 3% or 30 mills, there is no limit on taxes to pay bonds.

The 30 mill limit on operating revenues is levied against an assessed value not to exceed that produced by the following formula:

Average Per Capita Full Value X 225% X municipal population; for **FY09**:

\$125,741 X 2.25 X 4,353 = \$1,231,538,789 (<u>assessed value</u> limit for operating budget)

\$1,231,538,789 X 30 mills = \$36,946,164 (FY **09** statutory tax limit for operating budget)

FY 09 operating budget: \$36,946,164 (property tax portion)

\$ 36,946,164

\$ 1,231,538,789 = 30.00 mills (effective operating rate)

DEVELOPMENT OF ACTUAL OVERALL RATE:

FY 09 budget for debt service (payment of bonds): \$3,513,673

Actual assessed value: \$2,022,981,850

\$ 3,513,673

\$2,022,981,850 = 1.74 mills (levy to satisfy debt service)

\$ 36,946,164

\$2,022,981,850 = 18.26 mills (levy to satisfy operating budget)

1.74 + 18.26 = 20.00 mills (actual overall rate for operating & debt

service only)

The mill rate calculated here may be somewhat different than the one shown on page 27 due to the differences in actual assessed values at the time of this calculation and the city calculation.

ASSESSMENT STATISTICS

AND RATIO STUDIES

Local assessors have a legal, professional and ethical responsibility to uniformly value all property within their jurisdiction. They must also make sure all values on the assessment roll represent "full and true value" in accordance with AS 29.45.110.

Assessment ratio studies measure the level and uniformity of assessments and can be further used to analyze assessed values in and among jurisdictions. The ratios can be used in tests to see if unequal taxation exists and how, and if, assessments need to be adjusted. There are two types of ratio studies: sales ratio studies and appraisal ratio studies. The sales ratio study is commonly used in Alaska and is the method discussed here.

A sales ratio is simply the correlation of the assessed value of recently sold properties to their respective sales prices. This correlation is expressed as a ratio. In order for the ratios to be meaningful, all sales need to be verified and the time frame for accepting sales should be predetermined. To obtain the ratio, a simple mathematical equation is used where the numerator is the assessed value and the denominator is the sales price:

<u>ASSESSED VALUE</u> = RATIO SALES PRICE

For example, if a residence assessed at \$90,000 sells for \$100,000, the correlation or ratio of assessed value to the sales price is 90%.

 $\frac{\$90,000}{\$100,000} = 90\%$

If this ratio were typical of all assessed values in the jurisdiction, the assessor would need to adjust all the assessments upwards to reflect the "full and true value". Full and true value is considered to be 100% of market value.

Preparation of a Sales Ratio Study

1. Assemble Sales Data

- a. Collect sales data from all sources such as recorders' offices, Realtors, developers and bankers.
- b. Verify sales data by contacting the seller, buyer, Realtor or banker. Verification by two of the contacts is preferred.

2. Select Samples

- a. Check disbursement of sales to insure uniform coverage of total areas and try to avoid collecting too much information from any one single area to the exclusion of other areas.
- b. Restrict selections to individual classes of property, i.e., residential, commercial, industrial, vacant, and farm land.

3. Compile Usable Data

- a. Correlate usable sales information into a usable listing by class.
- b. Divide current assessed values by sales price to obtain individual ratios.
- c. Array ratios so outliers can be pin-pointed. Typically, outliers fall into two categories, explained and unexplained. An example of an explained outlier is a sale that occurs of a improved piece of property but the assessed value may represent only the vacant land due to construction occurring after the assessment was made, causing the ratio to be low. An example of an unexplained ratio is one that may have included property other than the real property being analyzed.

4. Compute Statistical Data

a. Computation of the mean, median and weighted mean ratios describe the general levels of assessment. The weighted mean is computed by dividing the sum of all assessed values by the sum of all sales prices. This ratio is used by the Office of the State Assessor for calculating the full and true value due to the weighting of each sample by its total dollar amount, thus giving the same weighting to each dollar of the transaction regardless of the sale price.

Uses of Ratio Studies

Sales ratio studies are commonly used in state equalization and/or full value determinations. Typically, the weighted mean ratio is used to determine the full value, for the reason stated previously. The local assessor can use the studies to determine the level of assessments and internal equity or to show areas which may need further analysis.

EXAMPLE OF SALES RATIOS

Assessed Value	Sales Price	Ratio	
\$100,000	\$106,000	94.34%	
\$106,000	\$100,000	106.00%	
\$107,000	\$109,000	98.17%	
\$125,000	\$132,000	94.70%	
\$130,000	\$127,000	102.36%	
\$122,500	\$122,500	100.00%	
\$140,000	\$141,000	99.29%	Median (Middle) Ratio
\$830,500	\$837,500	99.16%	Weighted Mean Ratio
		99.27%	Mean (Average) Ratio

Limitations of Use

Assessment ratio studies show the relation between market values and assessed values, and assessed values within and among areas. These studies may show inequities, if they exist; however, they do not correct inequities among individual properties. Once the determination is made that inequities exist, the assessor will take the necessary action to make the corrections, based upon the findings of the ratio study.

A sales ratio study is only as accurate as the information used. Care in selecting, screening, and verifying information is essential and should be of primary importance to the assessor. Without verified sales data, any interpretation of sales ratio studies will be of little use.

A study should not be overloaded with specific types of properties. Segregating by class (commercial, residential, industrial) and type (vacant, improved, water front) will allow for proper analysis of each class and type of property.

ASSESSMENT RATIO STUDIES (cont.)

Price Related Differential

Property assessments sometimes result in unequal tax burdens between high and low valued properties within the same property groupings. If higher valued properties are assessed at higher levels than lower valued properties, they are considered *progressive*. Conversely, if lower valued properties are overassessed in relation to higher valued properties the assessments are considered to be *regressive*.

The <u>Price</u> <u>Related</u> <u>Differential</u> (<u>PRD</u>) is a statistic for measuring regressivity or progressivity. It is calculated by dividing the mean ratio by the weighted mean ratio. If the PRD is over 1.00, it suggests that higher valued properties are under assessed. On the other hand, a PRD under 1.00 suggests that higher valued properties are over assessed, when compared to lower valued properties. In accordance with the I.A.A.O.* Standard on Ratio Studies (1990), an acceptable PRD should be between 0.98 and 1.03.

Appraisal Level

The overall level of appraisal, not necessarily assessments, should be within 10 percent of the legal level, that is, between 0.90 and 1.10. The reason for consideration of the appraisal level instead of the assessment level is that the granting of property tax exemptions is a political decision, not an appraisal decision and does not affect the appraisal quality.

Appraisal Uniformity

The most commonly used measure of uniformity is the Coefficient of Dispersion (COD). The COD is based on the average absolute deviation from the median, expressed as a percentage. The COD is calculated by dividing the average absolute deviation by the median ratio and multiplying by 100 to convert the ratio to a percentage. The COD is a relative measure of dispersion which means that direct comparisons can be made between property groupings. With it, the assessor can measure the amount of dispersion around the typical level of assessment among different property groups.

- ♦ Single family residences; CODs should be 15.0 or less*
- ♦ Income producing properties; CODs should be 20.0 or less*
- ♦ Vacant land and other properties; CODs should be 20.0 or less*

^{*} from the International Association of Assessing Officers (I.A.A.O.) Standard on Ratio Studies (1990) recommendations in which *current* market value is the legal basis of assessment.

TABLE 6 SUMMARY OF ASSESSED VALUES FOR MUNICIPALITIES LEVYING A PROPERTY TAX

As of January 1, 2008

Boroughs/Unified Municipalities	Locally Assessed Real Property	Locally Assessed Personal Property	State Assessed	Total Assessed	Reported A/V Ratio	Reported COD
Anchorage (Municipality of)	\$28,173,397,139	\$2,407,424,007	\$92,309,400	\$30,673,130,546	94.1%	5.3%
Bristol Bay Borough	\$101,134,401	\$77,178,816	\$0	\$178,313,217	79.0%	5.7%
Fairbanks North Star Borough	\$6,366,732,502	\$0	\$508,804,970	\$6,875,537,472	92.2%	8.6%
Fairbanks (City of)	\$2,044,318,499	\$0	\$0	\$2,044,318,499	92.0%	N/R
North Pole	\$300,482,936	\$0	\$0	\$300,482,936	90.7%	N/R
Outside Cities	\$4,021,931,067	\$0	\$508,804,970	\$4,530,736,037	92.4%	N/R
Haines Borough	\$237,692,054	\$18,522,298	\$0	\$256,214,352	80.8%	25.9%
Juneau (City & Borough)	\$3,723,739,210	\$263,141,929	\$0	\$3,986,881,139	97.9%	5.7%
Kenai Peninsula Borough	\$5,130,590,529	\$192,147,989	\$635,271,790	\$5,958,010,308	89.2%	8.3%
Homer	\$588,595,562	\$24,988,891	\$0	\$613,584,453	93.4%	9.3%
Kachemak	\$60,634,800	\$0	\$0	\$60,634,800	84.1%	2.6%
Kenai (City of)	\$509,642,000	\$36,102,648	\$20,023,110	\$565,767,758	92.2%	6.7%
Seldovia	\$29,689,200	\$3,742,912	\$0	\$33,432,112	80.6%	9.6%
Seward	\$201,821,500	\$81,943,985	\$8,801,590	\$292,567,075	93.0%	8.9%
Soldotna	\$411,931,417	\$31,653,449	\$0	\$443,584,866	93.2%	6.5%
Outside Cities	\$3,328,276,050	\$13,716,104	\$606,447,090	\$3,948,439,244		
Ketchikan Gateway Borough	\$1,203,326,700	\$68,115,000	\$0	\$1,271,441,700	89.0%	12.1%
Ketchikan (City of)	\$667,893,100	\$50,809,700	\$0	\$718,702,800	N/R	N/R
Saxman	\$12,340,700	\$1,188,300	\$0	\$13,529,000	N/R	N/R
Outside Cities	\$523,092,900	\$16,117,000	\$0	\$539,209,900		
Kodiak Island Borough	\$765,152,958	\$105,617,604	\$0	\$870,770,562	78.7%	12.5%
Akhiok	\$582,900	\$40,858	\$0	\$623,758	N/R	N/R
Kodiak (City of)	\$326,314,738	\$69,367,558	\$0	\$395,682,296	N/R	N/R
Larsen Bay	. , ,	\$2,441,658	\$0	\$6,232,058	N/R	N/R
Old Harbor	\$2,873,600	\$350,043	\$0	\$3,223,643	N/R	N/R
Ouzinkie	\$2,052,800	\$317,662	\$0	\$2,370,462	N/R	N/R
Port Lions	\$5,703,000	\$447,542	\$0	\$6,150,542	N/R	N/R
Outside Cities	\$423,835,520	\$32,652,283	\$0	\$456,487,803		
Matanuska-Susitna Borough	\$7,320,737,295	\$74,102,407	\$7,221,050	\$7,402,060,752	96.8%	9.0%
Houston	\$106,665,698	\$1,654,749	\$0	\$108,320,447	101.2%	9.2%
Palmer	\$383,900,155	\$7,602,127	\$0	\$391,502,282	98.4%	10.3%
Wasilla	\$872,066,745	\$42,055,214	\$0	\$914,121,959	95.2%	8.6%
Outside Cities	\$5,958,104,697	\$22,790,317	\$7,221,050	\$5,988,116,064		

TABLE 6- continued SUMMARY OF ASSESSED VALUES FOR MUNICIPALITIES LEVYING A PROPERTY TAX

As of January 1, 2008

Boroughs/Unified Municipalities	Locally Assessed Real Property	Locally Assessed Personal Property	State Assessed	Total Assessed	Reported A/V Ratio	Reported COD
North Slope Borough	\$124,595,851	\$94,297,590	\$12,712,957,462	\$12,931,850,903	89.0%	3.1%
Anaktuvak Pass	\$1,821,500	\$0	\$0	\$1,821,500	N/R	N/R
Atqasuk	\$2,330,400	\$0	\$0	\$2,330,400	N/R	N/R
City of Barrow	\$90,398,100	\$26,315,130	\$0	\$116,713,230	N/R	N/R
Kaktovik	\$2,400,700	\$397,440	\$0	\$2,798,140	N/R	N/R
Nuigsut	\$2,675,400	\$498,240	\$0	\$3,173,640	N/R	N/R
Point Hope	\$922,851	\$0	\$0	\$922,851	N/R	N/R
Wainwright	\$3,632,500	\$20,540	\$0	\$3,653,040	N/R	N/R
Outside Cities	\$20,414,400	\$67,066,240	\$12,712,957,462	\$12,800,438,102		
Sitka (City & Borough)	\$943,525,700	\$52,542,066	\$0	\$996,067,766	93.7%	9.4%
Skagway (Municipality of)	\$285,999,090	\$0	\$0	\$285,999,090	91.9%	6.6%
Yakutat (City & Borough)	\$40,388,301	\$0	\$0	\$40,388,301	73.0%	11.4%
Total Assessed Value-Boroughs	\$54,417,011,730	\$3,353,089,706	\$13,956,564,672	\$71,726,666,108		
Unorganized Borough			\$2,633,973,100			

The A/V Ratio represents the ratio expressed by dividing the municipal assessed value (A) by the sales price (V). The ratio reported is the Median ratio. This ratio does NOT apply to the state assessed, oil and gas property values. The COD (Coefficient of Dispersion) represents the average dispersion (difference) from the indicated ratios. The ratios and COD's in this table are supplied by the municipal assessment official.

N/R indicates that no statistical data was received.

TABLE 6-continued SUMMARY OF ASSESSED VALUES FOR MUNICIPALITIES LEVYING A PROPERTY TAX

As of January 1, 2008

Cities	Locally Assessed Real Property	Locally Assessed Personal Property	State Assessed	Total Assessed	Reported A/V Ratio	Reported COD
Cordova	\$128,799,578	\$0	\$5,884,890	\$134,684,468	83.5%	4.5%
Craig	\$74,482,400	\$0	\$0	\$74,482,400	94.0%	1.4%
Dillingham	\$112,367,480	\$34,528,235	\$0	\$146,895,715	91.1%	13.2%
Eagle	\$8,957,236	\$0	\$0	\$8,957,236	N/R	N/R
Nenana	\$14,038,192	\$8,463,346	\$0	\$22,501,538	84.0%	7.4%
Nome	\$171,107,109	\$16,391,478	\$0	\$187,498,587	72.2%	20.9%
Pelican	\$9,419,596	\$997,747	\$0	\$10,417,343	NR	NR
Petersburg	\$254,296,525	\$0	\$0	\$254,296,525	88.4%	12.9%
Unalaska	\$275,376,651	\$129,985,050	\$0	\$405,361,701	88.6%	11.4%
Valdez	\$241,460,300	\$454,445,000	\$1,327,086,540	\$2,022,991,840	95.5%	4.1%
Whittier	\$77,345,100	\$28,471,500	\$879,080	\$106,695,680	84.9%	17.1%
Wrangell	\$107,084,013	\$0	\$0	\$107,084,013	83.0%	5.9%
TOTALS	\$1,474,734,180	\$673,282,356	\$1,333,850,510	\$3,481,867,046		
		SUMMARY				
	Locally Assessed Real Property	Locally Assessed Personal Property	State Assessed	Total Assessed		
Cities in the Unorganized Borough	\$1,474,734,180	\$673,282,356	\$1,333,850,510	\$3,481,867,046		
Unorganized Borough	\$0	\$0	\$2,633,973,100	\$2,633,973,100		
Boroughs/Unified Municipalities	\$54,703,010,820	\$3,353,089,706	\$13,956,564,672	\$71,726,666,108		
Totals	\$56,177,745,000	\$4,026,372,062	\$17,924,388,282	\$77,842,506,254		

The A/V Ratio represents the ratio expressed by dividing the municipal assessed value (A) by the sales price (V). The ratio report is the Median ration. This ratio does NOT apply to the state assessed, oil and gas property values. The COD (Coefficient of Dispersion) represents the average dispersion (difference) from the indicated ratio. The ratios and COD's in this table are supplied by the municipal assessment official.

N/R indicates that no statistical data was received.

TABLE 6A

Breakdown of Property Values by Use

Values Reflected are Actual Assessed (in millions)*
As of January 1, 2008

	Re	esidential	,	Vacant	F	arm	Co	mmercial	In	dustrial		Apts	С	ondos	N	/lbl Hms		Misc		Total
Boroughs				Land								•			Mb	ol.Hm.Pks				
Anchorage	\$	16,974.8	\$	1,147.6	\$	-	\$	4,753.6	\$	1,800.2	\$	925.0	\$2	2,198.7	\$	204.2	\$	169.3	\$	28,173.4
Bristol Bay Borough	\$	31.4	\$	9.1	\$	-	\$	29.0	\$	29.4	\$	_	\$	_	\$	_	\$	2.3	\$	101.1
Fairbanks North Star Borough	\$	3,735.0	\$	377.7		13.1	\$	1,033.9	\$	812.8	\$	323.1	\$	-	\$	39.7	\$	31.5	\$	6,366.7
Fairbanks (city)	\$	742.3	\$	92.9	\$	0.5	\$	741.8	\$	256.1	\$	205.0	\$	-	\$	0.8	\$	5.0	\$	2,044.3
North Pole		90.6	\$	8.4	\$	0.1	\$	30.1	\$	160.5	\$	10.2	\$	-	\$	0.5	\$	0.1	\$	300.5
Haines Borough	\$	144.4	\$	46.9	\$	-	\$	30.8	\$	12.0	\$	2.5	\$	-	\$	0.4	\$	0.7	\$	237.7
City & Borough of Juneau	\$	2,238.6	\$	209.7	\$	0.9	\$	800.9	\$	48.8	\$	69.9	\$	161.1	\$	44.4	\$	149.4	\$	3,723.7
Kenai Peninsula Borough	\$	2,978.3	\$	647.1	\$	3.7	\$	809.6	\$	271.4	\$	45.0	\$	39.3	\$	96.2	\$	240.1	\$	5,130.6
Homer	\$	319.6	\$	82.6	\$	-	\$	135.8	\$	-	\$	7.9	\$	22.2	\$	8.9	\$	11.5	\$	588.6
Kachemak	\$	47.5	\$	6.3	\$	0.4	\$	3.1	\$	0.7	\$	-	\$	-	\$	0.9	\$	1.6	\$	60.6
Kenai (city)	\$	294.4	\$	49.7	\$	0.2	\$	139.7	\$	0.7	\$	12.8	\$	2.3	\$	4.3	\$	5.5	\$	509.6
Seldovia	\$	17.3	\$	4.4	\$	-	\$	6.1	\$	-	\$	-	\$	-	\$	0.3	\$	1.6	\$	29.7
Seward	\$	97.1	\$	14.5	\$	-	\$	71.3	\$	3.6	\$	10.4	\$	3.1	\$	-	\$	1.8	\$	201.8
Soldotna		206.8	\$	36.6	\$	-	\$	142.0	\$	-	\$	12.0	\$	7.0	\$	4.1	\$	3.5	\$	411.9
Ketchikan Gateway Borough	\$	720.8	\$	92.0	\$	-	\$	237.0	\$	81.1	\$	18.5	\$	38.5	\$	6.6	\$	8.9	\$	1,203.3
Ketchikan (city)	- +	312.5	\$	32.6	\$	-	\$	219.5	\$	53.3	\$	18.3	\$	38.5	\$	3.7	\$	-	\$	678.3
Saxman		7.6	\$	2.9	\$	_	\$	0.3	\$	2.7	\$	-	\$	-	\$	-	\$	_	\$	13.5
Kodiak Island Borough	\$	453.2	\$	59.4	\$	2.7	\$	98.4	\$	75.5	\$	26.6	\$	1.8	\$	22.2	\$	25.4	\$	765.2
Kodiak (city)	\$	158.4	\$	10.4	\$		\$	83.5	\$	54.1	\$	14.7	\$	1.8	\$	1.6	\$	1.9	\$	326.3
Matanuska-Susitna Borough	\$	5,162.5	\$	2,158.2	_	NR	Ψ	NR	Ψ	NR	Ψ	NR	Ψ	NR	Ψ	NR	Ψ	NR	\$	7,320.7
Houston	-	41.0	\$	65.6		NR		NR		NR		NR		NR		NR		NR	\$	106.7
Palmer	_	290.5	\$	93.4		NR		NR		NR		NR		NR		NR		NR	\$	383.9
Wasilla		629.2	\$	242.8		NR		NR		NR		NR		NR		NR		NR	\$	872.1
North Slope Borough	Ψ	NR	Ψ	NR		NR		NR		NR		NR		NR		NR		NR	\$	124.6
City & Borough of Sitka	\$	710.9	\$	49.6	\$	-	\$	97.1	\$	51.0	\$	16.8	\$	5.9	\$	9.5	\$	2.8	\$	943.5
Municipality of Skagway	\$	84.6	\$	17.1	\$	_	\$	75.2	\$	97.1	\$	1.5	\$	-	\$	10.5	\$	-	\$	286.0
City & Borough of Yalutat	\$	17.7	\$	3.1	\$	_	\$	9.6	\$	10.0	\$	-	\$	-	\$	-	\$	_	\$	40.4
Borough Totals	-	36,506.9	\$	5,560.6		21.6	\$	9,548.3	_	3,820.9		1,720.2		2,520.1	\$	458.8	_	662.9	\$	60,944.9
Totals (by Percent)	Ψ	59.90%	Ψ	9.12%		.04%	Ψ	15.67%	Ψ,	6.27%	Ψ	2.82%	Ψ	4.13%	Ψ	0.75%	Ψ	1.09%	Ψ	100%
Totale (29 Totalit)	D,	esidential		Vacant			<u></u>	mmercial	In			Apts	_	ondos	_	/Ibl Hms		Misc		Total
Cities	1.6	Siueilliai		Land		aiiii	CC	illille Ciai	1111	uusiiiai		Apis	٦	onuos		ol.Hm.Pks		VIISC		Total
Cordova	Φ	60.0	\$		φ		\$	40.3	\$	_	\$	4.0	\$		\$		\$	0.3	Φ.	128.8
	_	69.0		10.2	-	-	_		_			4.9				4.1	_		\$	
Craig		34.2	\$	3.5	\$	-	\$	18.0	\$	14.6	\$	0.5	\$	-	\$	3.7	\$	0.0	\$	74.5
Dillingham		72.9	\$	4.6	\$	-	\$	30.8	\$	-	\$	4.1	\$	-	\$	-	\$	-	\$	112.4
Nenana		8.0	\$	2.6	\$	-	\$	3.3	\$	-	\$	0.1	\$	-	\$	0.0	\$	- 0.4	\$	14.0
Nome	_	100.8	\$	9.0	\$	-	\$	41.5	\$	10.8	\$	8.2	\$	0.8	\$	-	\$	0.1	\$	171.1
	_	4.7	\$	1.2	\$	-	\$	2.5	\$	1.0	\$	- 0.7	\$	-	\$	-	\$	-	\$	9.4
Petersburg		155.5	\$	21.8	\$	-	\$	51.6	\$	18.3	\$	3.7	\$	-	\$	3.5	\$	-	\$	254.3
Unalaska		55.2		23.8		-	\$			143.0		13.9	\$	-	\$	0.9	\$	-	\$	275.4
Valdez	_	126.5	\$	10.7	-		\$	58.2	\$	28.1	\$	3.5	\$	-	\$	14.3	\$	-	\$	241.5
Whittier	_	0.3	\$	3.1	\$	-	\$	55.6	\$	-	\$	-	\$	18.4	\$	-	\$	-	\$	77.3
Wrangell	\$	63.1	\$	8.1		-	\$	19.3	\$	10.9	\$	4.0	\$	-	\$	1.6	\$	-	\$	107.1
City Totals	\$	690.2	\$	98.7	\$	-	\$	359.6	\$	226.7	\$	42.9	\$	19.2	\$	28.1	\$	0.4	\$	1,465.8
Totals (by Percent)		47.09%		6.73%	0	.00%		24.53%		15.46%		2.93%		1.31%		1.92%		0.03%		100.00%
Overall Total	3	37,197.13		5,659.33	2	1.63		9,907.87	4	,047.59	1	,763.08	2	539.23		486.88	6	63.32		62,410.64
Overall Percentages	`	59.60%		9.07%		.03%		15.88%	•	6.49%	·	2.82%	_,	4.07%		0.78%		1.06%		99.80%
a		00.0070		0.01 /0	J	.00/0		10.0070		J. 10 /0		02/0		1.01 /0		0.1070				30.0070

^{*}The values reflected on this page reflect actual assessed values and have not been equalized. Therefore, any optional exemptions authorized by local code are not included in these values.

The definitions for categories are not standardized statewide, therefore, not all municipalities will report exactly the same for the various categories. However, the values reflects what is assessed in those categories by each individual municipality.

The values reflected in this table also include any general or commercial personal property values supplied by the municipality.

TABLE 7 LOCAL ASSESSMENTS vs FULL VALUE

The following three tables list the municipal assessed value compared to the full value. The first, Part A, compares real property, Part B compares personal property, and Part C compares the total of real property & personal property

PART A - REAL PROPERTY - 2008

Boroughs/Unified	Locally		
Municipalities	Assessed Value	Full Value	Ratio
Municipality of Anchorage	\$28,173,397,139	\$30,936,561,500	91.07%
Bristol Bay Borough	\$101,134,401	\$108,345,000	93.34%
Fairbanks North Star Borough	\$6,366,732,502	\$7,220,191,000	88.18%
City of Fairbanks	\$2,044,318,499	\$2,288,352,200	89.34%
City of North Pole	\$300,482,936	\$339,157,800	88.60%
Outside Cities	\$4,021,931,067	\$4,592,681,000	87.57%
Haines Borough	\$237,692,054	\$300,549,400	79.09%
City & Borough of Juneau	\$3,723,739,210	\$3,859,835,800	96.47%
Kenai Peninsula Borough	\$5,130,590,529	\$6,193,997,000	82.83%
City of Homer	\$588,595,562	\$679,864,700	86.58%
City of Kachemak	\$60,634,800	\$79,657,000	76.12%
City of Kenai	\$509,642,000	\$593,119,300	85.93%
City of Seldovia	\$29,689,200	\$39,024,900	76.08%
City of Seward	\$201,821,500	\$229,373,700	87.99%
City of Soldotna	\$411,931,417	\$477,535,000	86.26%
Outside Cities	\$3,328,276,050	\$4,095,422,400	81.27%
Ketchikan Gateway Borough	\$1,203,326,700	\$1,356,572,400	88.70%
City of Ketchikan	\$667,893,100	\$752,004,300	88.82%
City of Saxman	\$12,340,700	\$16,672,600	74.02%
Outside Cities	\$523,092,900	\$587,895,500	88.98%
Kodiak Island Borough	\$765,152,958	\$930,859,000	82.20%
Akhiok	\$582,900	\$1,013,500	57.51%
City of Kodiak	\$326,314,738	\$416,724,100	78.30%
Larsen Bay	\$3,790,400	\$5,365,700	70.64%
Port Lions	\$2,873,600	\$4,822,600	59.59%
Old Harbor	\$2,052,800	\$3,263,100	62.91%
Ouzinkie	\$5,703,000	\$7,914,500	72.06%
Outside cities	\$423,835,520	\$491,755,500	86.19%
Matanuska-Susitna Borough	\$7,320,737,295	\$7,572,972,400	96.67%
City of Houston	\$106,665,698	\$113,875,200	93.67%
City of Palmer	\$383,900,155	\$404,442,900	94.92%
City of Wasilla	\$872,066,745	\$922,533,500	94.53%
Outside Cities	\$5,958,104,697	\$6,132,120,800	97.16%
North Slope Borough	\$124,595,851	\$161,098,300	77.34%
Anaktuvak Pass	\$1,821,500	\$3,568,000	51.05%
Atqasuk	\$2,330,400	\$4,280,400	54.44%
City of Barrow	\$90,398,100	\$109,527,900	82.53%
Kaktovik	\$2,400,700	\$4,195,800	57.22%
Nuiqsut	\$2,675,400	\$5,176,600	51.68%
Point Hope	\$922,851	\$3,901,200	23.66%
Wainwright	\$3,632,500	\$6,862,700	52.93%
Outside Cities	\$20,414,400	\$23,585,700	86.55%
City & Borough of Sitka	\$943,525,700	\$1,007,475,600	93.65%
Municipality of Skagway	\$285,999,090	\$311,206,800	91.90%
City & Borough of Yakutat	\$40,388,301	\$56,796,400	71.11%
Total Boroughs	\$54,703,010,820	\$60,016,460,600	91.15%

TABLE 7 - PART A - REAL PROPERTY - 2008

(Continued)

This table lists only those Cities that are located outside of boroughs and levy a property tax.

Locally

CITIES	Assessed Value	Full Value	Ratio
CORDOVA	\$128,799,578	\$154,863,600	83.17%
CRAIG	\$74,482,400	\$79,866,600	93.26%
DILLINGHAM	\$112,367,480	\$123,399,400	91.06%
EAGLE	\$8,957,236	\$9,428,700	95.00%
NENANA	\$14,038,192	\$17,724,100	79.20%
NOME	\$171,107,109	\$236,924,800	72.22%
PELICAN	\$9,419,596	\$9,611,800	98.00%
PETERSBURG	\$254,296,525	\$267,644,600	95.01%
UNALASKA	\$275,376,651	\$311,651,800	88.36%
VALDEZ	\$241,460,300	\$272,805,400	88.51%
WHITTIER	\$77,345,100	\$91,058,500	84.94%
WRANGELL	\$107,084,013	\$129,001,300	83.01%
Total Cities	\$1,474,734,180	\$1,703,980,600	86.55%

SUMMARY

Locally

	Assessed Value	Full Value	Ratio
Boroughs/Unified			
Municipalities	\$54,703,010,820	\$60,016,460,600	91.15%
Cities Outside Boroughs	\$1,474,734,180	\$1,703,980,600	86.55%
TOTAL	\$56,177,745,000	\$61,720,441,200	91.02%

LOCALLY ASSESSED VALUE: Actual assessed value of property taxed at the city/borough level.

FULL VALUE: The full value of real and personal property that can be taxed under

state law as equalized by the Office of the State Assessor according to standards defined in Attorney General Opinion No. 18, 1962. This includes the value of all municipal assessed values plus the value of any

optional exemptions.

RATIO: The relationship between the actual municipal assessed values and the

Department's full value determination, expressed as a percentage. This

ratio is calculated using both the municipal assessment ratio plus

the addition of optionally exempted property.

Note: real property is not assessed in areas outside taxing jurisdictions. The totals in this table exclude values for unorganized areas of the state, and, exclude values for municipalities which do not levy a property tax.

TABLE 7 - PART B - PERSONAL PROPERTY - 2008

This table lists only those municipalities that levy a personal property tax.

Boroughs/Unified Locally Full Value** Municipalities **Assessed Value** Ratio **Municipality of Anchorage** \$2,407,424,007 \$3,883,075,000 62.00% **Bristol Bay Borough** \$77,178,816 \$93,260,900 82.76% 43.84% **Haines Borough** \$18,522,298 \$42,248,400 City & Borough of Juneau 47.43% \$263,141,929 \$554,825,800 Kenai Peninsula Borough \$192,147,989 \$716,043,500 26.83% City of Homer \$24,988,891 \$97,253,700 25.69% City of Kachemak 0.00% \$0 \$3,480,300 City of Kenai \$36,102,648 \$117,028,100 30.85% City of Seldovia \$3,742,912 \$8,582,100 43.61% City of Seward \$81,943,985 \$108,717,600 75.37% City of Soldotna \$31,653,449 \$130,272,400 24.30% **Ketchikan Gateway Borough** \$68,115,000 \$187,006,100 36.42% City of Ketchikan \$50,809,700 \$124,490,600 40.81% City of Saxman 25.63% \$1,188,300 \$4,635,500 **Outside Cities** \$16,117,000 \$57,880,000 27.85% **Kodiak Island Borough** \$105,617,604 \$309,232,000 34.15% Akhiok \$191,800 \$40,858 21.30% City of Kodiak \$69,367,558 \$224,423,500 30.91% Larsen Bay \$2,441,658 \$2,657,300 91.88% Old Harbor \$350,043 \$2,316,200 15.11% Ouzinkie \$317,662 \$701,400 45.29% Port Lions \$447,542 14.91% \$3,001,400 Outside cities \$32,652,283 \$75,940,400 43.00% Matanuska-Susitna Borough \$74,102,407 \$1,117,675,500 6.63% City of Houston \$1,654,749 \$15,566,300 10.63% City of Palmer \$7,602,127 \$163,764,100 4.64% City of Wasilla \$42,055,214 \$315,258,800 13.34% **Outside Cities** \$22,790,317 \$623,086,300 3.66% **North Slope Borough** \$94,297,590 \$95,984,600 98.24% City of Barrow \$26,315,130 \$27,328,100 96.29% Kaktovik \$397,440 \$468,900 84.76% Nuiqsut \$498,240 \$599,000 83.18% Wainwright \$20,540 \$155,500 13.21% **Outside Cities** \$67,066,240 \$67,132,000 99.90% City & Borough of Sitka \$52,542,066 \$158,916,600 33.06% TOTAL BOROUGHS \$3,353,089,706 \$7,158,268,400 46.84%

TABLE 7 - PART B - PERSONAL PROPERTY - 2008 continued

This table lists only those municipalities that levy a personal property tax and are located outside borough boundaries

Boroughs/Unified	Locally		
Municipalities	Assessed Value	Full Value	Ratio
Dillingham	\$34,528,235	\$46,228,100	74.69%
Nenana	\$8,463,346	\$12,153,000	69.64%
Nome	\$16,391,478	\$48,999,000	33.45%
Pelican	\$997,747	\$1,955,600	51.02%
Unalaska	\$129,985,050	\$149,984,400	86.67%
Valdez	\$454,445,000	\$511,233,600	88.89%
Whittier	\$28,471,500	\$31,893,700	89.27%
Total Cities	\$673,282,356	\$802,447,400	83.90%
	SUMMARY		
	Locally		
	Assessed Value	Full Value	Ratio
BOROUGHS/UNIFIED			
MUNICIPALITIES	\$3,353,089,706	\$7,158,268,400	46.84%
OITIEO IN THE			
CITIES IN THE UNORGANIZED BOROUGH	\$673 282 356	\$802 447 400	83.90%
NORGANIZED BOROUGH	\$673,282,356	\$802,447,400	83.90%

\$4,026,372,062

\$7,960,715,800

50.58%

TOTAL

^{**} The full value includes the value of all personal property assessed by municipalities including the value of all personal property which has been exempted by the municipality.

TABLE 7 - PART C - REAL & PERSONAL PROPERTY - 2008

Municipalities not listed in Part C do not levy a property tax

Boroughs/Unified Municipalities	Locally Assessed Value	Full Value*	Ratio
Municipality of Anchorage	\$30,580,821,146	\$34,819,636,500	87.83%
Bristol Bay Borough	\$178,313,217	\$201,605,900	88.45%
Fairbanks North Star Borough	\$6,366,732,502	\$8,342,612,900	76.32%
City of Fairbanks	\$2,044,318,499	\$2,644,090,300	77.32%
City of North Pole Outside Cities	\$300,482,936	\$391,881,900	76.68%
	\$4,021,931,067	\$5,306,640,700 \$343,707,800	75.79%
Haines Borough	\$256,214,352 \$3,986,881,139	\$342,797,800	74.74%
City & Borough of Juneau Kenai Peninsula Borough		\$4,414,661,600	90.31%
	\$5,322,738,518 \$612,594,452	\$6,910,040,500 \$777,119,400	77.03 %
City of Homer	\$613,584,453	\$777,118,400	
Kachemak City	\$60,634,800 \$545,744,648	\$83,137,300 \$710,147,400	72.93% 76.85%
City of Kenai City of Seldovia		\$710,147,400	70.037
City of Seward	\$33,432,112	\$47,607,000 \$338,001,300	83.93%
City of Soldotna	\$283,765,485 \$443,584,866	\$338,091,300	72.98%
Outside Cities	\$443,584,866 \$3,341,003,154	\$607,807,400 \$4,346,434,700	
Cuiside Cities Ketchikan Gateway Borough	\$3,341,992,154 \$4,371,441,700	\$4,346,131,700 \$1,543,578,500	76.90% 82.37 %
City of Ketchikan	\$1,271,441,700 \$718,702,800	\$876,494,900	
•	\$718,702,800 \$13,530,000	, , ,	82.00%
City of Saxman	\$13,529,000	\$21,308,100	63.49%
Outside Cities	\$539,209,900 \$870,770,563	\$645,775,500 \$4,340,004,000	83.50%
Kodiak Island Borough Akhiok	\$870,770,562	\$1,240,091,000	70.22%
	\$623,758	\$1,205,300	51.75%
City of Kodiak	\$395,682,296	\$641,147,600	61.71%
Larsen Bay	\$6,232,058	\$8,023,000	77.68% 45.16% 59.79%
Old Harbor	\$3,223,643	\$7,138,800	
Ouzinkie	\$2,370,462	\$3,964,500	
Port Lions	\$6,150,542	\$10,915,900	56.34%
Outside Cities	\$456,487,803	\$567,695,900	80.41%
Matanuska-Susitna Borough	\$7,394,839,702	\$8,690,647,900	85.09%
City of Houston	\$108,320,447	\$129,441,500	83.68%
City of Palmer	\$391,502,282	\$568,207,000	68.90%
City of Wasilla	\$914,121,959	\$1,237,792,300	73.85%
Outside Cities	\$5,980,895,014	\$6,755,207,100	88.54%
North Slope Borough	\$218,893,441	\$257,082,900	85.15%
Anaktuvak Pass	\$1,821,500	\$3,637,300	50.08%
Atqasuk	\$2,330,400	\$4,336,200	53.74%
City of Barrow	\$116,713,230	\$136,856,000	85.28%
Kaktovik	\$2,798,140	\$4,664,700	59.99%
Nuiqsut	\$3,173,640	\$5,775,600	54.95%
Point Hope	\$922,851	\$4,077,200	22.63%
Wainwright	\$3,653,040	\$7,018,200	52.05%
Outside Cities	\$87,480,640	\$90,717,700	96.43%
City & Borough of Sitka	\$996,067,766	\$1,166,392,200	85.40%
Municipality of Champay	\$285,999,090	\$327,866,300	87.23%
Municipality of Skagway City & Borough of Yakutat	\$40,388,301		56.33%

TABLE 7 - PART C - REAL & PERSONAL PROPERTY - 2008 continued

Municipalities not listed in Part C do not levy a property tax

Locally

CITIES	Assessed Value	Full Value**	Ratio
City of Cordova	\$128,799,578	\$206,734,500	62.30%
City of Craig	\$74,482,400	\$99,438,800	74.90%
City of Dillingham	\$146,895,715	\$169,627,500	86.60%
City of Eagle	\$8,957,236	\$11,909,000	75.21%
City of Nenana	\$22,501,538	\$29,877,100	75.31%
City of Nome	\$187,498,587	\$285,923,800	65.58%
City of Pelican	\$10,417,343	\$11,567,400	90.06%
City of Petersburg	\$254,296,525	\$329,983,800	77.06%
City of Unalaska	\$405,361,701	\$461,636,200	87.81%
City of Valdez	\$695,905,300	\$784,039,000	88.76%
City of Whittier	\$105,816,600	\$122,952,200	86.06%
City of Wrangell	\$107,084,013	\$164,465,900	65.11%

SUMMARY

Cities in the Unorganized Borough	\$2,148,016,536	\$2,678,155,200	80.21%	
Total Boroughs/ Municipalities	\$57,770,101,436	\$68,328,713,000	84.55%	
TOTALS	\$59,918,117,972	\$71,006,868,200	84.38%	

^{*} This table excludes oil and gas properties assessed under AS 43.56

TABLE 8 FULL VALUE DETERMINATION

As of January 1, 2008

AS 43.56

	40.00.45	AS 43.30			
5	AS 29.45	State Taxable			D 0 ''
Boroughs/Unified Municipalities	Local Taxable Full Value	Oil & Gas Full Value	Full Value Determination	Population	Per Capita Full Value
Aleutians East Borough	\$128,141,100	\$0	\$128,141,100	2,795	\$45,847
Akutan	\$18,941,900	\$0	\$18,941,900	859	\$22,051
Cold Bay	\$5,758,600	\$0	\$5,758,600	72	\$79,981
False Pass	\$1,716,300	\$0	\$1,716,300	46	\$37,311
King Cove	\$37,370,800	\$0	\$37,370,800	756	\$49,432
Sand Point	\$54,130,600	\$0	\$54,130,600	992	\$54,567
Outside Cities	\$10,222,900	\$0	\$10,222,900	70	\$146,041
Municipality of Anchorage	\$34,819,636,500	\$92,309,400	\$34,911,945,900	283,823	\$123,006
Bristol Bay Borough	\$201,605,900		\$201,605,900	1,035	\$194,788
Denali Borough	\$228,721,900	\$0	\$228,721,900	1,731	\$132,133
Anderson	\$7,359,500	\$0	\$7,359,500	234	\$31,451
Outside Cities	\$221,362,400	\$0	\$221,362,400	1,497	\$147,871
Fairbanks North Star Borough	\$8,342,612,900	\$508,804,970	\$8,851,417,870	90,963	\$97,308
City of Fairbanks	\$2,644,090,300	\$0	\$2,644,090,300	31,627	\$83,602
City of North Pole	\$391,881,900	\$0	\$391,881,900	1,945	\$201,482
Outside Cities	\$5,306,640,700	\$508,804,970	\$5,815,445,670	57,391	\$101,330
Haines Borough	\$342,797,800	\$0	\$342,797,800	2,257	\$151,882
City & Borough of Juneau	\$4,414,661,600	\$0	\$4,414,661,600	30,305	\$145,674
Kenai Peninsula Borough	\$6,910,040,500	\$635,271,790	\$7,545,312,290	52,370	\$144,077
City of Homer	\$777,118,400	\$0	\$777,118,400	5,502	\$141,243
Kachemak City	\$83,137,300	\$0	\$83,137,300	467	\$178,024
City of Kenai	\$710,147,400	\$20,023,110	\$730,170,510	6,971	\$104,744
City of Seldovia	\$47,607,000	\$0	\$47,607,000	429	\$110,972
City of Seward	\$338,091,300	\$8,801,590	\$346,892,890	2,661	\$130,362
City of Soldotna	\$607,807,400	\$0	\$607,807,400	3,982	\$152,639
Outside Cities	\$4,346,131,700	\$606,447,090	\$4,952,578,790	32,358	\$153,056
Ketchikan Gateway Borough	\$1,543,578,500	\$0	\$1,543,578,500	13,160	\$117,293
City of Ketchikan	\$876,494,900	\$0	\$876,494,900	7,728	\$113,418
City of Saxman	\$21,308,100	\$0	\$21,308,100	438	\$48,649
Outside Cities	\$645,775,500	\$0	\$645,775,500	4,994	\$129,310
Kodiak Island Borough	\$1,240,091,000	\$0	\$1,240,091,000	13,568	\$91,398
Akhiok	\$1,205,300	\$0	\$1,205,300	33	\$36,524
City of Kodiak	\$641,147,600	\$0	\$641,147,600	5,689	\$112,700
Larsen Bay	\$8,023,000	\$0	\$8,023,000	83	\$96,663
Old Harbor	\$7,138,800	\$0	\$7,138,800	187	\$38,175
Ouzinkie	\$3,964,500	\$0	\$3,964,500	155	\$25,577
Port Lions	\$10,915,900	\$0	\$10,915,900	179	\$60,983
Outside Cities	\$567,695,900	\$0	\$567,695,900	7,242	\$78,389
Lake & Peninsula Borough	\$70,663,200	\$0	\$70,663,200	1,538	\$45,945
Chignik	\$8,427,300	\$0	\$8,427,300	81	\$104,041
Egegik	\$6,212,500	\$0	\$6,212,500	64	\$97,070
Newhalen	\$3,821,800	\$0	\$3,821,800	167	\$22,885
Nondalton	\$4,597,800	\$0	\$4,597,800	196	\$23,458
Pilot Point	\$1,876,200	\$0	\$1,876,200	61	\$30,757
Port Heiden	\$1,905,900	\$0	\$1,905,900	87	\$21,907
Outside Cities	\$43,821,700	\$0	\$43,821,700	882	\$49,684

TABLE 8 - Continued FULL VALUE DETERMINATION

As of January 1, 2008

AS	43.56

Boroughs/Unified Municipalities	AS 29.45 Local Taxable Full Value	State Taxable Oil & Gas Full Value	Full Value Determination	Population	Per Capita Full Value
Matanuska-Susitna Borough	\$8,690,647,900	\$7,221,050	\$8,697,868,950	80,056	\$108,647
City of Houston	\$129,441,500	\$0	\$129,441,500	1,587	\$81,564
City of Palmer	\$568,207,000	\$0	\$568,207,000	5,504	\$103,235
City of Wasilla	\$1,237,792,300	\$0	\$1,237,792,300	7,025	\$176,198
Outside Cities	\$6,755,207,100	\$7,221,050	\$6,762,428,150	65,940	\$102,554
North Slope Borough	\$257,082,900	\$12,712,957,462	\$12,970,040,362	6,748	\$1,922,057
Anaktuvak Pass	\$3,637,300	\$0	\$3,637,300	277	\$13,131
Atqasuk	\$4,336,200	\$0	\$4,336,200	223	\$19,445
City of Barrow	\$136,856,000	\$0	\$136,856,000	4,052	\$33,775
Kaktovik	\$4,664,700	\$0	\$4,664,700	286	\$16,310
Nuiqsut	\$5,775,600	\$0	\$5,775,600	403	\$14,332
Point Hope	\$4,077,200	\$0	\$4,077,200	704	\$5,791
Wainwright	\$7,018,200	\$0	\$7,018,200	540	\$12,997
Outside Cities	\$90,717,700	\$12,712,957,462	\$12,803,675,162	263	\$48,683,176
Northwest Arctic Borough	\$671,592,200	\$0	\$671,592,200	7,396	\$90,805
Ambler	\$4,616,200	\$0	\$4,616,200	277	\$16,665
Buckland	\$5,827,800	\$0	\$5,827,800	461	\$12,642
Deering	\$3,991,500	\$0	\$3,991,500	133	\$30,011
Kiana	\$6,023,600	\$0	\$6,023,600	391	\$15,406
Kivalina	\$2,941,700	\$0	\$2,941,700	398	\$7,391
Kobuck	\$2,802,500	\$0	\$2,802,500	119	\$23,550
Kotzebue	\$130,905,800	\$0	\$130,905,800	3,133	\$41,783
Noorvik	\$11,249,300	\$0	\$11,249,300	636	\$17,688
Selawik	\$15,662,800	\$0	\$15,662,800	828	\$18,916
Shungnak	\$4,033,100	\$0	\$4,033,100	269	\$14,993
Outside Cities	\$483,537,900	\$0	\$483,537,900	751	\$643,859
City & Borough of Sitka	\$1,166,392,200	\$0	\$1,166,392,200	8,640	\$134,999
Municipality of Skagway	\$327,866,300	\$0	\$327,866,300	845	\$388,007
City & Borough of Yakutat	\$71,699,000	\$0	\$71,699,000	621	\$115,457
BOROUGH SUMMARY	\$69,427,831,400	\$13,956,564,672	\$83,384,396,072	597,851	\$139,474

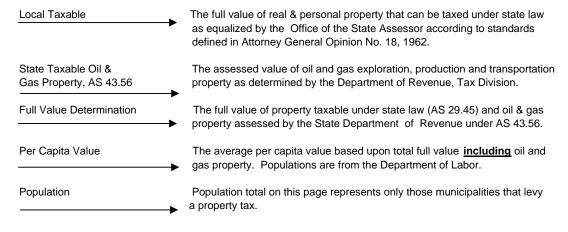


TABLE 8 - Continued FULL VALUE DETERMINATION

As of January 1, 2008

AS 43.56

AS 29.45 Cities in the Local Taxable Unorganized Borough Full Value		State Taxable Oil & Gas Full Value	Full Value Determination		
Cordova	\$206,734,500	\$5,884,890	\$212,619,390	2,192	\$96,998
Craig	\$99,438,800	\$0	\$99,438,800	1,053	\$94,434
Dillingham	\$169,627,500	\$0	\$169,627,500	2,404	\$70,561
Eagle	\$11,909,000	\$0	\$11,909,000	109	\$109,257
Galena	\$29,824,900	\$0	\$29,824,900	609	\$48,974
Hoonah	\$44,198,700	\$0	\$44,198,700	852	\$51,876
Hydaburg	\$8,974,800	\$0	\$8,974,800	353	\$25,424
Kake	\$20,739,000	\$0	\$20,739,000	535	\$38,764
Klawock	\$36,626,900	\$0	\$36,626,900	743	\$49,296
Nenana	\$29,877,100	\$0	\$29,877,100	357	\$83,689
Nome	\$285,923,800	\$0	\$285,923,800	3,495	\$81,809
Pelican	\$11,567,400	\$0	\$11,567,400	110	\$105,158
Petersburg	\$329,983,800	\$0	\$329,983,800	3,071	\$107,452
St. Mary's	\$12,781,800	\$0	\$12,781,800	521	\$24,533
Tanana	\$8,125,000	\$0	\$8,125,000	257	\$31,615
Unalaska	\$461,636,200	\$0	\$461,636,200	3,677	\$125,547
Valdez	\$784,039,000	\$1,327,086,540	\$2,111,125,540	3,599	\$586,587
Whittier	\$122,952,200	\$879,080	\$123,831,280	174	\$711,674
Wrangell	\$164,465,900	\$0	\$164,465,900	1,947	\$84,471

SUMMARY

		AS 43.56	Statewide	676,987	
Cities in the Unorganized Borough	AS 29.45 State Taxable Local Taxable Oil & Gas Full Value Full Value		Full Value Determination	Population	Per Capita Full Value
Outside Taxing Jurisdictions	(Not Determined)	\$2,633,973,100	\$2,633,973,100		
Boros/Unified Municipalities	\$69,427,831,400	\$13,956,564,672	\$83,384,396,072	597,851	\$139,474
Cities in the Unorganized Borough	\$2,839,426,300	\$1,333,850,510	\$4,173,276,810	26,058	\$160,153
Statewide Total	\$72.267.257.700	\$17.924.388.282	\$90.191.645.982	676.987	\$133.225

Table 9
FULL VALUE DETERMINATION COMPARISONS FOR TAX YEARS 2006, 2007, 2008

This is a three year comparison of the Department's equalized full value determination figures, including locally assessed properties and state assessed oil & gas properties within cities and boroughs.

Boroughs/Unified Municipalities	2006	2007	% Change 2006 to 2007	2008	% Change 2007 to 2008
Aleutians East Borough	\$101,343,287	\$116,234,900	14.69%	\$128,141,100	10.24%
Municipality of Anchorage State Assessed Total	\$28,632,129,100 \$201,653,620 \$28,833,782,720	\$32,815,324,600 \$264,945,482 \$33,080,270,082	31.39%	\$34,819,636,500 \$92,309,400 \$34,911,945,900	6.11% -65.16% 5.54%
Bristol Bay Borough	\$157,644,400	\$171,623,300	8.87%	\$201,605,900	17.47%
Denali Borough	\$197,526,000	\$229,069,800	15.97%	\$228,721,900	-0.15%
Fairbanks North Star Borough State Assessed Total	\$6,889,260,700 \$377,817,080 \$7,267,077,780	\$7,847,173,000 \$369,500,480 \$8,216,673,480	-2.20%	\$8,342,612,900 \$508,804,970 \$8,851,417,870	6.31% 37.70% 7.73%
Haines Borough	\$272,988,900	\$301,810,800	10.56%	\$342,797,800	13.58%
City & Borough of Juneau	\$4,249,188,100	\$4,374,884,900	2.96%	\$4,414,661,600	0.91%
Kenai Peninsula Borough State Assessed Total	\$5,615,862,300 \$557,069,990 \$6,172,932,290	\$6,241,962,100 \$607,052,230 \$6,849,014,330	8.97%	\$6,910,040,500 \$635,271,790 \$7,545,312,290	10.70% 4.65% 10.17%
Ketchikan Gateway Borough	\$1,255,171,900	\$1,415,713,000	12.79%	\$1,543,578,500	9.03%
Kodiak Island Borough	\$1,134,159,100	\$1,191,737,300	5.08%	\$1,240,091,000	4.06%
Lake & Peninsula Borough	\$55,133,500	\$63,065,500	14.39%	\$70,663,200	12.05%
Matanuska-Susitna Borough State Assessed Total	\$7,504,949,400 \$3,049,100 \$7,507,998,500	\$8,578,167,600 \$2,748,590 \$8,580,916,190	-9.86%	\$8,690,647,900 \$7,221,050 \$8,697,868,950	1.31% 162.72% 1.36%
North Slope Borough State Assessed Total	\$239,291,700 \$10,455,878,250 \$10,695,169,950	\$244,674,000 \$11,415,662,280 \$11,660,336,280	9.18%	\$257,082,900 \$12,712,957,462 \$12,970,040,362	5.07% 11.36% 11.23%
Northwest Arctic Borough	\$385,637,200	\$666,491,500	72.83%	\$671,592,200	0.77%
City & Borough of Sitka	\$945,701,100	\$1,066,134,900	12.73%	\$1,166,392,200	9.40%
Municipality of Skagway	\$263,275,000	\$303,496,000	15.28%	\$327,866,300	8.03%
City & Borough of Yakutat	\$53,120,600	\$69,973,400	31.73%	\$71,699,000	2.47%
Borough Totals	\$69,547,850,327	\$78,357,445,662	12.67%	\$83,384,396,072	6.42%

TABLE 9 - continuedFULL VALUE DETERMINATION COMPARISONS FOR TAX YEARS 2006, 2007, 2008

			% Change		% Change
CITIES	2006	2007	2006 to 2007	2008	2007 to 2008
Cordova	\$171,367,500	\$192,728,300	12.46%	\$206,734,500	7.27%
State Assessed	\$4,048,130	\$4,382,650	8.26%	\$5,884,890	34.28%
Total	\$175,415,630	\$197,110,950	12.37%	\$212,619,390	7.87%
Craig	\$98,347,800	\$105,081,400	6.85%	\$99,438,800	-5.37%
Dillingham	\$189,077,700	\$170,283,400	-9.94%	\$169,627,500	-0.39%
Eagle	\$11,527,500	\$11,537,300	0.09%	\$11,909,000	3.22%
Galena	\$20,474,332	\$22,170,500	8.28%	\$29,824,900	34.53%
Hoonah	\$36,804,440	\$43,510,900	18.22%	\$44,198,700	1.58%
Hydaburg	\$8,694,000	\$8,790,900	1.11%	\$8,974,800	2.09%
Kake	\$19,679,505	\$19,983,900	1.55%	\$20,739,000	3.78%
Klawock	\$34,531,340	\$34,727,100	0.57%	\$36,626,900	5.47%
Nenana	\$22,719,100	\$27,945,400	23.00%	\$29,877,100	6.91%
Nome	\$252,725,500	\$252,149,300	-0.23%	\$285,923,800	13.39%
Pelican	\$11,149,700	\$12,305,100	10.36%	\$11,567,400	-6.00%
Petersburg	\$280,544,400	\$300,431,600	7.09%	\$329,983,800	9.84%
St. Mary's	\$5,079,300	\$5,007,800	-1.41%	\$12,781,800	155.24%
Tanana	\$5,967,300	\$5,974,700	0.12%	\$8,125,000	35.99%
Unalaska	\$449,005,200	\$463,740,100	3.28%	\$461,636,200	-0.45%
Valdez	\$593,097,100	\$663,014,200	11.79%	\$784,039,000	18.25%
State Assessed	\$915,354,750	\$992,873,760	8.47%	\$1,327,086,540	33.66%
Total	\$1,508,451,850	\$1,655,887,960	9.77%	\$2,111,125,540	27.49%
Whittier	\$69,130,900	\$114,685,010	65.90%	\$122,952,200	7.21%
State Assessed	\$604,360	\$654,510	8.30%	\$879,080	34.31%
Total	\$69,735,260	\$115,339,520	65.40%	\$123,831,280	7.36%
Wrangell	\$143,112,000	\$147,662,600	3.18%	\$164,465,900	11.38%
			% Change		% Change
(Oil and Gas Property)			% Change '06 to '07		% Change '07 to '08
Outside Taxing Jurisdictions	\$1,874,422,890	\$1,957,452,120	4.43%	\$2,633,973,100	34.56%
		. , , ,			
Boroughs/Unified	\$69,284,575,327	\$78,069,708,362	12.68%	\$83,384,396,072	6.81%
Municipalities					
Cities in the	\$3,343,041,857	\$3,599,640,430	7.68%	\$4,173,276,810	15.94%
Unorganized Borough					
Totals	\$74,502,040,074	\$83,626,800,912	12.25%	\$90,191,645,982	7.85%

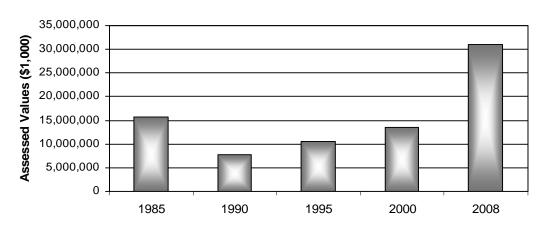
Table 10

Real Property Full Values

These graphs show the pattern of growth of real property full value for municipalities over the past 26 years. Oil and gas values are not included.

In general these graphs reflect the increase in real property throughout Alaska. In almost all municipalities, there is shown a steady growth of real property values since the fall of values that occurred in the late 1980's. Our data does not reveal the percentage of growth that is attributable to new construction and what may be value recovery. For example, Anchorage and Mat-Su have seen millions of dollars of new construction occur in the last several years which has helped increase the real property values from the "pre-bust" era of the mid 1980's. Statewide, current values appear to be stabilizing.

Real Property Full Values 1985-2008 Municipality of Anchorage- Population Over 250,000



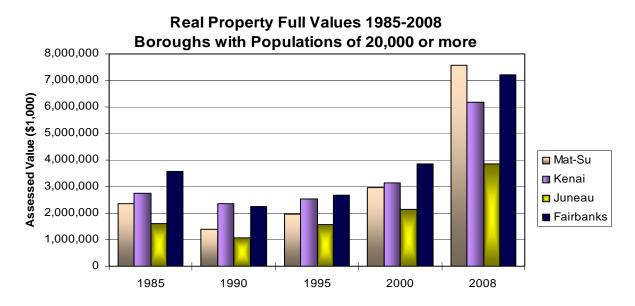
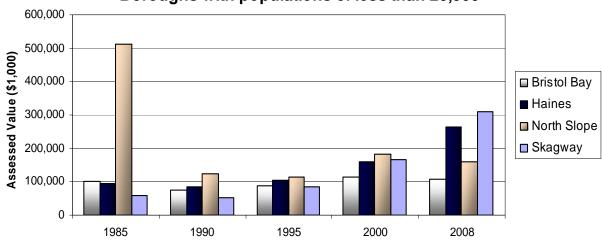


Table 10 continued

Real Property Full Values 1985-2008 Boroughs with populations of less than 20,000



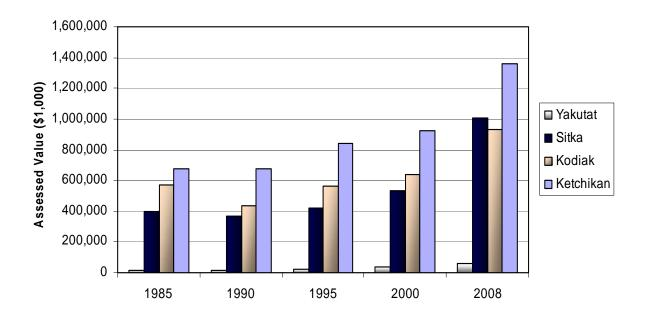
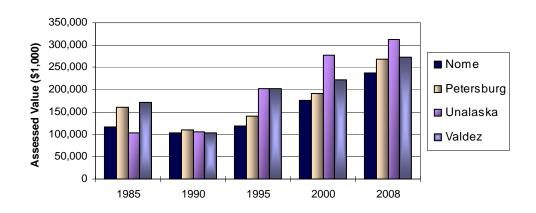
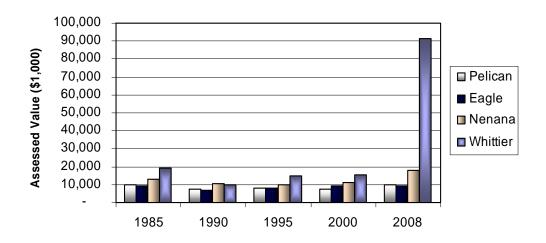


Table 10 continued

Real Property Values 1985-2008 Cities outside Organized Boroughs





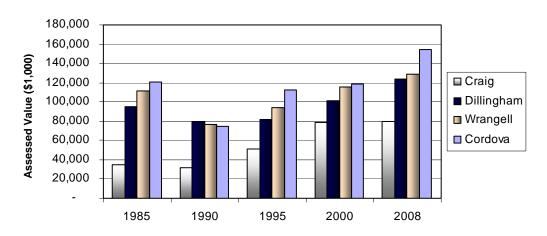


TABLE 11

This table summaries the State's full and true value figures for the past ten years. The table shows annual percentage changes for municipal full values and state assessed properties.

FULL VALUE DETERMINATION SUMMARY

TEN YEAR HISTORY

1998 - 2008

January 1 Year		Municipal Full Value	Percentage Change		State Assessed Value	Percentage Change		Total Full Value	Percentage Change
1998	\$	33,323,196,900	2.88%	\$	14,217,875,230	-2.77%	\$	47,541,072,130	1.12%
1999	\$	35,612,191,100	6.87%	\$	13,545,550,690	-4.73%	\$	49,157,741,790	3.40%
2000	\$	37,412,684,100	5.06%	\$	13,310,194,510	-1.74%	\$	50,722,878,610	3.18%
2001	\$	39,970,860,700	6.84%	\$	13,258,682,440	-0.39%	\$	53,229,543,140	4.94%
2002	\$	41,725,315,500	4.39%	\$	13,521,258,640	1.98%	\$	55,246,574,140	3.79%
2003	\$	44,918,227,839	7.65%	\$	13,442,617,020	-0.58%	\$	58,360,844,859	5.64%
2004	\$	48,171,839,839	7.24%	\$	13,299,140,690	-1.07%	\$	61,470,980,529	5.33%
2005	\$	53,265,534,577	10.57%	\$	13,043,228,988	-1.92%	\$	66,308,763,565	7.87%
2006	\$	60,754,709,886	14.06%	\$	14,389,898,170	10.32%	\$	75,144,608,056	13.33%
2007	\$	68,668,483,000	13.03%	\$	15,615,272,102	8.52%	\$	84,283,755,102	12.16%
2008	\$	72,267,257,700	5.24%	\$	17,924,388,282	14.79%	\$	90,191,645,982	7.01%
	al F	Full Value Th	ne full and true	va	lue of all property	taxable unde	r s	ate law	

Municipal Full value

I he full and true value of all property taxable under state law (AS 29.45). Includes property exempted by local option.

State Assessed
Full Value

The value of oil & gas exploration, production and transportation property as determined by the Dept. of Revenue (AS 43.56).

Total Full Value

The full and true value of all property taxable under Alaska Statutes 29.45 and 43.56, as determined by the Department under standards defined in Attorney General Opinion No. 18, 1962.

TABLE 12

REAL PROPERTY ASSESSMENT STAFF STATISTICS - 2008

The following table describes local municipal office statistics. The total number of parcels are real property parcels identified by each municipality's certified assessment roll. The number of appraisers are real property appraisers, including the assessor. The assessment budget is based on the total budget for the assessing department, including personal property appraisers, assessment support staff, cartographers (if any) and employee benefits.

Those municipalities which do not have assessment personnel on staff and use contract assessors are presented in Table 13.

Municipality	# Real Propert Appraisers Including Assessor	y Total # Real Prop. Parcels	Est. Sq. Mi. Within Jurisdiction	2008 Assessment Budget	Avg. No. Parcels Per Appraiser Per Cycle Year	Assessment Cycle	Date Assmnt Notices Mailed	. Board of Equalization Mtg. Date	Date Tax Bills Due *See Note*
Anchorage	28	95,299	1,940	\$6,415,094	567	6-Year Cycle	15-Jan	20-Mar	15-Jun
Fairbanks	14	44,217	7,430	\$2,456,070	790	4-Year Cycle	29-Jan	18-Apr	1-Sep
Haines	1	2,520	2,675	\$121,404	630	4-Year Cycle	28-Mar	12-May	2-Sep
Juneau	4	13,159	3,248	\$814,900	658	5-Year Cycle	18-Apr	7-Aug	30-Sep
Kenai	11	63,163	21,330	\$2,382,503	957	5 -Year Cycle	29-Feb	27-May	15-Sep
Ketchikan	3	6,743	1,750	\$607,175	562	4-Year Cycle	4-Feb	17-Mar	30-Sep
Kodiak	2	5,697	12,150	\$440,760	950	5-Year Cycle	3/38/2008	12-May	15-Aug
Mat-Su	12	73,947	25,260	\$2,321,131	2,054	3-Year Cycle	1-Mar	21-Apr	15-Aug
Sitka	1	3,445	4,530	\$242,141	1,148	3-Year Cycle	14-Mar	5-May	2-Sep

Note 1st Half Taxes Due This Date

TABLE 12A Personal Property Filing Due Dates

	FF&E	Vehicles	Boats	Inventory	Aircraft	
Anchorage	20-Apr	N/A	EX	20-Apr	FF	Mobile homes-January 15
Bristol Bay	15-Jan	15-Jan	15-Jan	15-Jan	15-Jan	Non-business filing deadline is Jan. 15
Dillingham	31-Jan	EX	31-Jan	31-Jan	31-Jan	
Haines	31-Jan	EX	N/A	EX	31-Jan	
Juneau	31-Jan	31-Jan	EX	EX	31-Jan	
Kenai	15-Feb	N/A	15-Feb	EX	15-Feb	
Ketchikan	1-Dec	N/A	FF	EX	15-Jan	(Retail- Nov 1; Contractors-Dec.1; Serv. IndJan.15)
Kodiak	15-Feb	N/A	N/A	EX	15-Feb	
Mat-Su	17-Mar	N/A	EX	17-Mar	FF	
Nenana	15-Mar	N/A	15-Mar	15-Mar	15-Mar	
Nome	1-Feb	N/A	1-Feb	1-Feb	EX	
North Slope	1-Feb	1-Feb	1-Feb	1-Feb	1-Feb	
Pelican	15-Mar	EX	N/A	15-Mar	EX	Non-business filing deadline Feb. 28
Sitka	15-Feb	EX	N/A	15-Feb	15-Feb	
Unalaska	2-Mar	EX	EX	2-Mar	2-Mar	
Whittier	1-Apr	N/A	1-Apr	EX	EX	

FF = Flat Fee

TABLE 13 2008 CONTRACT ASSESSMENT COSTS

These costs are strictly for services provided by the assessment contractor. Municipal staff time has \underline{not} been included.

MUNICIPALITY	CONTRACTOR	CONTRACT AMOUNT	# REAL PROP. PARCELS	PER PARCEL AMOUNT	SCOPE OF WORK	NOTICES MAILED	BOE MTG DATE	PROPERTY TAX DUE DATE
BRISTOL BAY	Appraisal Company of Alaska	\$22,000	946	\$23.26	Update (Real & Persona	15-Mar ıl)	27-Apr	31-Aug
CORDOVA	Appraisal Company of Alaska	\$28,000	1,142	\$24.52	Reappraisal (Real)	14-Mar	21-Apr	31-Aug
CRAIG	Horan & Company	\$16,500	578	\$28.55	Update (Real)	28-Mar	15-May	30-Sep
DILLINGHAM	Appraisal Company of Alaska	\$14,000	806	\$17.37	Reappraisal (Real)	28-Mar	29-Apr	30-Oct
NENANA	Appraisal Company of Alaska	\$7,500	884	\$8.48	Reappraisal (Real)	1-Mar	10-May	31-Aug
NOME	Appraisal Company of Alaska	\$17,000	1,458	\$11.66	Update (Real)	25-Mar	7-May	15-Jul
NORTH SLOPE BOROUGH	Appraisal Company of Alaska	\$45,000	5,348	\$8.41	Update (Real)	1-Mar	10-Apr	30-Jun
PELICAN	Canary & Associates	\$4,000	114	\$35.09	Update (Real)	5-May	5-Jun	15-Oct
PETERSBURG	Canary & Associates	\$40,000	1,998	\$20.02	Reappraisal (Real)	1-Apr	19-May	30-Sep
MUNICIPALITY OF SKAGWAY	Horan & Company	\$21,000	808	\$25.99	Update (Real)	11-Apr	29-May	2-Sep
UNALASKA	Appraisal Company of Alaska	\$45,000	586	\$76.79	Reappraisal (Real)	31-Mar	13-May	22-Aug
VALDEZ	Appraisal Company of Alaska	\$50,000	2,525	\$19.80	Reappraisal (Real & Persona	29-Feb II)	26-Jun	30-Apr
WHITTIER	Appraisal Company of Alaska	\$8,000	476	\$16.81	Update (Real & Persona	4-Jun il)	15-Jul	31-Oct
WRANGELL	Appraisal Company of Alaska	\$25,000	1,292	\$19.35	Reappraisal (Real) 3 yr contra	20-Mar act	5-May	15-Aug
YAKUTAT	Appraisal Company of Alaska	\$10,000	493	\$20.28	Update (Real)	29-Feb	17-Apr	31-Aug

(This page intentionally left blank)



Part 4



Special Tax Programs

(This page intentionally left blank)

TABLE 14 (A)

SENIOR CITIZEN AND DISABLED VETERAN PROPERTY TAX EXEMPTION HISTORY AS 29.45.030(e) - (I)

State law exempts real property owned and occupied as a permanent home by a resident, 65 years of age or older, or, by a disabled veteran with a 50% or greater service-connected disability. The exemption applies to the first \$150,000 of assessed valuation. Applicants must apply directly to their municipality. In 2002 legislation was passed which would allow municipalities to set its filing deadline. It also allows for a "one time filing" for the program. Program costs have exceeded funding levels from the state since 1986 resulting in prorating payments to eligible municipalities. The Alaska Legislature has <u>not</u> funded the reimbursement for the program since FY 1997, Tax Year 1996.

Ten Year Performance Summary

Tax Year	No. of Applications Approved	Total Exempt Assessed Value	Annual Value Percent Change	Total Exempt Taxes	Annual Tax Percent Change	Average Exempt Value \$\$ Per Appl.	Average Exempt Tax \$\$ Per Appl.
1999	15,836	\$1,671,478,280	8.21%	\$26,694,955	8.30%	\$105,549	\$1,686
2000	16,656	\$1,798,704,610	7.61%	\$28,248,856	5.82%	\$107,991	\$1,696
2001	17,640	\$1,942,143,407	7.97%	\$31,076,097	10.01%	\$110,099	\$1,762
2002	18,435	\$2,115,394,523	8.92%	\$32,515,100	4.63%	\$114,749	\$1,764
2003	19,275	\$2,295,225,136	8.50%	\$34,663,161	6.61%	\$119,078	\$1,798
2004	20,057	\$2,453,661,658	6.90%	\$37,037,282	6.85%	\$122,334	\$1,847
2005	21,044	\$2,659,378,429	8.38%	\$39,849,375	7.59%	\$126,372	\$1,894
2006	22,261	\$2,847,327,700	7.07%	\$40,287,597	1.10%	\$127,907	\$1,810
2007	22,914	\$3,079,969,398	8.17%	\$40,882,527	1.48%	\$134,414	\$1,784
2008	24,075	\$3,333,605,316	8.24%	\$43,734,349	6.98%	\$138,468	\$1,817

Note: The numbers reflect the total number of applicants and associated values and taxes for both senior citizens and disabled veterans participating in the exemption program.

TABLE 14 (B)

SENIOR CITIZEN AND DISABLED VETERAN PROPERTY TAX EXEMPTION

Program Summary FY 09/Tax Year 2008

Municipality	Number of Applicants Approved	Total Assessed Value Exempt	% Value Inc./Dec. Over 2007	Total Tax Amount Exempt	% Tax Inc./Dec. Over 2007	Average Value Per Appl	Average Tax Per Appl
Municipality of Anchorage	10,211	\$1,464,729,337	7.63%	\$21,441,081	8.43%	\$143,446	\$2,100
Bristol Bay Borough	23	\$2,205,969	-6.11%	\$28,678	39.59%	\$95,912	\$1,247
Fairbanks North Star Borough	3,321	\$441,197,029	8.86%	\$6,904,039	0.82%	\$132,851	\$2,079
Haines Borough	179	\$21,017,300	5.02%	\$233,844	-6.29%	\$117,415	\$1,306
City & Borough of Juneau	1,234	\$228,821,500	7.08%	\$1,782,660	5.23%	\$185,431	\$1,445
Kenai Peninsula Borough	2,812	\$362,410,000	4.33%	\$3,464,331	-5.01%	\$128,880	\$1,232
Ketchikan Gateway Borough	667	\$85,908,700	6.81%	\$985,311	6.15%	\$128,799	\$1,477
Kodiak Island Borough	370	\$72,930,200	77.29%	\$527,902	144.33%	\$197,109	\$1,427
Matanuska-Susitna Borough	3,921	\$496,219,693	9.09%	\$6,928,214	16.44%	\$126,554	\$1,767
North Slope Borough	91	\$6,540,900	3.69%	\$121,007	3.69%	\$71,878	\$1,330
City & Borough of Sitka	448	\$60,173,640	0.43%	\$361,892	0.33%	\$134,316	\$808
Municipality of Skagway	51	\$7,409,153	0.00%	\$48,112	0.00%	\$145,278	\$943
City & Borough of Yakutat	28	\$2,304,130	11.58%	\$22,966	11.62%	\$82,290	\$820
Cordova	84	\$10,658,072	-2.96%	\$135,460	-5.63%	\$126,882	\$1,613
Craig	38	\$3,623,600	12.42%	\$21,742	12.42%	\$95,358	\$572
Dillingham	55	\$5,739,900	22.14%	\$74,619	22.14%	\$104,362	\$1,357
Nenana	23	\$1,010,217	1.41%	\$12,123	1.41%	\$43,922	\$527
Nome	92	\$9,670,870	0.03%	\$96,709	-9.06%	\$105,118	\$1,051
Pelican	5	\$396,667	-4.46%	\$2,380	2.37%	\$79,333	\$476
Petersburg	164	\$21,908,267	5.46%	\$225,874	-1.33%	\$133,587	\$1,377
Unalaska	8	\$951,120	-10.55%	\$9,987	-20.27%	\$118,890	\$1,248
Valdez	92	\$9,387,108	21.51%	\$190,853	6.34%	\$102,034	\$2,074
Whittier	5	\$295,200	-52.52%	\$1,476	-52.52%	\$59,040	\$295
Wrangell	153	\$18,096,744	-0.47%	\$230,733	-0.47%	\$118,279	\$1,508
Totals	24,075	\$3,333,605,316	8.23%	\$43,851,993	7.29%	\$138,468	\$1,821

TABLE 15 (A)

SENIOR CITIZEN AND DISABLED VETERAN PROPERTY TAX EQUIVALENCY PROGRAM HISTORY

(Renters Rebate Program - AS 29.45.040)

The Renters Rebate program was created in 1976 as a companion program to the property tax exemption program. The program rebates, to eligible applicants, that portion of their yearly rent on their permanent residence that goes towards the payment of real property taxes. Senior Citizen applicants must be 65 years of age prior to January 1 of the year for which they apply, and Disabled Veterans must be rated with a 50% or greater service connected disability. Applicants apply directly to the Department and payments are issued to each eligible applicant. Program costs have exceeded funding levels since 1992, resulting in prorating payments to eligible applicants. FY00, program year 1999, was the first year the legislature did not fund the program at all. The program still exists in the statutes, however, the legislature failed to fund the necessary revenues for FY 2005, tax year 2004, consequently, there were no applications accepted.

Program History 1990- Present

FISCAL YEAR	NO. OF APPLICATIONS APPROVED	TOTAL FUNDING AMOUNT	AVERAGE PAYMENT PER APPLICANT
1990	873	\$645,600	\$740
1991	970	\$745,605	\$769
1992	1,032	\$820,000	\$795
1993	1,207	\$820,000	\$679
1994	1,233	\$448,234	\$364
1995	1,048	\$336,200	\$321
1996	1,092	\$336,200	\$308
1997	1,111	\$300,000	\$270
1998	1,094	\$300,000	\$274
1999	1,111	\$300,000	\$270
2000-2008	-0-	-0-	-0-

TABLE 15 (B)

SENIOR CITIZEN AND DISABLED VETERAN PROPERTY TAX EQUIVALENCY PROGRAM

(Renters Rebate Program)

Six (6) Year Average Annual Program Summary - 1993- 1998) (Representing the last six years the program was funded)

Tax Jurisdiction	Average Annual Number Seniors Filing	Average Annual Number Veterans Filing	Average Annual Total Applicants Filing	Municipal Average Eligible Rebate	Municipal Average Prorated Rebate	Individual Average Eligible Rebate	Individual Average Prorated Rebate
Anchorage, Municipality of	562.8	87.3	650.2	\$728,663	\$184,098	\$1,121	\$283
Bristol Bay Borough	1.0	0.0	1.0	\$683	\$172	\$683	\$172
Cordova	2.0	0.0	2.0	\$1,292	\$241	\$646	\$121
Craig	0.2	0.0	0.2	\$13	\$4	\$0	\$0
Fairbanks North Star Borough	4.4	2.2	6.6	\$5,627	\$1,557	\$853	\$236
Fairbanks	101.5	15.8	117.3	\$134,892	\$35,285	\$1,150	\$301
North Pole	1.3	3.8	5.2	\$6,622	\$1,788	\$1,282	\$346
Haines Borough	8.8	0.0	8.8	\$5,401	\$1,300	\$611	\$147
Juneau, City & Borough	94.0	4.7	98.7	\$86,911	\$22,235	\$881	\$225
Kenai Peninsula Borough	9.2	0.5	9.7	\$5,610	\$1,094	\$580	\$113
Homer	12.8	1.2	14.0	\$10,521	\$2,969	\$752	\$212
Kenai	15.3	0.3	15.7	\$8,447	\$2,314	\$539	\$148
Seward	6.2	0.0	6.2	\$4,003	\$1,029	\$649	\$167
Soldotna	48.7	0.7	49.3	\$29,289	\$7,328	\$594	\$149
Ketchikan Gateway Borough	21.8	1.2	23.0	\$20,421	\$5,685	\$888	\$247
Kodiak Island Borough	32.3	0.7	33.0	\$17,093	\$4,019	\$518	\$122
Matanuska-Susitna Borough	1.0	0.7	1.7	\$1,569	\$393	\$941	\$236
Palmer	10.3	3.5	13.8	\$11,385	\$3,244	\$823	\$234
Wasilla	27.2	7.0	34.2	\$30,274	\$7,555	\$886	\$221
Nenana	1.8	0.0	1.8	\$906	\$223	\$494	\$122
Nome	0.2	0.2	0.3	\$434	\$116	\$1,301	\$348
Pelican	0.8	0.0	0.8	\$116	\$36	\$139	\$43
Petersburg	2.3	0.2	2.5	\$1,158	\$311	\$463	\$124
Sitka, City & Borough	10.2	0.5	10.7	\$3,217	\$837	\$302	\$78
Skagway, Municipallity of	0.8	0.0	0.8	\$204	\$62	\$244	\$75
Wrangell	9.7	0.2	9.8	\$4,732	\$1,241	\$481	\$126
Total - Six Year Average	986.7	130.5	1117.3	\$1,119,485	\$285,132	\$1,002	\$255

This table averages the last six (6) years of data for the renters rebate program. Some municipalities, such as Nome, Skagway and Craig have not always had individuals in the program, consequently their average number of applicants are less than one per year, for the last six years time frame.

TABLE 16

SENIOR CITIZEN SPECIAL ASSESSMENT DEFERMENT PROGRAM

This program was repealed as of January 1, 1987, however, those individuals in the program at that time, will remain until such time as the deferment is repaid to the State.

The law provided for deferred payment of special assessments levied by municipalities to install sewer and/or water systems to homes of eligible applicants. Property owned and occupied by permanent residents of the state, 65 years of age or older, was eligible for the program.

The State reimbursed municipalities for revenue lost in operation of this program. The reimbursement satisfied municipal liens and a lien in favor of the State was recorded. The lien is due and payable when the property is sold or transferred, except to a spouse, widow, widower (60 years of age), or minor heir. Qualification must be verified each year.

Municipality	Total No. Of Liens Outstanding	Total Lien Dollar Amount Outstanding
Anchorage	4	\$28,033
Cordova	1	\$596
Fairbanks North Star Borough	4	\$15,274
City & Borough of Juneau	4	\$2,145
Statewide Totals	13	\$46,048
Total 2008 Liens released and dollar	rs returned to the State of	<u>Alaska</u>

No. of Liens Released	Dollars Returned to the State of Alaska in 2008
3	\$9,444

TABLE 17 (A)

FARM USE LAND ASSESSMENT PROGRAM AS 29.45.060

The farm use land assessment deferment program requires the assessor to assess "land in a farm unit" different from its highest and best (most profitable) use. Land contained in a farm unit is assessed based on farm use value and shall not be assessed as though subdivided or used for non-farm use purposes. If the land is converted to a use incompatible to farming, the owner must pay the deferred tax (along with 8% interest) for the preceding seven (7) years. The State did reimburse revenues lost to municipalities due to the implementation of this program, however, the program has not been funded by the legislature since 1986.

Ten Year Summary of Program Performance

Tax Year	Number of Applicants	Number of Acres	Full & True Value	Total Farm Value	Total Deferred Value	Average Farm Value Per Acre	Total Deferred Taxes
1999	105	17,386	\$43,260,265	\$24,407,786	\$18,852,479	\$1,404	\$393,206
2000	115	17,382	\$44,517,955	\$22,954,235	\$21,563,720	\$1,321	\$351,240
2001	112	17,555	\$45,567,108	\$23,870,511	\$21,696,597	\$1,360	\$389,018
2002	114	22,679	\$52,320,908	\$26,379,711	\$25,941,197	\$1,163	\$397,233
2003	122	24,180	\$56,237,182	\$28,283,979	\$27,953,203	\$1,170	\$528,585
2004	125	23,822	\$57,794,664	\$28,554,932	\$29,239,732	\$1,199	\$541,946
2005	***	23,149	\$84,659,181	\$47,216,914	\$37,442,267	\$2,040	\$663,114
2006	***	22,615	\$95,517,233	\$54,534,261	\$40,982,972	\$2,411	\$693,116
2007	***	25,030	\$115,190,518	\$67,695,745	\$47,494,773	\$2,705	\$875,760
2008	***	24,697	\$122,339,193	\$72,995,400	\$49,343,793	\$2,956	\$1,002,567

^{**} Prior to 2005, the Matanuska-Susitna Borough reported the number of applicants, beginning in 2005 the Borough reported the number of parcels instead.

Therefore, the total number of applicants is not available for 2005 and forward.

TABLE 17 (B) FARM USE LAND ASSESSMENT PROGRAM

AS 29.45.060

2008 FARM USE ASSESSMENT PROGRAM MUNICIPAL SUMMARY BREAKDOWN

Municipality	Number of Applicants	Number of Acres	Full & True Value	Farm Value	Value Deferred	Deferred Tax	Average Farm Value Per Acre
Fairbanks	58	6.552.00	\$17.630.190	\$9.991.331	\$7.638.859	\$108.892	¢1 505
raii Daliks	36	0,332.00	\$17,030,190	φ9,991,331	\$7,030,039	\$100,092	\$1,525
Juneau	1	25.90	\$1,886,500	\$935,300	\$951,200	\$9,864	\$36,112
Kenai	12	1,745.00	\$5,158,200	\$853,200	\$4,305,000	\$41,863	\$489
Kodiak	3	309.55	\$1,542,600	\$289,769	\$1,252,831	\$13,155	\$936
**Matanuska-Susitna	a 311	16,064.98	\$96,121,703	\$60,925,800	\$35,195,903	\$828,793	\$3,792
Totals **	74	24,697.43	\$122,339,193	\$72,995,400	\$49,343,793	\$1,002,567	\$2,956

The total number of applicants does not include the Mat-Su Borough

^{**} Prior to 2005, the Matanuska-Susitna Borough reported the number of applicants, beginning in 2005 the Mat-Su Borough reported the number of parcels instead.

The number 307 does not represent the number of applicants but the number of parcels

(This page intentionally left blank)



Part 5



General Obligation Bonded Indebtedness

(This page intentionally left blank)

TABLE 18
POPULATION AND G.O. BONDED DEBT TEN YEAR HISTORY

1997 - 2008

Per capita valuation and per capita general obligation bonded debt are reported in Tables 18 and 19. All municipalities are included except second class cities without debt or for which no valuation data is available. Data reported for debt and population are as of July 1, 2007.

Year	Municipal Debt	State of Alaska Debt	Total Statewide Debt	Statewide Population	Per Capita G.O. Debt
1998	\$1,698,380,068	\$10,981,000	\$1,709,361,068	621,400	\$2,751
1999	\$1,831,926,526	\$2,736,000	\$1,834,662,526	622,000	\$2,950
2000	\$1,600,134,486	\$0	\$1,600,134,486	* 622,000	\$2,573
2001	\$1,850,409,407	\$0	\$1,850,409,407	628,800	\$2,943
2002	\$1,980,855,324	\$0	\$1,980,855,324	634,892	\$3,120
2003	\$1,932,585,597	\$461,935,000	\$2,394,520,597	643,786	\$3,719
2004	\$2,106,932,942	\$461,935,000	\$2,568,867,942	648,243	\$3,963
2005	\$2,345,828,555	\$438,370,000	\$2,784,198,555	655,435	\$4,248
2006	\$2,356,822,952	\$414,450,000	\$2,771,272,952	663,661	\$4,176
2007	\$2,400,512,003	\$389,505,000	\$2,790,017,003	670,053	\$4,164
2008	\$2,392,402,172	\$364,100,000	\$2,756,502,172	676,987	\$4,072

^{*} It was discovered that the total state population used in past years was actually the subsequent year population. It was decided that beginning with year 2000 this error would be corrected. The population figure used should reflect, as close as possible, the population existing statewide on January 1 of the tax year. Since populations are certified as of July 1 of each year, the figured used in Alaska Taxable will be the prior year's July 1, certified population.

TABLE 19 POPULATION, VALUATION AND G.O. BONDED DEBT

	2008	'08 Full Value	'08 Per Capita	•	'08 Per Capita
Municipality	Population	Determination	Full Value	G.O. Debt	Debt
Boroughs					
Aleutians East Borough	2,795	\$128,141,100	\$45,847	\$31,505,000	\$11,272
Municipality of Anchorage	283,823	\$34,911,945,900	\$123,006	\$1,216,805,000	\$4,287
Fairbanks North Star Borough	90,963	\$8,851,417,870	\$97,308	\$143,163,000	\$1,574
City of Fairbanks	31,627	\$2,644,090,300	\$83,602	\$8,790,000	\$278
City of North Pole	1,945	\$391,881,900	\$201,482	\$1,417,969	\$729
Haines Borough	2,257	\$342,797,800	\$151,882	\$17,293,379	\$7,662
City & Borough of Juneau	30,305	\$4,414,661,600	\$145,674	\$113,934,000	\$3,760
Kenai Peninsula Borough	52,370	\$7,545,312,290	\$144,077	\$22,519,000	\$430
City of Seward	2,661	\$346,892,890	\$130,362	\$4,320,000	\$1,623
Ketchikan Gateway Borough	13,160	\$1,543,578,500	\$117,293	\$27,290,959	\$2,074
City of Ketchikan	7,728	\$876,494,900	\$113,418	\$8,030,000	\$1,039
Kodiak Island Borough	13,568	\$1,240,091,000	\$91,398	\$34,860,000	\$2,569
City of Kodiak	5,689	\$641,147,600	\$112,700	\$8,000,000	\$1,406
Lake & Peninsula Borough	1,538	\$70,663,200	\$45,945	\$1,532,038	\$996
Matanuska-Susitna Borough	80,056	\$8,697,868,950	\$108,647	\$170,955,000	\$2,135
City of Palmer	5,504	\$568,207,000	\$103,235	\$2,255,000	\$410
City of Wasilla	7,025	\$1,237,792,300	\$176,198	\$9,615,000	\$1,369
North Slope Borough	6,748	\$12,970,040,362	\$1,922,057	\$425,624,182	\$63,074
City of Kaktovik	286	\$4,664,700	\$16,310	\$730,000	\$2,552
Northwest Arctic Borough	7,396	\$671,592,200	\$90,805	\$64,388,000	\$8,706
City & Borough of Sitka	8,640	\$1,166,392,200	\$134,999	\$29,035,000	\$3,361
Municipality of Skagway	845	\$327,866,300	\$388,007	\$287,000	\$340
Cities					
City of Cordova	2,192	\$212,619,390	\$96,998	\$2,175,000	\$992
City of Craig	1,053	\$99,438,800	\$94,434	\$750,000	\$712
City of Dillingham	2,404	\$169,627,500	\$70,561	\$15,105,000	\$6,283
City of Nome	3,495	\$285,923,800	\$81,809	\$6,136,784	\$1,756
City of Petersburg	3,071	\$329,983,800	\$107,452	\$13,975,001	\$4,551
City of Unalaska	3,677	\$461,636,200	\$125,547	\$4,466,860	\$1,215
City of Valdez	3,599	\$2,111,125,540	\$586,587	\$4,185,000	\$1,163
City of Wrangell	1,947	\$164,465,900	\$84,471	\$3,259,000	\$1,674

STATEWIDE SUMMARY

			Per Capita	Total State	Per Capita
	Population	Full Value	Full Value**	G.O. Debt	G.O. Debt
Municipal Totals (with debt)	615,902	\$86,717,190,202	\$140,797	\$2,392,402,172	\$3,884
State of Alaska G.O. Debt				\$364,100,000	
Statewide Total	676,987	\$90,191,645,982	\$133,225	\$2,756,502,172	\$4,072



Part 6



Property Tax Laws
AS 29.45

(This page intentionally left blank)

Chapter 45. Municipal Taxation.

- 1. Municipal Property Tax (§§ 29.45.010 29.45.250)
- 2. Enforcement of Tax Liens (§§ 29.45.290 29.45.500)
- 3. City Property Tax (§§ 29.45.550 29.45.600)
- 4. Borough Sales and Use Tax (§§ 29.45.650 29.45.680)
- 5. City Sales and Use Taxes (§§ 29.45.700 29.45.710)
- 6. Mobile Telecommunications Sourcing Act (§ 29.45.750)
- 7. General Provisions (§ 29.45.800 29.45.810)

Article 1. Municipal Property Tax.

Section

010.	Property tax
020.	Taxpayer notice
030.	Required exemptions

040. Property tax equivalency payments

046. River habitat protection tax credit 050. Optional exemptions and exclusions

052. Tax deferral for primary residences 055. Levy of flat tax on personal property

060. Farm or agricultural land

062. Land subject to a conservation easement

065. Assessment of private airports open for public use

070. Mobile homes

080. Tax on oil and gas production and pipeline property

090. Tax limitation

100. No limitations on taxes to pay bonds

101. Limitation on taxation of fuel

103. Taxation records

105. Errors in taxation procedures

110. Full and true value

120. Returns

130. Independent investigation

140. Violations; authorization to prescribe penalties by ordinance

150. Reevaluation

160. Assessment roll

170. Assessment notice

180. Corrections

190. Appeal

200. Board of equalization

210. Hearing

220. Supplementary assessment rolls

230. Tax adjustments on property affected by a natural disaster

240. Establishment of levy and determination of rate

250. Rates of penalty and interest

Sec. 29.45.010. Property tax.

- (a) A unified municipality may levy a property tax. A borough may levy
 - (1) an areawide property tax for areawide functions;
 - (2) a nonareawide property tax for functions limited to the area outside cities;
 - (3) a property tax in a service area for functions limited to the service area.
- (b) A home rule or first class city may levy a property tax subject to AS 29.45.550 29.45.560. A second class city may levy a property tax subject to AS 29.45.590.
- (c) If a tax is levied on real property or on personal property, the tax must be assessed, levied, and collected as provided in this chapter. (§ 12 ch 74 SLA 1985)

Sec. 29.45.020. Taxpayer notice.

(a) If a municipality levies and collects property taxes, the governing body shall provide the following notice:

"NOTICE TO TAXPAYER

For the current fiscal year the (city)(borough) has been allocated the following amount of state aid for school and municipal purposes under the applicable financial assistance Acts:

PUBLIC SCHOOL FUNDING PROGRAM (AS 14.17)	\$
STATE AID FOR RETIREMENT OF SCHOOL	
CONSTRUCTION DEBT (AS 14.11.100)	\$
COMMUNITY REVENUE SHARING PROGRAM	
(AS 29.60.850 - 29.60.879)	\$
TOTAL AID	\$

The millage equivalent of this state aid, based on the dollar value of a mill in the municipality during the current assessment year and for the preceding assessment year, is:

Notice shall be provided

- (1) by furnishing a copy of the notice with tax statements mailed for the fiscal year for which aid is received; or
- (2) by publishing in a newspaper of general circulation in the municipality a copy of the notice once each week for a period of three successive weeks, with publication to occur not later than 45 days after the final adoption of the municipality's budget.
- (b) Compliance with the provisions of this section is a prerequisite to receipt of community revenue sharing under AS 29.60.850 29.60.879. The department shall withhold annual allocations under those sections until municipal officials demonstrate that the requirements of this section have been met. (§ 12 ch 74 SLA 1985; am § 3 ch 75 SLA 1997; am § 33 ch 83 SLA 1998; am § 3 ch 12 SLA 2008)

Effect of amendments. — The 2008 amendment updates language and statute citation, replacing "municipal tax resource equalization" with "community revenue sharing." The 1998 amendment, effective July 1, 1998, in subsection (a) substituted "funding" for "foundation" in two places and made minor stylistic changes. The 1997 amendment, effective July 1, 1997, rewrote this section.

Sec. 29.45.030. Required exemptions.

- (a) The following property is exempt from general taxation:
- (1) municipal property, including property held by a public corporation of a municipality, state property, property of the University of Alaska, or land that is in the trust established by the Alaska Mental Health Enabling Act of 1956, P.L. 84-830, 70 STAT. 709, except that
- (A) a private leasehold, contract, or other interest in the property is taxable to the extent of the interest; however, an interest created by a nonexclusive use agreement between the Alaska Industrial Development and Export Authority and a user of an integrated transportation and port facility

owned by the authority and initially placed in service before January 1, 1999, is taxable only to the extent of, and for the value associated with, those specific improvements used for lodging purposes;

- (B) notwithstanding any other provision of law, property acquired by an agency, corporation, or other entity of the state through foreclosure or deed in lieu of foreclosure and retained as an investment of a state entity is taxable; this subparagraph does not apply to federal land granted to the University of Alaska under AS 14.40.380 or 14.40.390, to other land granted to the university by the state to replace land that had been granted under AS 14.40.380 or 14.40.390, or to land conveyed by the state to the university under AS 14.40.365;
- (C) an ownership interest of a municipality in real property located outside the municipality acquired after December 31, 1990, is taxable by another municipality; however, a borough may not tax an interest in real property located in the borough and owned by a city in that borough;
 - (2) household furniture and personal effects of members of a household;
- (3) property used exclusively for nonprofit religious, charitable, cemetery, hospital, or educational purposes;
- (4) property of a nonbusiness organization composed entirely of persons with 90 days or more of active service in the armed forces of the United States whose conditions of service and separation were other than dishonorable, or the property of an auxiliary of that organization;
 - (5) money on deposit;
- (6) the real property of certain residents of the state to the extent and subject to the conditions provided in (e) of this section;
 - (7) real property or an interest in real property that is
 - (A) exempt from taxation under 43 U.S.C. 1620(d), as amended or under 43 U.S.C. 1636(d), as amended; or
- (B) acquired from a municipality in exchange for land that is exempt from taxation under (A) of this paragraph, and is not developed or made subject to a lease;
- (8) property of a political subdivision, agency, corporation, or other entity of the United States to the extent required by federal law; except that a private leasehold, contract, or other interest in the property is taxable to the extent of that interest unless the property is located on a military base or installation and the property interest is created under 10 U.S.C 2871 2885 (Military Housing Privatization Initiative), provided that the leaseholder enters into an agreement to make a payment in lieu of taxes to the political subdivision that has taxing authority;
- (9) natural resources in place including coal, ore bodies, mineral deposits, and other proven and unproven deposits of valuable materials laid down by natural processes, unharvested aquatic plants and animals, and timber.
- (b) In (a) of this section, "property used exclusively for religious purposes" includes the following property owned by a religious organization:
- (1) the residence of an educator in a private religious or parochial school or a bishop, pastor, priest, rabbi, minister, or religious order of a recognized religious organization; for purposes of this paragraph, "minister" means an individual who is
- (A) ordained, commissioned, or licensed as a minister according to standards of the religious organization for its ministers; and
- (B) employed by the religious organization to carry out a ministry of theat religious organization;
- (2) a structure, its furniture, and its fixtures used solely for public worship, charitable purposes, religious administrative offices, religious education, or a nonprofit hospital;

- (3) lots required by local ordinance for parking near a structure defined in (2) of this subsection.
- (c) Property described in (a)(3) or (4) of this section from which income is derived is exempt only if that income is solely from use of the property by nonprofit religious, charitable, hospital, or educational groups. If used by nonprofit educational groups, the property is exempt only if used exclusively for classroom space.
- (d) Laws exempting certain property from execution under the AS 09 (Code of Civil Procedure) do not exempt the property from taxes levied and collected by municipalities.
- (e) The real property owned and occupied as the primary residence and permanent place of abode by a (1) resident 65 years of age or older; (2) disabled veteran; or (3) resident at least 60 years old who is the widow or widower of a person who qualified for an exemption under (1) or (2) of this subsection, is exempt from taxation on the first \$150,000 of the assessed value of the real property. A municipality may, in case of hardship, provide for exemption beyond the first \$150,000 of assessed value in accordance with regulations of the department. Only one exemption may be granted for the same property and, if two or more persons are eligible for an exemption for the same property, the parties shall decide between or among themselves who is to receive the benefit of the exemption. Real property may not be exempted under this subsection if the assessor determines, after notice and hearing to the parties, that the property was conveyed to the applicant primarily for the purpose of obtaining the exemption. The determination of the assessor may be appealed under AS 44.62.560 44.62.570.
- (f) To be eligible for an exemption under (e) of this section for a year, a municipality may by ordinance require that an individual also be eligible for a permanent fund dividend under AS 43.23.005 for that same year or, if the individual does not apply for the permanent fund dividend, that the individual would have been eligible for the permanent fund dividend had the individual applied. An exemption may not be granted under (e) of this section except upon written application for the exemption. Each municipality shall, by ordinance, establish procedures and deadlines for filing the application. The governing body of the municipality for good cause shown may waive the claimant's failure to make timely application for exemption and authorize the assessor to accept the application as if timely filed. If an application is filed within the required time and is approved by the assessor, the assessor shall allow an exemption in accordance with the provisions of (e) of this section. If the application for exemption is approved after taxes have been paid, the amount of tax that the claimant has already paid for the property exempted shall be refunded to the claimant. The assessor shall require proof in the form the assessor considers necessary of the right to and amount of an exemption claimed under (e) of this section, and shall require a disabled veteran claiming an exemption under (e) of this section to provide evidence of the disability rating. The assessor may require proof under this subsection at any time.
- (g) The state shall reimburse a borough or city, as appropriate, for the real property tax revenues lost to it by the operation of (e) of this section. However, reimbursement may be made to a municipality for revenue lost to it only to the extent that the loss exceeds an exemption that was granted by the municipality, or that on proper application by an individual would have been granted under AS 29.45.050(a). If appropriations are not sufficient to fully fund reimbursements under this subsection, the amount available shall be distributed pro rata among eligible municipalities.
- (h) Except as provided in (g) of this section, nothing in (e) (j) of this section affects similar exemptions from property taxes granted by a municipality on September 10, 1972, or prevents a municipality from granting similar exemptions by ordinance as provided in AS 29.45.050.
 - (i) In (e) (i) of this section,
 - (1) "disabled veteran" means a disabled person

- (A) separated from the military service of the United States under a condition that is not dishonorable who is a resident of the state, whose disability was incurred or aggravated in the line of duty in the military service of the United States, and whose disability has been rated as 50 percent or more by the branch of service in which that person served or by the United States Department of Veterans Affairs; or
- (B) who served in the Alaska Territorial Guard, who is a resident of the state, whose disability was incurred or aggravated in the line of duty while serving in the Alaska Territorial Guard, and whose disability has been rated as 50 percent or more;
- (2) "real property" includes but is not limited to mobile homes, whether classified as real or personal property for municipal tax purposes.
- (j) One motor vehicle per household owned by a resident 65 years of age or older on January 1 of the assessment year is exempt either from taxation on its assessed value or from the registration tax under AS 28.10.431. An exemption may be granted under this subsection only upon written application on a form prescribed by the Department of Administration.
- (k) The department shall adopt regulations to implement the provisions of (g) and (j) of this section.
- (l) Two percent of the assessed value of a structure is exempt from taxation if the structure contains a fire protection system approved under AS 18.70.081, in operating condition, and incorporated as a fixture or part of the structure. The exemption granted by this subsection is limited to
- (1) an amount equal to two percent of the value of the structure based on the assessment for 1981, if the fire protection system is a fixture of the structure on January 1, 1981; or
- (2) an amount equal to two percent of the value of the structure based on the assessment as of January 1 of the year immediately following the installation of the fire protection system if the fire protection system becomes a fixture of the structure after January 1, 1981.
- (m) For the purpose of determining property exempt under (a)(7)(A) of this section, the following definitions apply to terms used in 43 U.S.C. 1620(d) unless superseded by applicable federal law, and for the purpose of determining property exempt under (a)(7)(B) of this section, the following definitions apply:
- (1) "developed" means a purposeful modification of the property from its original state that effectuates a condition of gainful and productive present use without further substantial modification; surveying, construction of roads, providing utilities or other similar actions normally considered to be component parts of the development process, but that do not create the condition described in this paragraph, do not constitute a developed state within the meaning of this paragraph; developed property, in order to remove the exemption, must be developed for purposes other than exploration, and be limited to the smallest practicable tract of the property actually used in the developed state;
- (2) "exploration" means the examination and investigation of undeveloped land to determine the existence of subsurface nonrenewable resources;
- (3) "lease" means a grant of primary possession entered into for gainful purposes with a determinable fee remaining in the hands of the grantor; with respect to a lease that conveys rights of exploration and development, this exemption shall continue with respect to that portion of the leased tract that is used solely for the purpose of exploration.
- (n) If property or an interest in property that is determined not to be exempt under (a)(7) of this section reverts to an undeveloped state, or if the lease is terminated, the exemption shall be granted, subject to the provisions of (a)(7) and (m) of this section.

(§ 12 ch 74 SLA 1985; am §§ 1, 2 ch 91 SLA 1985; am § 44 ch 37 SLA 1986; am §§ 2 — 4 ch 70 SLA 1986; am § 3 ch 66 SLA 1991; am § 1 ch 85 SLA 1991; am § 14 ch 93 SLA 1991; am § 1 ch 54 SLA 1992; am § 4 ch 97 SLA 1992; am E.O. 99 § 71 (1997); am § 81 ch 21 SLA 2000; am § 2 ch 117 SLA 2000; am § 8 ch 136 SLA 2000; am § 1 ch 23 SLA 2001; am § 1 ch 42 SLA 2002; am §§ 1, 5 ch 140 SLA 2004; am § 1 ch 44 SLA 2006; am §§ 1, 2 ch 101 SLA 2008)

Effect of amendments. — The 2008 amendments (section (a)(7) and section (m) add new language, are retroactive to January 1, 2008, and take effect immediately. The 2006 amendment to subsection (b)(1) added educator's residence and defined minister, effective August 23, 2006. The 2004 amendments rewrote subsection (a)(8) to address property on military installations and payment in lieu of taxes and provided for an immediate effective date. The 2002 amendment, effective September 5, 2002, added the first sentence in subsection (f); in the third sentence from the end of the subsection removed "a failure to timely file has been waived as provided in this subsection and" and, added "after taxes have been paid" to the sixth sentence. The 2001 amendment, effective January 1, 2002, rewrote subsection (f). The first 2000 amendment, effective April 28, 2000, in (i)(1)(A) substituted "United States Department of Veterans Affairs" for "Veterans' Administration." The second 2000 amendment, retroactivity effective to January 1, 1999, added the last part of the last sentence of (a)(1)(A). Note: This change will be in effect until July 1, 2004, when it will be repealed. The third 2000 amendment, effective July 20, 2000, in paragraph (a)(1) added "property of the University of Alaska," and in paragraph (a)(1)(B) added "or to land conveyed by the state to the university under AS 14.40.365" to the text. The 1997 amendment, effective March 16, 1997, substituted "Department of Administration" for "Department of Public Safety" in the second sentence in subsection (j). The first 1992 amendment, effective January 1, 1993, added paragraph (a)(9) and made a related stylistic change. The second 1992 amendment, effective June 20, 1992, inserted "property, including property held by a public corporation of a municipality," in paragraph (a)(1). The first 1991 amendment, effective January 1, 1992, in paragraph (a)(1), deleted "or federally owned" following "state" in the introductory language, added the subparagraph designations, and the language in subparagraphs (B) and (C); and added paragraph (a)(8). The second 1991 amendment, effective September 30, 1991, in paragraph (i)(1), added the subparagraph designations, added subparagraph (B), and made a related stylistic change.

Editor's notes. — The Superior Court has held that HCS CSSB 7(FIN), which has been designated as ch 136, SLA 2000, and which amended (a) of this section, was not validly enacted. Alaska Legislative Council v. Knowles, 1-JU-00-1237 CI (First Jud. Dist. At Juneau; August 17, 2001). However, it is possible that the decision will be appealed to the Alaska Supreme Court.

Sec. 29.45.040. Property tax equivalency payments.

- (a) A resident of the state who rents a permanent place of abode is eligible for a tax equivalency payment from the state through the department if the resident is:
 - (1) at least 65 years old;
 - (2) a disabled veteran; or
- (3) at least 60 years old and the widow or widower of a person who was eligible for payment under (1) or (2) of this subsection.
- (b) For purposes of determining the amount of a payment to an eligible person, the department shall calculate at the rate of one percent per mill a property tax equivalent percentage for each municipality that levies a property tax. The property tax equivalent percentage applied to the annual rent charged to the applicant equals the property tax equivalency payment payable under this section.
- (c) To obtain a tax equivalency payment the eligible resident must apply to the department for payment for the preceding year by January 15 of each year on forms and in the manner prescribed by the department. The department for good cause shown may waive an applicant's failure to make timely application for a tax equivalency payment and accept the application as if timely filed. Each applicant shall submit with the application rental receipts or, if rental receipts are not available, other evidence satisfactory to the department for determination of the fact of payment of rent and the amount paid. A disabled veteran shall submit with the application evidence of the disability rating.

- (d) If two or more persons occupy a residence as tenants, not all of whom are eligible for a tax equivalency payment under this section, the assessor shall determine equitable partial payments to be made to the eligible tenants. However, a tax equivalency payment to an eligible applicant may not be reduced because the spouse is less than 65 years of age or is not a disabled veteran. If all occupants in a residence are eligible for a tax equivalency payment under this section, the occupants shall decide between and among themselves which shall receive payment.
- (e) If appropriations are not sufficient to fully fund tax equivalency payments under this section, the amount available shall be distributed pro rata among eligible residents.
- (f) In this section "disabled veteran" has the meaning given in AS 29.45.030(i). (§ 12 ch 74 SLA 1985; am §§ 3, 4 ch 91 SLA 1985)

Sec. 29.45.046. River habitat protection tax credit.

- (a) Unless prohibited by municipal charter, a municipality may by ordinance provide for a river habitat protection credit to be applied to offset a portion of the property taxes due on land, or an interest in land taxable under this chapter, upon which an improvement has been constructed that aids in
 - (1) protecting a river from degradation of fish habitat due to public or private use; or
- (2) restoring riparian fish habitat along or in a river that has been damaged by land use practices.
- (b) The amount of a river habitat protection credit shall be based upon a percentage of the verifiable costs of the improvement and may not exceed 50 percent of the total amount of taxes levied upon the land or upon the taxable interest in the land during a single tax year, but the credit may be granted for more than one year. If the credit is granted for more than one year and the land or taxable interest in the land is conveyed, the portion of the credit remaining is extinguished. The ordinance may limit the availability of a credit to some, but not all types of improvements for which a credit may be granted under this section and to some, but not all areas of the municipality. A credit may only be granted for an improvement that has been constructed in compliance with state and federal laws. A credit may not be granted for an improvement
 - (1) required under state or federal law; or
- (2) located more than 150 feet from the mean high tide line or ordinary high water line; in this paragraph, "ordinary high water line" means that line on the shore of the nontidal portion of a river or stream that reflects the highest level of water during an ordinary year and is established by fluctuations of water and indicated by physical characteristics such as a clear, natural line impressed on the bank, shelving, changes in the character of soil, destruction of terrestrial vegetation, the presence of litter and debris, or other appropriate means that consider the characteristics of the surrounding area.
 - (c) [Repealed, § 3 ch 41 SLA 1995.]
- (d) Before an ordinance is adopted under (a) of this section, it must be approved by the commissioner of fish and game. The commissioner of fish and game shall approve a proposed ordinance if the improvements for which a credit is authorized aid in protecting or restoring habitat as required under this section without regard to the percentage of the total protection or restoration that could be achieved by ideal improvement measures. Within 60 days after receipt of a proposed ordinance, the commissioner of fish and game shall notify the municipality in writing as to whether the proposed ordinance is approved or disapproved and, if the proposed ordinance is disapproved, shall state the basis for that determination. (§ 1 ch 40 SLA 1994; am §§ 1-3 ch 41 SLA 1995; am § 1 ch 34 SLA 2000)

Effect of amendments. — The 2000 amendment, effective August 9, 2000, substituted "a river" for "the Kenai River or a tributary of the Kenai River" in (a)(1) and (a)(2). The 1995 amendment, effective August 23, 1995,

deleted "and certified by the Department of Fish and Game under (c) of this section" from the end of the next-tolast sentence in subsection (b); repealed former subsection (c), relating to criteria by the department in determining whether an improvement is effective in accomplishing the purposes listed in (a)(1) or (a)(2); and added subsection (d).

Sec. 29.45.050. Optional exemptions and exclusions.

- (a) A municipality may exclude or exempt or partially exempt residential property from taxation by ordinance ratified by the voters at an election. An exclusion or exemption authorized by this subsection may be applied with respect to taxes levied in a service area to fund the special services. An exclusion or exemption authorized by this subsection may not exceed the assessed value of \$20,000 for any one residence.
 - (b) A municipality may by ordinance
 - (1) classify and exempt from taxation
- (A) the property of an organization not organized for business or profit-making purposes and used exclusively for community purposes if the income derived from rental of that property does not exceed the actual cost to the owner of the use by the renter;
 - (B) historic sites, buildings, and monuments;
- (C) land of a nonprofit organization used for agricultural purposes if rights to subdivide the land are conveyed to the state and the conveyance includes a covenant restricting use of the land to agricultural purposes only; rights conveyed to the state under this subparagraph may be conveyed by the state only in accordance with AS 38.05.069(c);
- (D) all or any portion of private ownership interests in property that, based upon a written agreement with the University of Alaska, is used exclusively for student housing for the University of Alaska; property may be exempted from taxation under this subparagraph for no longer than 30 years unless the exemption is specifically extended by ordinance adopted within the six months before the expiration of that period;
- (2) classify as to type and exempt or partially exempt some or all types of personal property from ad valorem taxes.
 - (c) The provisions of (a) of this section notwithstanding,
- (1) a borough may, by ordinance, adjust its property tax structure in whole or in part to the property tax structure of a city in the borough, including but not limited to, excluding personal property from taxation, establishing exemptions, and extending the redemption period;
- (2) a home rule or first class city has the same power to grant exemptions or exclude property from borough taxes that it has as to city taxes if
 - (A) the exemptions or exclusions have been adopted as to city taxes; and
- (B) the city appropriates to the borough sufficient money to equal revenues lost by the borough because of the exemptions or exclusions, the amount to be determined annually by the assembly;
- (3) a city in a borough may, by ordinance, adjust its property tax structure in whole or in part to the property tax structure of the borough, including but not limited to exempting or partially exempting property from taxation.
- (d) Exemptions or exclusions from property tax that have been granted by a home rule municipality in addition to exemptions authorized or required by law, and that are in effect on September 10, 1972, and not later withdrawn, are not affected by this chapter.
- (e) A municipality may by ordinance classify and exempt or partially exempt from taxation privately owned land, wet land and water areas for which a scenic, conservation, or public recreation use

easement is granted to a governmental body. To be eligible for a tax exemption, or partial exemption, the easement must be in perpetuity. The easement is automatically terminated before an eminent domain taking of fee simple title or less than fee simple title to the property, so that the property owner is compensated at a rate that does not reflect the easement grant. The municipality may provide by ordinance that, if the area subject to the easement is sold, leased, or otherwise disposed of for uses incompatible with the easement or if the easement is conveyed to the owner of the property, the owner must pay to the municipality all or a portion of the amount of the tax exempted, with interest.

- (f) A municipality may by ordinance exempt from taxation all or part of the increase in assessed value of improvements to real property if an increase in assessed value is directly attributable to alteration of the natural features of the land, or new maintenance, repair, or renovation of an existing structure, and if the alteration, maintenance, repair, or renovation, when completed, enhances the exterior appearance or aesthetic quality of the land or structure. An exemption may not be allowed under this subsection for the construction of an improvement to a structure if the principal purpose of the improvement is to increase the amount of space for occupancy or nonresidential use in the structure or for the alteration of land as a consequence of construction activity. An exemption provided in this subsection may continue for up to four years from the date the improvement is completed, or from the date of approval for the exemption by the local assessor, whichever is later.
- (g) A municipality may by ordinance exempt from taxation all or part of the increase in assessed value of improvements to a single-family dwelling if the principal purpose of the improvement is to increase the amount of space for occupancy. An exemption provided in this subsection may continue for up to two years from the date the improvement is completed, or from the date of approval of an application for the exemption by the local assessor, whichever is later.
- (h) A municipality may by ordinance partially or wholly exempt land from a tax for fire protection service and fire protection facilities and may levy the tax only on improvements, including personal property affixed to the improvements.
- (i) A municipality may by ordinance approved by the voters exempt from taxation the assessed value that exceeds \$150,000 of real property owned and occupied as a permanent place of abode by a resident who is
 - (1) 65 years of age or older;
- (2) a disabled veteran, including a person who was disabled in the line of duty while serving in the Alaska Territorial Guard; or
- (3) at least 60 years old and a widow or widower of a person who qualified for an exemption under (1) or (2) of this subsection.
- (j) A municipality may by ordinance approved by the voters exempt real or personal property in a taxing unit used in processing timber after it has been delivered to the processing site from up to 75 percent of the rate of taxes levied on other property in that taxing unit. An ordinance adopted under this subsection may not provide for an exemption that exceeds five years in duration. In this subsection "taxing unit" means a municipality and includes
 - (1) a service area in a unified municipality or borough;
 - (2) the entire area outside cities in a borough; and
 - (3) a differential tax zone in a city.
- (k) A municipality may by ordinance approved by the voters exempt from taxation pollution control facilities that meet requirements of the United States Environmental Protection Agency or the Department of Environmental Conservation. An ordinance adopted under this subsection may not provide for an exemption that exceeds five years in duration.

- (l) A municipality may by ordinance exempt from taxation an interest, other than record ownership, in real property of an individual residing in the property if the property has been developed, improved, or acquired with federal funds for low-income housing and is owned or managed as low-income housing by the Alaska Housing Finance Corporation under AS 18.55.100 18.55.960 or by a regional housing authority formed under AS 18.55.996. However, the corporation may make payments to the municipality or political subdivision for improvements, services, and facilities furnished by it for the benefit of a housing project, and this subsection does not prohibit a municipality from receiving those payments or any payments in lieu of taxes authorized under federal law.
- (m) A municipality may by ordinance partially or totally exempt all or some types of economic development property from taxation for up to five years. The municipality may provide for renewal of the exemption under conditions established in the ordinance. However, under a renewal, a municipality that is a school district may only exempt all or a portion of the amount of taxes that exceeds the amount levied on other property for the school district. A municipality may by ordinance permit deferral of payment of taxes on all or some types of economic development property for up to five years. The municipality may provide for renewal of the deferral under conditions established in the ordinance. A municipality may adopt an ordinance under this subsection only if, before it is adopted, copies of the proposed ordinance made available at a public hearing on it contain written notice that the ordinance, if adopted, may be repealed by the voters through referendum. An ordinance adopted under this subsection must include specific eligibility requirements and require a written application for each exemption or deferral. In this subsection "economic development property" means real or personal property, including developed property conveyed under 43 U.S.C. 1601 et seq. (Alaska Native Claims Settlement Act), that
 - (1) has not previously been taxed as real or personal property by the municipality;
 - (2) is used in a trade or business in a way that
 - (A) creates employment in the municipality;
 - (B) generates sales outside of the municipality of goods or services produced in

the municipality; or

municipality; and

- (C) materially reduces the importation of goods or services from outside the
- (3) has not been used in the same trade or business in another municipality for at least six months before the application for deferral or exemption is filed; this paragraph does not apply if the property was used in the same trade or business in an area that has been annexed to the municipality within six months before the application for deferral or exemption is filed; this paragraph does not apply to inventories.
- (n) A municipality may by ordinance classify as to type inventories intended for export outside the state and partially or totally exempt all or some types of those inventories from taxation. The ordinance may provide for different levels of exemption for different classifications of inventories. An ordinance adopted under this subsection must include specific eligibility requirements and require a written application, which shall be a public document, for each exemption.
- (o) A municipality may by ordinance partially or totally exempt all or some types of deteriorated property from taxation for up to 10 years beginning on or any time after the day substantial rehabilitation, renovation, demolition, removal, or replacement of any structure on the property begins. A municipality may by ordinance permit deferral of payment of taxes on all or some types of deteriorated property for up to five years beginning on or any time after the day substantial rehabilitation, renovation, demolition, removal or replacement of any structure on the property begins. However, if the entire ownership of property for which a deferral has been granted is transferred, all tax payments deferred under this subsection are immediately due and the deferral ends. Otherwise,

deferred tax payments become due as specified by the municipality at the time the deferral is granted. The amount deferred each year is a lien on that property for that year. Only one exemption and only one deferral may be granted to the same property under this subsection, and, if an exemption and a deferral are granted to the same property, both may not be in effect on the same portion of the property during the same time. An ordinance adopted under this subsection must include specific eligibility requirements and require a written application for each exemption or deferral. An application for a deferral must specify when payment of taxes for each year of deferral will become due, together with an explanation of the reasons for each proposed date for consideration by the municipality. In this subsection, "deteriorated property" means real property that is commercial property not used for residential purposes or that is multi-unit residential property with at least eight residential units, and that meets one of the following requirements:

- (1) within the last five years, has been the subject of an order by a government agency requiring environmental remediation of the property or requiring the property to be vacated, condemned, or demolished by reason of noncompliance with laws, ordinances, or regulations;
- (2) has a structure on it not less than 15 years of age that has undergone substantial rehabilitation, renovation, demolition, removal, or replacement, subject to any conditions prescribed in the ordinance; or
- (3) is located in a deteriorating or deteriorated area with boundaries that have been determined by the municipality.
- (p) A municipality may by ordinance partially or totally exempt from taxation a private leasehold, contract, or other interest held by or through an applicant or proposed applicant in any property, assets, project, or development project owned by the Alaska Industrial Development and Export Authority under AS 44.88. Nothing in this subsection prohibits a municipality from entering into an agreement and receiving payments in lieu of taxes authorized under AS 44.88.140(b).
- (q) A municipality may by ordinance partially or totally exempt from taxation land from which timber is harvested that is infested by insects or at risk of being infested by insects due to an infestation in the area in which the land is located. A municipality may provide that an exemption for land under this subsection applies only to increases in assessed value that result from the timber harvest. A municipality may by ordinance partially or totally exempt from taxation improvements to real property, including personal property affixed to the improvements, if the improvements are
- (1) located on land from which timber is harvested that is infested by insects or at risk of being infested by insects due to an infestation in the area in which the land is located; and
- (2) used for or necessary to the harvest of the timber that is infested by insects or in danger of insect infestation.
- (r) A municipality may by ordinance exempt from taxation an amount not to exceed \$10,000 of the assessed value of real property owned and occupied as a permanent place of abode by a resident who provides in the municipality volunteer (1) fire fighting services and is certified as a fire fighter by the Department of Public Safety, or (2) emergency medical services and is certified under AS 18.08.082. If two or more individuals are eligible for an exemption for the same property, not more than two exemptions may be granted.
- (s) A municipality may by ordinance partially or wholly exempt from taxation the real property owned and occupied as a permanent place of abode by a resident who is the widow or widower of a member of the armed forces of the United States injured serving on active duty while eligible for hostile fire or imminent danger pay who dies because of the injury or complications related to the injury or its treatment. The ordinance must include requirements for determining eligibility for the exemption and a procedure for applying for the exemption.

(§ 12 ch 74 SLA 1985; am § 1 ch 103 SLA 1985; am § 5 ch 70 SLA 1986; am § 1 ch 151 SLA 1988; am § 2 ch 73 SLA 1989; am § 1 ch 98 SLA 1989; am § 15 ch 93 SLA 1991; am § 107 ch 4 FSSLA 1992; am § 1 ch 66 SLA 1993; am § 1 ch 7 SLA 1994; am § 1 ch 65 SLA 1994; am § 1 ch 40 SLA 1995; am § 1 ch 70 SLA 1998; am § 1, 2 ch 8 SLA 1999; am § 4 ch 117 SLA 2000; am § 1 ch 64 SLA 2002; am § 1 ch 54 SLA 2002; am § 2, 3, 4, 5 ch 140 SLA 2004; am § 40 ch 56 SLA 2005; am § 2, 4 ch 44 SLA 2006; am § 1 ch 89 SLA 2008)

Effect of amendments. — The 2008 amendment added subsection (s). The 2006 amendment effective August 23, 2006, amended subsection (o) to require payment of deferred taxes upon transfer of 'entire' ownership of a tax deferred property; added "Otherwise, deferred tax payments become due as specified by the municipality at the time the deferral is granted"; added "An application for a deferral must specify when payment of taxes for each year of deferral will become due, together with an explanation of the reasons for each proposed date for consideration by the municipality"; and repealed the delayed repeal clause as amended. The 2005 amendment effective June 25, 2005 amended subsection (m) to modify the ANCSA citation. The 2004 amendments effective June 30, 2004 amended subsection (a) to address exemptions in a service area to fund special services and raised the exemption from \$10,000 to \$20,000; amended subsection (o) to extend the exemption for deteriorated property from 5 years to 10 years, extended the exemption to include demolition or removal, expanded the definition of deteriorated property. The first 2002 amendment, effective January 1, 2003, added subsection (r). The second 2002 amendment, effective June 30, 2002, added the subsection (q) and provided that it is retroactive to January 1, 2001. The 2000 amendment, effective July 1, 2000, added subsection (p). The 1999 amendment, effective July 1, 1999, made substantive changes to subsection (o). The 1998 amendment, effective July 1, 1998, added subsection (o). The 1995 amendment, effective August 23, 1995, rewrote subsection (b). The first 1994 amendment, effective July 5, 1994, added paragraphs (b)(6)-(b)(9) and made a related stylistic change. The second 1994 amendment, effective August 23, 1994, added former subparagraph (b)(2)(D). The 1993 amendment, effective September 22, 1993, in subsection (n), deleted the former second and third sentences. The 1992 amendment, effective July 1, 1992, rewrote subsection (l). The 1991 amendment, effective September 30, 1991, inserted "including a person who was disabled in the line of duty while serving in the Alaska Territorial Guard" in paragraph (i)(2). The first 1989 amendment, effective May 31, 1989, in subsection (e), deleted "However" from the beginning of the third sentence and added the present last sentence. The second 1989 amendment, effective September 10, 1989, added subsections (m) and (n). The 1988 amendment, effective January 1, 1989, added subsection (1).

Delayed repeal of subsection (o). — Under § 2 ch 8 SLA 1999, subsection (o) is repealed January 1, 2002; amended under § 1 ch 101 SLA 2002, subsection (o) is repealed July 1, 2006; amended under § 4 ch 140 SLA 2004, subsection (o) is repealed July 1, 2010; amended under § 4 ch 44 SLA 2006, to repeal § 2 ch 8 SLA 1999 as amended under § 1 ch 101 SLA 2002 and as amended under § 4 ch 140 SLA 2004.

Sec. 29.45.052. Tax deferral for primary residences.

- (a) A municipality may by ordinance provide for the deferral of all taxes on property that is owned, in whole or in part, by an individual
- (1) who occupies and has occupied the property for at least 10 consecutive years as the individual's primary residence;
- (2) whose income is at or below federal poverty guidelines for the state set by the United States Department of Health and Human Services.
- (b) An individual must apply for each year that a deferral is sought and supply proof of eligibility for the deferral for that year in accordance with requirements set out in the ordinance that authorizes the deferral. Taxes for a year that are deferred do not become payable until ownership of the property is transferred from the individual who obtained the deferral. A municipality that provides for a deferral of property taxes under this subsection may not impose interest on the taxes deferred between the time the deferral is granted and the time the taxes become payable. (§ 3 ch 44 SLA 2006)

Sec. 29.45.055. Levy of flat tax on personal property.

- (a) A municipality may by ordinance levy a flat tax on personal property that has been totally exempted from ad valorem taxes under AS 29.45.050(b). A municipality that levies a flat tax may classify the property as to type based on any characteristic and tax each item of property of the same type at a specific amount. A flat tax may be levied on all or on only some types of personal property. The flat tax ordinance must include a procedure under which the taxpayer may appeal the determination of ownership or classification of property subject to the tax. The municipality may establish procedures necessary to collect the tax.
- (b) Except as provided in (a) of this section, adoption of a flat tax does not affect the authority of a municipality to levy other taxes or impose fees on the same or other personal property or on the use, possession, sale, or lease of the same or other personal property. (§ 2 ch 40 SLA 1995)

Sec. 29.45.060. Farm or agricultural land.

- (a) Farm use land included in a farm unit and not dedicated or being used for nonfarm purposes shall be assessed on the basis of full and true value for farm use and may not be assessed as if subdivided or used for some other nonfarm purpose. The assessor shall maintain records valuing the land for both full and true value and farm use value. If the land is sold, leased, or otherwise disposed of for uses incompatible with farm use or converted to a use incompatible with farm use by the owner, the owner is liable to pay an amount equal to the additional tax at the current mill levy together with eight percent interest for the preceding seven years, as though the land had not been assessed for farm use purposes. Payment by the owner shall be made to the state to the extent of its reimbursement for revenue loss under (d) of this section for the preceding seven years. The balance of the payment shall be made to the municipality.
- (b) An owner of farm use land must, to secure the assessment under this section, apply to the assessor before May 15 of each year in which the assessment is desired. The application shall be made upon forms prescribed by the state assessor for the use of the local assessor, and must include information that may reasonably be required to determine the entitlement of the applicant. If the land is leased for farm use purposes, the applicant shall furnish to the assessor a copy of the lease bearing the signatures of both lessee and lessor along with the completed application. The applicant shall furnish the assessor a copy of the lease covering the period for which the exemption is requested. This subsection does not apply to a person with an interest in land that is classified by the state for agricultural use or that is restricted by the state for agricultural purposes.
- (c) In the event of a crop failure by an act of God the previous year, the owner or lessee may submit an affidavit affirming that 10 percent of gross income for the past three years was from farming.
- (d) Subject to legislative appropriations for the purpose, the state shall reimburse a borough or city, as appropriate, for the property tax revenues lost to it by the operation of this section.
- (e) All land that is classified by the state for agricultural use or that is restricted by the state for agricultural purposes shall be assessed on the basis of full and true value based upon that restricted use.
- (f) In this section "farm use" means the use of land for profit for raising and harvesting crops, for the feeding, breeding, and management of livestock, for dairying, or another agricultural use, or any combination of these. To be farm use land, the owner or lessee must be actively engaged in farming the land, and derive at least 10 percent of yearly gross income from the land. This section does not apply to land for which the owner has granted, and has outstanding, a lease or option to buy the surface rights. A property owner wishing to file for farm use classification having no history of farm-related income may submit a declaration of intent at the time of filing the application with the assessor setting out the

intended use of the land and the anticipated percentage of income. An applicant using this procedure shall file with the assessor before February 1 of the following year a notarized statement of the percentage of gross income attributable to the land. Failure to make the filing required in this subsection forfeits the exemption.

(§ 12 ch 74 SLA 1985; am § 1, 2 ch 117 SLA 2002)

Effect of amendments. — The 2002 amendment, effective January 1, 2003, substituted the word "must" for the word "shall" in the second sentence of subsection (b); added the last sentence of subsection (b); renumbered section e to f, and added a new subsection (e).

Sec. 29.45.062. Land subject to a conservation easement.

- (a) Land that is subject to a conservation easement created under AS 34.17 and used consistent with the conservation easement shall be assessed on the basis of full and true value for use subject to the conservation easement and may not be assessed as though it was not subject to the conservation easement. The assessor shall maintain records valuing the land for both full and true value and value subject to the conservation easement. The municipality may, by ordinance, require that if the land is sold, leased, or otherwise disposed of for uses incompatible with the conservation easement or if the conservation easement is conveyed to the owner of the property, the owner shall pay to the municipality an amount equal to the additional tax at the current mill levy together with eight percent interest for the preceding 10 years, as though the land had not been assessed subject to the conservation easement.
- (b) To secure the assessment under this section, an owner of land subject to a conservation easement must apply to the assessor before May 15 of each year in which the assessment is desired. The application shall be made upon forms prescribed by the assessor and shall include information that may reasonably be required to determine the entitlement of the applicant. (§ 3 ch 73 SLA 1989)

Sec. 29.45.065. Assessment of private airports open for public use.

- (a) A municipality may provide by ordinance that airports located on private land and open and available for public use may be assessed at full and true value for airport use and not as if subdivided or used for some other nonairport use. The assessor shall maintain records valuing the land at both full and true value and airport use value. If the land is sold, leased, or otherwise disposed of for uses incompatible with airport use by the public or if the owner converts the land to a use incompatible with airport use by the public, the owner is liable to pay an amount equal to the additional tax at the current mill levy together with eight percent interest from the time of the incompatibility, as if the land had not been assessed for airport use. Payment of the additional tax and interest shall be made to the municipality.
- (b) To secure the assessment under this section, the owner of the airport shall show that the airport is on private land, is open and available for public use, and is of benefit to the public or municipality. The owner shall apply to the assessor before May 15 of each year that the assessment is desired on forms to be prescribed by the municipality for use of the local assessor and shall include information reasonably required to determine the entitlement of the applicant. If the land is leased for airport purposes, the applicant shall furnish the assessor with a copy of the lease bearing the signature of both the lessee and lessor for the period that the exemption is requested.
- (c) In this section, "airport" means an area of land or water that is used for the landing, takeoff, movement, or parking of aircraft, and the appurtenant areas that are used for airport buildings or other airport facilities or right-of-way, together with airport buildings and facilities at the location. (§ 1 ch 16 SLA 1987)

Sec. 29.45.070. Mobile homes.

Mobile homes, trailers, house trailers, trailer coaches and similar property used or intended to be used for residential, office, or commercial purposes and attached to the land or connected to water, gas, electric, or sewage facilities are classified as real property for tax purposes unless expressly classified as personal property by ordinance. This section does not apply to house trailers and mobile homes that are unoccupied and held for sale by persons engaged in the business of selling mobile homes. (§ 12 ch 74 SLA 1985)

Sec. 29.45.080. Tax on oil and gas production and pipeline property.

- (a) A municipality may levy and collect taxes on taxable property taxable under AS 43.56 only by using one of the methods set out in (b) or (c) of this section.
- (b) A municipality may levy and collect a tax on the full and true value of taxable property taxable under AS 43.56 as valued by the Department of Revenue at a rate not to exceed that which produces an amount of revenue from the total municipal property tax equivalent to \$1,500 a year for each person residing in its boundaries.
- (c) A municipality may levy and collect a tax on the full and true value of that portion of taxable property taxable under AS 43.56 as assessed by the Department of Revenue which value, when combined with the value of property otherwise taxable by the municipality, does not exceed the product of 225 percent of the average per capita assessed full and true value of property in the state multiplied by the number of residents of the taxing municipality.
- (d) By February 1 of each assessment year a taxing municipality shall inform the Department of Revenue which method of taxation the municipality will use.
- (e) For purposes of this section, population shall be determined by the commissioner based on the latest statistics of the United States Bureau of the Census or on other reliable population data, and the commissioner shall advise each municipality of its population by January 15 of each year. (§ 12 ch 74 SLA 1985)

Sec. 29.45.090. Tax limitation.

- (a) A municipality may not, during a year, levy an ad valorem tax for any purpose in excess of three percent of the assessed value of property in the municipality. All property on which an ad valorem tax is levied shall be taxed at the same rate during the year.
- (b) A municipality, or combination of municipalities occupying the same geographical area, in whole or in part, may not levy taxes
- (1) that will result in tax revenues from all sources exceeding \$1,500 a year for each person residing within the municipal boundaries; or
- (2) upon value that, when combined with the value of property otherwise taxable by the municipality, exceeds the product of 225 percent of the average per capita assessed full and true value of property in the state multiplied by the number of residents of the taxing municipality.
- (c) The commissioner shall apportion the lawful levy and equitably divide the tax revenues on the basis of need, services performed, and other considerations in the public interest if two or more municipalities occupying the same geographical area, in whole or in part, attempt to levy a tax

- (1) the combined levy of which would result in tax revenues from all sources exceeding \$1,500 a year for each person residing within the municipal boundaries; or
- (2) upon value that, when combined with the value of property otherwise taxable by the municipality, exceeds the product of 225 percent of the average per capita assessed full and true value of property in the state multiplied by the number of residents of the taxing municipality.
- (d) For the purpose of (b) and (c) of this section, population shall be determined by the commissioner based on the latest statistics of the United States Bureau of the Census or on other reliable population data. (§ 12 ch 74 SLA 1985; am § 3 ch 40 SLA 1995)

Effect of amendments. — The 1995 amendment, effective August 23, 1995, inserted references to ad valorem taxes in two places in subsection (a).

Sec. 29.45.100. No limitations on taxes to pay bonds.

The limitations provided for in AS 29.45.080 - 29.45.090 do not apply to taxes levied or pledged to pay or secure the payment of the principal and interest on bonds. Taxes to pay or secure the payment of principal and interest on bonds may be levied without limitation as to rate or amount, regardless of whether the bonds are in default or in danger of default. (§ 12 ch 74 SLA 1985)

Sec. 29.45.101. Limitation on taxation of fuel.

A municipality may not levy or collect a property tax under AS 29.45.010 or 29.45.055 on refined fuel unless the fuel has been physically loaded, unloaded, or stored in the municipality. (§ 3 Chap 117 SLA 2003)

Sec. 29.45.103. Taxation records.

- (a) Municipal records dealing with assessment, valuation, or taxation may be inspected by the State Assessor or a designee.
- (b) If a municipality's assessment and valuation has been done by a private contractor, records concerning the municipality's valuation and assessment shall be made available to the State Assessor or a designee on request.
- (c) Upon request, a record described in (a) or (b) of this section shall promptly be made available to the child support enforcement agency created in AS 25.27.010 or the child support enforcement agency of another state. If the record is prepared or maintained in an electronic data base, it may be supplied by providing the requesting agency with a copy of the electronic records and a statement certifying its contents. The agency receiving information under this subsection may use the information only for child support purposes authorized under law. (§ 12 ch 74 SLA 1985; am § 141 ch 87 SLA 1997; am § 15 ch 54 SLA 2001)

Effect of amendments. – The 1997 amendment, effective July 1, 1997, added subsection (c).

Editor's notes. – The delayed repeal of (c) of this section by § 148(c), ch. 87, SLA 1997, as amended by § 53, ch. 132, SLA 1998, which was to take effect July 1, 2001, was repealed by § 15, ch. 54, SLA 2001.

Sec. 29.45.105. Errors in taxation procedures.

- (a) If a municipality receives a notice from the State Assessor that major errors have been found in its assessment, valuation or taxation procedures, the municipality shall correct its procedures before the beginning of the next fiscal year or file an appeal under (b) of this section.
- (b) A municipality may appeal a notice from the State Assessor that it has made a major error in assessment, valuation or taxation procedures by filing an appeal with the commissioner within 30 days after receipt of notice of error.
- (c) The commissioner, after consulting with the Alaska Association of Assessing Officers, shall render a decision within 60 days after the receipt of a request under (b) of this section. If the commissioner determines that a major error has been made in assessment, valuation or taxation procedures the commissioner shall notify the municipality of changes that must be made and the municipality shall correct its procedures before the beginning of the next fiscal year.
- (d) If errors in its assessment, valuation or taxation procedures have resulted in a loss of revenue to the state, the municipality shall reimburse the state for the amount of revenues lost. (§ 12 ch 74 SLA 1985)

Sec. 29.45.110. Full and true value.

- (a) The assessor shall assess property at its full and true value as of January 1 of the assessment year, except as provided in this section, AS 29.45.060, and 29.45.230. The full and true value is the estimated price that the property would bring in an open market and under the then prevailing market conditions in a sale between a willing seller and a willing buyer both conversant with the property and with prevailing general price levels.
- (b) Assessment of business inventories may be based on the average monthly method of assessment rather than the value existing on January 1. The method used to assess business inventories shall be prescribed by the governing body.
- (c) In the case of cessation of business during the tax year, the municipality may provide for reassessment of business inventories using the average monthly method of assessment for the tax year rather than the value existing on January 1 of the tax year, and for reduction and refund of taxes. In enacting an ordinance authorized by this section, the municipality may prescribe procedures, restrictions, and conditions of assessing or reassessing business inventories and of remitting or refunding taxes.
- (d) The provisions of this subsection apply to determine the full and true value of property that qualifies for a low-income housing credit under 26 U.S.C. 42:
- (1) when the assessor acts to determine the full and true value of property that qualifies for a low-income housing credit under 26 U.S.C. 42, instead of assessing the property under (a) of this section, the assessor shall base assessment of the value of the property on the actual income derived from the property and may not adjust it based on the amount of any federal income tax credit given for the property; for property the full and true value of which is to be determined under this paragraph, to secure an assessment under this subsection, an owner of property that qualifies for the low-income housing credit shall apply to the assessor before May 15 of each year in which the assessment is desired; the property owner shall submit the application on forms prescribed by the assessor and shall include information that may reasonably be required to determine the entitlement of the applicant;
- (2) the governing body of the municipality shall determine by ordinance whether the full and true value of all property within the municipality that first qualifies for a low-income housing credit under 26 U.S.C. 42 on and after the effective date of this subsection shall be exempt from the

requirement of assessment under (1) of this subsection; thereafter, for property that first qualifies for a low-income housing credit under 26 U.S.C. 42 on and after the effective date of this subsection and that, by ordinance, is exempt from the requirement of mandatory assessment under (1) of this subsection, the governing body

- (A) may determine, by parcel, whether the property shall be assessed under (a) of this section or on the basis of actual income derived from the property without adjustment based on the amount of any federal income tax credit given for the property, as authorized by (1) of this subsection; and
- (B) may not, under (A) of this paragraph, change the manner of assessment of the parcel of property if debt relating to the property incurred in conjunction with the property's qualifying for the low-income housing tax credit remains outstanding. (§ 12 ch 74 SLA 1985; am § 1 ch 79 SLA 2000)

Effect of amendments. – The 2000 amendment, effective January 1, 2001, added subsection (d).

Sec. 29.45.120. Returns.

- (a) The municipality may require each person having ownership or control of or an interest in property to submit a return in the form prescribed by the assessor, based on property values of property subject to an ad valorem tax existing on January 1, except as otherwise provided in this chapter.
- (b) The assessor may, by written notice, require a person to provide additional information within 30 days. (§ 12 ch 74 SLA 1985; am § 4 ch 40 SLA 1995)

Effect of amendments. — The 1995 amendment, effective August 23, 1995, inserted "of property subjected to an ad valorem tax" in subsection (a).

Sec. 29.45.130. Independent investigation.

- (a) The assessor is not bound to accept a return as correct. The assessor may make an independent investigation of property returned or of taxable property on which no return has been filed. In either case, the assessor may make the assessor's own valuation of the property subject to an ad valorem tax and this valuation is prima facie evidence of the value of the property.
- (b) For investigation, the assessor or the assessor's agent may enter real property during reasonable hours to examine visible personal property and the exterior of a dwelling or other structure on the real property. The assessor or the assessor's agent may enter and examine the interior of a dwelling or other structure or the personal property in it only (1) if the structure is under construction and not yet occupied; (2) with the permission of a person in actual possession of the structure; or (3) in accordance with a court order to compel the entry and inspection. The assessor or the assessor's agent may examine all property records involved. A person shall, on request, furnish to the assessor or the assessor's agent to enter a dwelling or other structure to examine the structure or personal property in it during reasonable hours. The assessor may seek a court order to compel entry and production of records needed for assessment purposes.
- (c) An assessor may examine a person on oath. On request, the person shall submit to examination at a reasonable time and place selected by the assessor. (§ 12 ch 74 SLA 1985; am § 5 ch 40 SLA 1995; am § 1 ch 4 SLA 1999)

Effect of amendments. — The 1999 amendment, effective March 27, 1999, made substantive changes to subsection (b). The 1995 amendment, effective August 23, 1995, substituted "property subjected to an ad valorem tax" for "taxable property" in subsection (a).

Sec. 29.45.140. Violations; authorization to prescribe penalties by ordinance.

For knowingly failing to file a tax statement required by ordinance or knowingly making a false affidavit to a statement required by a tax ordinance relative to the amount, location, kind, or value of property subject to taxation with intent to evade the taxation, a municipality may by ordinance prescribe a penalty not to exceed a fine of \$1,000 or imprisonment for 90 days. (§ 12 ch 74 SLA 1985)

Sec. 29.45.150. Reevaluation.

A systematic reevaluation of taxable real and personal property undertaken by the assessor, whether of specific areas in which real property is located or of specific classes of real or personal property to be assessed, shall be made only in accordance with a resolution or other act of the municipality directing a systematic reevaluation of all taxable property in the municipality over the shortest period of time practicable, as fixed in the resolution or act. (§ 12 ch 74 SLA 1985)

Sec. 29.45.160. Assessment roll.

- (a) The assessor shall prepare an annual assessment roll. The roll must contain
 - (1) a description of all property subject to an ad valorem tax;
 - (2) the assessed value of all property subject to an ad valorem tax;
 - (3) the names and addresses of persons with property subject to an ad valorem tax.
- (b) The assessor may list real property by any description that may be made certain. Real property is assessed to the record owner. The district recorder shall at least monthly provide the assessor a copy of each recorded change of ownership showing the name and mailing address of the owner and the name and mailing address of the person recording the change of ownership. Other persons having an interest in the property may be listed on the assessment records with the owner. The person in whose name property is listed as owner is conclusively presumed to be the legal record owner. If the property owner is unknown, the property may be assessed to "unknown owner". An assessment is not invalidated by a mistake, omission, or error in the name of the owner, if the property is correctly described. (§ 12 ch 74 SLA 1985; am § 6 ch 40 SLA 1995)

Effect of amendments. — The 1995 amendment, effective August 23, 1995, in subsection (a), substituted "property subjected to an ad valorem tax" for "taxable property" in paragraphs (1) and (2) and for "property subject to assessment and taxation" in paragraph (3).

Sec. 29.45.170. Assessment notice.

- (a) The assessor shall give each person named in the assessment roll a notice of assessment showing the assessed value of the person's property that is subject to an ad valorem tax. On each notice is printed a brief summary of the dates when taxes are payable, delinquent, and subject to penalty and interest, and the dates when the board of equalization will sit.
- (b) Sufficient assessment notice is given if mailed by first class mail 30 days before the equalization hearings. If the address is not known to the assessor, the notice may be addressed to the

person at the post office nearest the property. Notice is effective on the date of mailing. (§ 12 ch 74 SLA 1985; am § 7 ch 40 SLA 1995)

Effect of amendments. — The 1995 amendment, effective August 23, 1995, in subsection (a), added "that is subject to an ad valorem tax" at the end of the first sentence and made a minor stylistic change.

Sec. 29.45.180. Corrections.

- (a) A person receiving an assessment notice shall advise the assessor of errors or omissions in the assessment of the person's property. The assessor may correct errors or omissions in the roll before the board of equalization hearing.
- (b) If errors found in the preparation of the assessment roll are adjusted, the assessor shall mail a corrected notice allowing 30 days for appeal to the board of equalization. (§ 12 ch 74 SLA 1985)

Sec. 29.45.190. Appeal.

- (a) A person whose name appears on the assessment roll or the agent or assigns of that person may appeal to the board of equalization for relief from an alleged error in valuation not adjusted by the assessor to the taxpayer's satisfaction.
- (b) The appellant shall, within 30 days after the date of mailing of notice of assessment, submit to the assessor a written appeal specifying grounds in the form that the board of equalization may require. Otherwise, the right of appeal ceases unless the board of equalization finds that the taxpayer was unable to comply.
 - (c) The assessor shall notify an appellant by mail of the time and place of hearing.
- (d) The assessor shall prepare for use by the board of equalization a summary of assessment data relating to each assessment that is appealed.
- (e) A city in a borough may appeal an assessment to the borough board of equalization in the same manner as a taxpayer. Within five days after receipt of the appeal, the assessor shall notify the person whose property assessment is being appealed by the city. (§ 12 ch 74 SLA 1985)

Sec. 29.45.200. Board of equalization.

- (a) The governing body sits as a board of equalization for the purpose of hearing an appeal from a determination of the assessor, or it may delegate this authority to one or more boards appointed by it. An appointed board may be composed of not less than three persons, who shall be members of the governing body, municipal residents, or a combination of members of the governing body and residents. The governing body shall by ordinance establish the qualifications for membership.
- (b) The board of equalization is governed in its proceedings by rules adopted by ordinance that are consistent with general rules of administrative procedure. The board may alter an assessment of a lot only pursuant to an appeal filed as to the particular lot.
- (c) Notwithstanding other provisions in this section, a determination of the assessor as to whether property is taxable under law may be appealed directly to the superior court. (§ 12 ch 74 SLA 1985)

Sec. 29.45.210. Hearing.

(a) If an appellant fails to appear, the board of equalization may proceed with the hearing in the absence of the appellant.

- (b) The appellant bears the burden of proof. The only grounds for adjustment of assessment are proof of unequal, excessive, improper, or under valuation based on facts that are stated in a valid written appeal or proven at the appeal hearing. If a valuation is found to be too low, the board of equalization may raise the assessment.
- (c) The board of equalization shall certify its actions to the assessor within seven days. Except as to supplementary assessments, the assessor shall enter the changes and certify the final assessment roll by June 1.
- (d) An appellant or the assessor may appeal a determination of the board of equalization to the superior court as provided by rules of court applicable to appeals from the decisions of administrative agencies. Appeals are heard on the record established at the hearing before the board of equalization. (§ 12 ch 74 SLA 1985)

Sec. 29.45.220. Supplementary assessment rolls.

The assessor shall include property omitted from the assessment roll on a supplementary roll, using the procedures set out in this chapter for the original roll. (§ 12 ch 74 SLA 1985)

Sec. 29.45.230. Tax adjustments on property affected by a natural disaster.

- (a) The municipality may by ordinance provide for assessment or reassessment and reduction of taxes for property destroyed, damaged, or otherwise reduced in value as a result of a disaster.
- (b) An assessment or reassessment under this section may be made by the assessor only upon the receipt of a sworn statement of the taxpayer that losses exceed \$1,000. A reduction of taxes may be made only on losses in excess of \$1,000 for the remainder of the year following the disaster. On reassessment, the municipality shall recompute this tax and refund taxes that have already been paid.
- (c) The municipality shall give notice of assessment or reassessment under this section and shall hold an equalization hearing as provided in this chapter, except that a notice of appeal must be filed with the board of equalization within 10 days after notice of assessment or reassessment is given to the person appealing. Otherwise, the right of appeal ceases unless the board finds that the taxpayer is unable to comply.
- (d) In an ordinance authorized by this section the municipality shall establish criteria for the reduction of taxes on property damaged, destroyed, or otherwise reduced in value as a result of disaster, and may, consistent with this section, prescribe procedures, restrictions, and conditions for assessing or reassessing property and for remitting, refunding, or forgiving taxes. (§ 12 ch 74 SLA 1985; am § 50 ch 14 SLA 1987; am §§ 1, 2, 3 ch 001 SLA 2004)

Effect of amendments. – The 2004 amendments effective May 13, 2004, amended subsection (a) to insert 'by ordinance' and delete the word 'natural'; amended subsection (d) by deleting the words 'enacting' and 'or resolution,' rewrote portions of subsection (d) to require that property tax reduction criteria be established in ordinance; and repealed subsection (e) defining disaster.

Sec. 29.45.240. Establishment of levy and determination of rate.

(a) The power granted to a municipality to assess, levy, and collect a property tax shall be exercised by means of an ordinance. The rate of levy, the date of equalization, and the date when taxes become delinquent shall be fixed by resolution.

(b) A municipality shall annually determine the rate of levy before June 15. By July 1 the tax collector shall mail tax statements setting out the levy, dates when taxes are payable and delinquent, and penalties and interest. (§ 12 ch 74 SLA 1985)

Sec. 29.45.250. Rates of penalty and interest.

- (a) A penalty not to exceed 20 percent of the tax due may be added to all delinquent taxes, and interest not to exceed 15 percent a year shall accrue upon all unpaid taxes, not including penalty, from the due date until paid in full. A municipality may impose a penalty not to exceed 20 percent of the tax due upon the late return of personal property assessment forms. A penalty under this section may be imposed according to a formula that increases the amount of the penalty as the length of time increases during which payment is delinquent or assessment forms are not returned.
- (b) If a taxpayer is given the right to pay the tax in two installments, penalty and interest on an unpaid installment accrues from the date the installment becomes due. (§ 12 ch 74 SLA 1985)



State of Alaska Taxing Jurisdiction Directory



Steve Van Sant State Assessor

Dept. of Commerce, Community & Economic Development

Division of Community & Regional

Affairs

550 W. 7th Ave., Suite 1790 Anchorage, AK 99501-3510 Phone: (907) 269-4605 Fax: (907) 269-4539

F-Mail

steve.vansant@alaska.gov

State Petroleum Property Assessor James Greeley AK Dept. of Revenue 550 W. 7th, Suite 560 Anchorage, AK 99501-3557 Phone: (907) 269-1029 Fax: (907) 269-6644 E-Mail: james.greeley@alaska.gov

Marty McGee, Assessor Property Appraisal Division Municipality of Anchorage P.O. Box 196650 Anchorage, AK 99519-6650

Phone: (907) 343-6897 Fax: (907) 343-6599

E-Mail:mcgeedm@ci.anchorage.ak.us

Pat Carlson, Assessor Fairbanks North Star Borough P.O. Box 71267 Fairbanks, AK 99707 Phone: (907) 459-1426 Fax: (907) 459-1416

E-Mail:

pcarlson@co.fairbanks.ak.us

Robin Potter, Assessor City and Borough of Juneau 155 South Seward Street Juneau, AK 99801 Phone: (907) 586-0330 Fax: (907) 586-5367 E-Mail:Robin Potter@ci.juneau.ak.us

Eagle (907) 547-2282 (Mondays only)

Shane Horan, Assessor Kenai Peninsula Borough 144 North Binkley Street Soldotna, AK 99669 Phone: (907) 714-2230 Ext.2620

Fax: (907) 714-2393

E-Mail: shoran@borough.kenai.ak.us

Dennis Finegan, Assessor Ketchikan Gateway Borough 344 Front Street Ketchikan, AK 99901 Phone: (907) 228-6640 Fax: (907) 247-0277 E-Mail:

dennis.finegan@borough.ketchikan.ak.us

Tom Anderson, Assessor Kodiak Island Borough 710 Mill Bay Rd. Kodiak, AK 99615 Phone: (907) 486-9353 Fax: (907) 486-9395

E-Mail: tanderson@kib.co.kodiak.ak.us

David Dunivan, Assessor Matanuska-Susitna Borough 350 East Dahlia Avenue Palmer, AK 99645-6488 Phone: (907) 745-9640 Fax: (907) 745-9693

E-Mail: David.Dunivan@matsugov.us

Jim Corak, Assessor City and Borough of Sitka 100 Lincoln Street Sitka, AK 99835 Phone: (907) 747-1820 Fax: (907) 747-6138 E-Mail: jimc@cityofsitka.com

Marsha Wright, Lead Tax Auditor North Slope Borough 3000 "C" St., Suite 201 Anchorage, AK 99503 Phone: (907) 561-5144

E-Mail: Marsha.Wright@north-slope.org

John Wurst, Assessor Haines Borough P. O. Box 1209 Haines, AK 99827 Phone: (907) 766-2711 Fax: (907) 766-2716 E-Mail: jwurst@haines.ak.us

CONTRACTASSESSORS

Bristol Bay Borough (907) 246-4224 Cordova (907) 424-6200 City & Borough of Yakuat (907) 784-3323 Dillingham (907) 842-5211 Nenana (907) 832-5501 Nome (907) 443-6663 North Slope Borough (907) 561-5144 Unalaska (907) 581-1251 Valdez (907) 835-4313 Whittier (907) 472-2337 Wrangell (907) 874-2381 Appraisal Company of Alaska Michael Renfro, Owner 3940 Arctic Blvd., Suite 103 Anchorage, AK 99503

Phone: (907) 562-2424 FAX: (907) 563-1368

E-Mail: mrenfro@appraisalalaska.com

Craig (907) 826-3275 Skagway (907) 983-2297 Horan and Company 403 Lincoln Street Sitka, AK 99835 Phone: (907) 747-6666

Fax (907) 747-7417

Pelican (907) 735-2202

E-Mail: charles@horanappraisals.com

Petersburg (907) 772-4519 Canary and Associates Jim Canary P.O. Box 32361 Juneau, AK 99803 Phone: (907) 789-0871 Fax (907) 789-0872 E-Mail: canary@gci.net

